

TABLE OF CONTENTS

| The Year in Review | 2 |
|---|----|
| Enrollment History and Major Academic Events | 4 |
| Center for Continuing Education | 5 |
| Accreditations and Approvals | 6 |
| Degree Majors and Minors | 7 |
| Fall Enrollment at Clayton State University | 9 |
| Spring Enrollment at Clayton State University | |
| Summer Enrollment at Clayton State University | |
| Fall Enrollment by Student Status | |
| Spring Enrollment by Student Status | |
| Summer Enrollment by Student Status | |
| New Student Enrollment by Semester/Term | |
| Enrollment by Ethnic Group | |
| Enrollment by Full Time/Part Time Status | |
| Student Course Loads | |
| Enrollment by Age | |
| Enrollment by Gender and School | |
| Undergraduate Student Credit Hours by Department | |
| Graduate Student Credit Hours by Department | |
| Test Scores and High School GPA's for First-Time Full-Time Freshmen | |
| New Student Enrollment - Fall Semesters | |
| New Student Enrollment - Spring Semesters | |
| New Student Enrollment - Summer Terms | |
| Enrollment by Georgia County | |
| Fall 2008 Enrollment by State | |
| Enrollment by Country of Origin | |
| International Programs | |
| Full-Time Faculty | |
| Graduate Faculty | |
| Full-Time Instructional Faculty by College/School - Fall 2008 | |
| Full-Time Instructional Faculty by Rank - Fall 2008 | |
| Full-Time Instructional Faculty by Tenure Status - Fall 2008 | |
| Full-Time Instructional Faculty by Highest Degree - Fall 2008 | |
| Committee Memberships | |
| Tuition Revenue FY 2004 - 2008 | |
| Grants & Contracts by Type | 52 |
| Retention of First-Time, Full-Time Freshmen | 54 |
| Graduation Rates for First-Time, Full-Time Freshmen | |
| Total Degrees Conferred 2005-2008 | |
| College of Arts and Sciences Degrees | |
| School of Business Degrees | 57 |
| School of Health Sciences Degrees | |
| School of Nursing Degrees | 58 |
| College of Information and Mathematical Sciences Degrees | |
| School of Technology Degrees | |
| College of Professional Studies Degrees | |
| Student Satisfaction at Clayton State University | 61 |

General Information

The Year in Review

July 17, 2008 -- Clayton State's Newest Customer Service Initiatives Ready to Roll Out... One Providing Information (Ask Me!), the Other Looking for Customer Feedback (Tell Us!)

July 30, 2008 -- Clayton State Welcomes New Dean for College of Arts and Sciences, Dr. Nasser Momayezi

July 30, 2008 -- Clayton State Adds Dr. Lila Roberts, Dean of the College of Information and Mathematical Sciences

July 31, 2008 -- Clayton State Ranked in Top 10 "People's Choice" in Georgia Colleges and Universities by "James" magazine

Aug. 12, 2008 -- Forever Changing the University, Clayton State Dedicates, its first residence hall, Laker Hall

Aug. 13, 2008 -- ABA Approves New Paralegal Baccalaureate Degree for Clayton State

Aug. 22, 2008 -- U.S. News & World Report Names Clayton State Student Body "Most Diverse" for the Sixth Time

Aug. 29, 2008 -- Chairman Bell Helps Career Resource Center Open New Facility

Sept. 18, 2008 -- New Student Activities Center Opens

Sept. 30, 2008 -- Happy 39th Anniversary, Clayton State

Oct. 1, 2008 -- Clayton State Dedicates School of Business Building

Oct. 16, 2008 -- USG Board of Regents Approves Computer Science, Masters of Arts in Teaching Degrees

Nov. 7, 2008 - Clayton State Dedicates Open-Air Amphitheater

Nov. 17, 2008 -- Clayton State Tops USG Universities in Study Abroad Enrollment Growth

Dec. 11, 2008 -- Clayton State graduates its first Master's degree student

Dec. 23, 2008 – Clayton State University President, Dr. Thomas Harden Named Chancellor of the University of Wisconsin Green Bay

Feb. 4, 2009 -- Clayton State Honored by Clayton Chamber as Clayton County Business of the Year

Feb. 10, 2009 -- Clayton State Wins 2009 South Metro Development Outlook Visionary Award

Mar. 16, 2009 -- Three in a Row... Clayton State Women's Basketball Advances to Sweet 16 for Third Straight Year

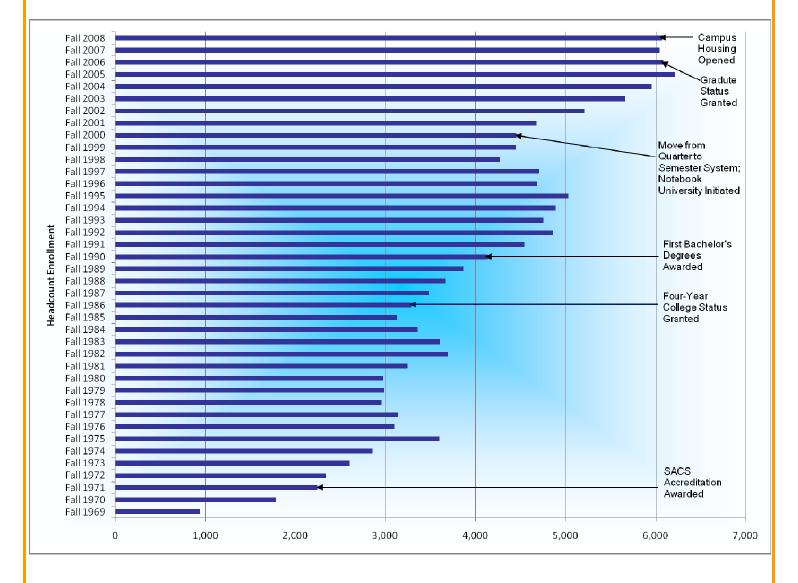
Apr. 2, 2009 -- Clayton State Pairs with Hungarian University for Study Abroad, Student and Faculty Exchanges, Research Collaborations

May 9, 2009 -- School of Business Celebrates Graduation of First MBA Cohort

May 18, 2009 -- Clayton State MSN Earns Full Accreditation from CCNE

May 18, 2009 -- Dr. Thomas Hynes Officially Joins Clayton State as Interim President

Enrollment History and Major Academic Events



Center for Continuing Education

Clayton State University's Center for Continuing Education served a total of 23,200 adults and youth in the Southern Crescent and North Fulton County during FY 2008. 7,000 adults and youth attended classes, workshops and conferences and 16,300 adults received workforce education, training and support services to enable them to enter the workforce or improve their skills to obtain new jobs.

In addition, contract training was provided to employees with the following companies: Owens Brockway- Welding, Department of Aviation- Literacy, Fresh Express- Management, Clayton Co. Public Schools, Dept. of Transportation- Leadership, Coca Cola-Event Planning, and Henry Medical Center-Leadership/Management.

The following non-credit certificates were awarded during the year:

| Main campus: | |
|----------------------------|----|
| Event Planning | 77 |
| Human Resources | 82 |
| Private Investigator | 15 |
| Management Intensives 1 | 29 |
| Management Intensives 2 | 16 |
| Project Management | 17 |
| Certified Nurse Aid | 29 |
| Web Design | 28 |
| Administrative Assistant | 35 |
| A+ Certification-Hardware | 16 |
| A+ Certification-Operating | 14 |
| Light Commercial HVAC | 5 |
| | |

Fulton Center

| Project Management | 17 |
|--------------------------|----|
| Event Planning | 33 |
| Culinary | 17 |
| Private Investigation | 20 |
| Landscape & Horticulture | 12 |
| Interior Design | 5 |
| Screenwriting | 6 |
| | |

The Center for Continuing Education is active in the communities it serves as well as with other educational institutions and professional organizations around the state in addition to partnerships with the following organizations:

Institute for Reading Development- Reading for Youth Paris School of Performing Arts- Gymnastics for Youth JER Online- Online classes for Adults Gatlin Education-Online classes for Adults Advanced Technology Group-IT training for Adults We Teach House-codes/construction training for Adults Fulton County Schools-classes for adults and Youth

Accreditations and Approvals

Regional Accreditation:

 Clayton State University is accredited by the Commission on Colleges of the Southern Association of Colleges and Schools (1866 Southern Lane, Decatur, Georgia 30033-4097: Telephone number 404-679-4501) to award degrees at the associate, baccalaureate, and masters levels.

International Accreditation:

 Clayton State's School of Business is accredited by the Association to advance Collegiate Schools of Business (AACSB).

National Accreditations:

- The Dental Hygiene Program is accredited by the American Dental Association Commission on Dental Accreditation.
- The Health Care Management Program holds the Association of University Programs in Health Administration's full certified undergraduate status.
- The Medical Assisting program is approved by Commission on Accreditation of Allied Health Education Programs (CAAHEP).
- Clayton State University is an accredited institutional member of the National Association of Schools of Music.
- The Paralegal Program is accredited by the American Bar Association.
- The Nursing Program is accredited by the Commission on Collegiate Nursing Education.
- The University's teacher preparation program is accredited by the National Council for Accreditation of Teacher Education.

State or Local Accreditations:

- The Nursing Program is approved by the Georgia Board of Nursing.
- The University's teacher preparation program is approved by the Georgia Professional Standards Commission.
- The School of Technology (certificate and associate) degrees are approved by the Georgia Department of Technical and Adult Education (DTAE).

Financial Aid Programs:

- The University has been approved for the following state and federal programs:
- Veterans Administration Benefits
- Federal Work Study Program
- Federal Nursing Loans
- Federal Student Loans
- Federal Pell Grants
- Federal Supplemental Educational Opportunity Grants (SEOG)
- HOPE Scholarship & Grant Program
- Accel Program
- Georgia Service Cancelable Loans
- Georgia LEAP Grant Program (Leveraging Educational Assistance Partnership)
- GSFC Peer Financial Counseling Program
- GASFAA/GSFC High School Counselor Internship Program
- Georgia Promise & Promise II Teacher Scholarship Loan Programs
- Georgia Governor's Scholarship Program
- Georgia Public Safety Memorial Grant Program
- Georgia Law Enforcement Personnel Dependent Grant Program (LEPD)
- Robert C. Byrd Scholarship Program
- ROTC/Military Science

Degree Majors and Minors

Graduate

Master of Arts in Liberal Studies Master of Arts in Teaching With Majors in: Énglish **Mathematics**

Baccalaureate

Bachelor of Arts With Majors in: Communication and Media Studies English History Integrative Studies Liberal Studies Middle Grades Education Music Theatre Bachelor of Applied Science With Majors in: Administrative Management Technology Management Bachelor of Business Administration With Maiors in: Accounting General Business Management Marketing

Master of Health Administration Master of Science in Nursing

Master of Business Administration

Bachelor of Science in Nursing Bachelor of Information Technology **Bachelor of Paralegal Studies** Bachelor of Music Bachelor of Science With Majors in: Biology Criminal Justice **Dental Hygiene** Health Care Management Health and Fitness Management Information Technology (WebBSIT) Integrative Studies Mathematics **Political Science** Psychology and Human Services Sociology Bachelor of Science in Dental Hygiene

BS Psychology **BS** Integrative Studies

> **Political Science** Psychology Spanish Supply Chain Management Theatre Women's Studies

External Degrees Master of Business Administration **BAS Administrative Management**

Baccalaureate Minors

- African-American Studies Chemistry Communication and Media Studies English Finance French
- **General Business** History Information Technology Marketing **Mathematics** Music Philosophy

Associate

Associate of Arts

Applied Associate and Certificate

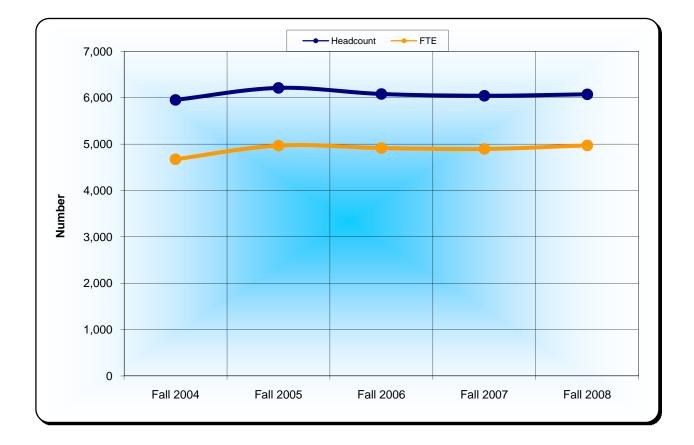
Computer Networking Information Technology Marketing and Merchandising Technology Medical Office Administration Office Administration

Associate of Science

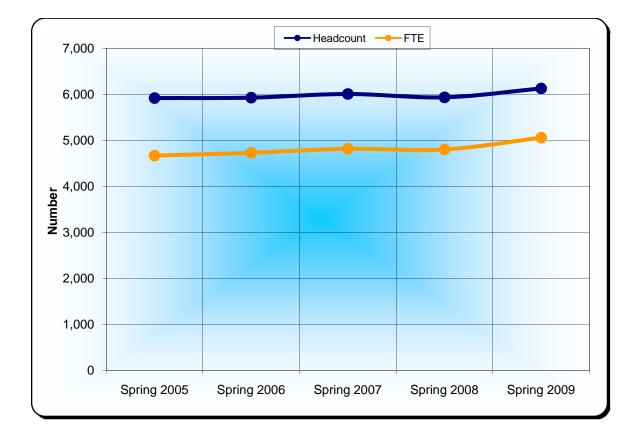
Paralegal Studies

Student Data

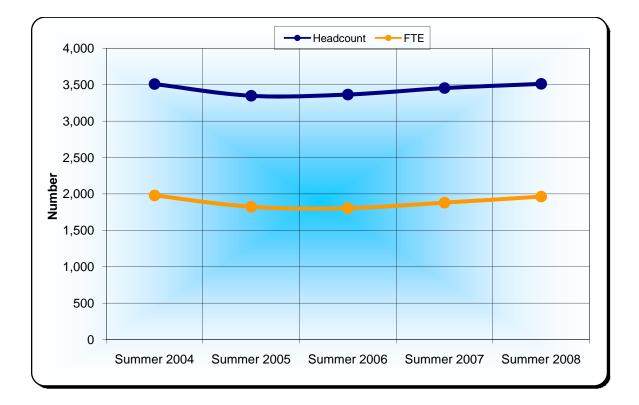
| Fall Enrollment at Clayton State University | | | | | |
|---|-----------|-----------|-----------|-----------|-----------|
| | Fall 2004 | Fall 2005 | Fall 2006 | Fall 2007 | Fall 2008 |
| Headcount | 5,954 | 6,212 | 6,081 | 6,043 | 6,074 |
| FTE | 4,673 | 4,968 | 4,915 | 4,895 | 4,972 |



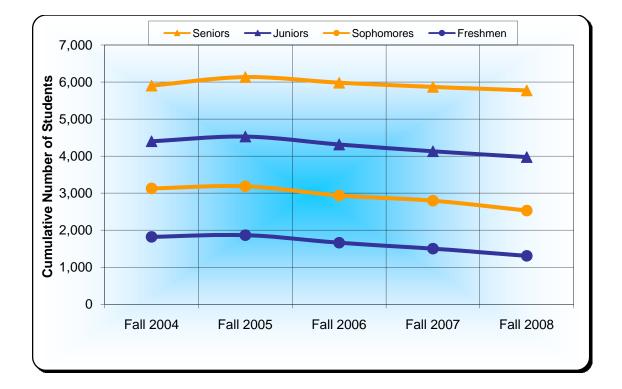
| Spring Enrollment at Clayton State University | | | | | |
|---|-------------|-------------|-------------|-------------|-------------|
| | Spring 2005 | Spring 2006 | Spring 2007 | Spring 2008 | Spring 2009 |
| Headcount | 5,918 | 5,927 | 6,007 | 5,934 | 6,127 |
| FTE | 4,667 | 4,729 | 4,815 | 4,800 | 5,057 |



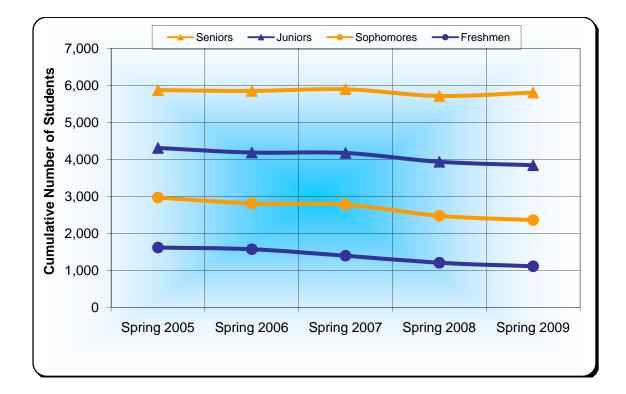
| Summer Enrollment at Clayton State University | | | | | | |
|---|-------------|-------------|-------------|-------------|-------------|--|
| | Summer 2004 | Summer 2005 | Summer 2006 | Summer 2007 | Summer 2008 | |
| Headcount | 3,509 | 3,348 | 3,365 | 3,454 | 3,512 | |
| FTE | 1,979 | 1,823 | 1,804 | 1,880 | 1,963 | |



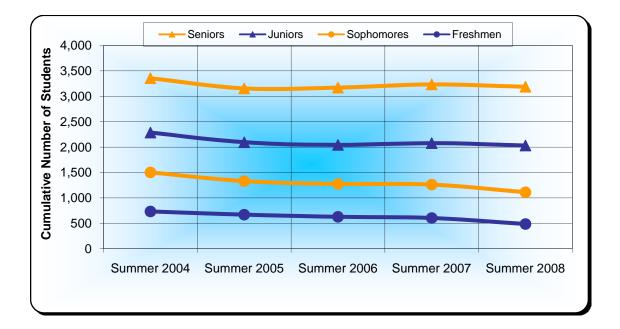
| Fall Enrollment by Student Status | | | | | | |
|--|-------|-------|-------|-------|-------|--|
| Fall 2004 Fall 2005 Fall 2006 Fall 2007 Fall | | | | | | |
| Freshmen | 1,818 | 1,864 | 1,660 | 1,500 | 1,306 | |
| Sophomores | 1,308 | 1,319 | 1,276 | 1,294 | 1,223 | |
| Juniors | 1,274 | 1,345 | 1,377 | 1,336 | 1,444 | |
| Seniors | 1,503 | 1,605 | 1,668 | 1,738 | 1,800 | |
| Graduate | | | 13 | 69 | 153 | |
| Other | 51 | 79 | 87 | 106 | 148 | |
| Total | 5,954 | 6,212 | 6,081 | 6,043 | 6,074 | |



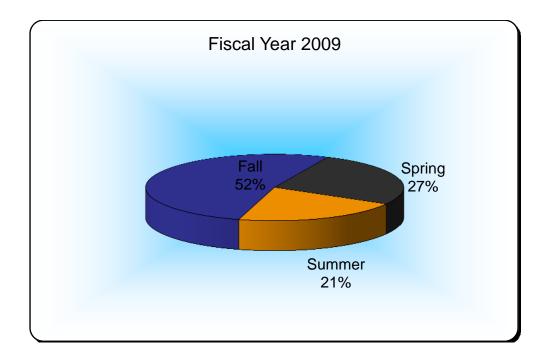
| Spring Enrollment by Student Status | | | | | | | |
|-------------------------------------|-------------|-------------|-------------|-------------|-------------|--|--|
| | Spring 2005 | Spring 2006 | Spring 2007 | Spring 2008 | Spring 2009 | | |
| Freshmen | 1,613 | 1,567 | 1,392 | 1,203 | 1,107 | | |
| Sophomores | 1,353 | 1,240 | 1,381 | 1,268 | 1,248 | | |
| Juniors | 1,339 | 1,374 | 1,396 | 1,460 | 1,483 | | |
| Seniors | 1,562 | 1,664 | 1,721 | 1,778 | 1,964 | | |
| Graduate | | | 12 | 114 | 165 | | |
| Other | 51 | 79 | 105 | 111 | 160 | | |
| Total | 5,918 | 5,924 | 6,007 | 5,934 | 6,127 | | |



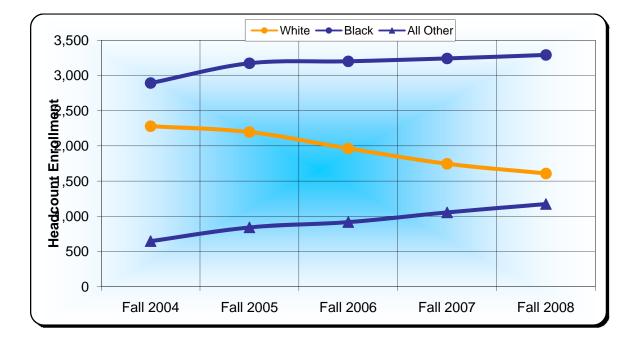
| Summer Enrollment by Student Status | | | | | | | |
|-------------------------------------|--|-------|-------|-------|-------|--|--|
| | Summer Summer Summer Summer Summer 2004 2005 2006 2007 200 | | | | | | |
| Freshmen | 733 | 670 | 627 | 604 | 486 | | |
| Sophomores | 768 | 660 | 647 | 658 | 625 | | |
| Juniors | 784 | 764 | 768 | 815 | 919 | | |
| Seniors | 1,069 | 1,059 | 1,127 | 1,155 | 1,156 | | |
| Graduate | | | | 5 | 90 | | |
| Other | 155 | 195 | 191 | 217 | 236 | | |
| Total | 3,509 | 3,348 | 3,360 | 3,454 | 3,512 | | |



| New Student Enrollment by Semester/Term | | | | | | | |
|---|--|-------|-------|-------|-------|--|--|
| Term | Term FY 2005 FY 2006 FY 2007 FY 2008 FY 2009 | | | | | | |
| Summer | 471 | 519 | 489 | 498 | 548 | | |
| Fall | 1,515 | 1,637 | 1,536 | 1,384 | 1,360 | | |
| Spring | 749 | 668 | 768 | 688 | 689 | | |
| Total | 2,735 | 2,824 | 2,793 | 2,570 | 2,597 | | |

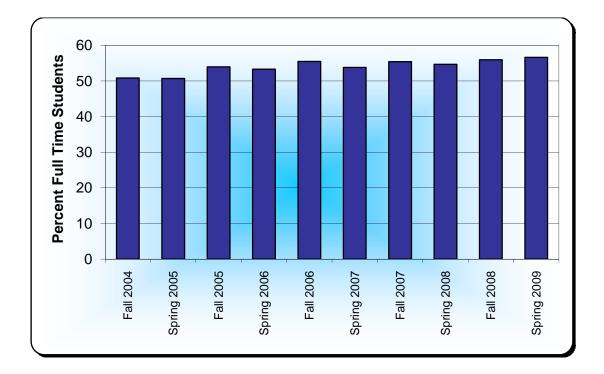


| Enrollment by Ethnic Group | | | | | | | | |
|---|-------|-------|-------|-------|-------|--|--|--|
| Fall 2004 Fall 2005 Fall 2006 Fall 2007 Fall 2007 | | | | | | | | |
| Asian/Pacific Island | 273 | 303 | 343 | 313 | 299 | | | |
| Black | 2,892 | 3,173 | 3,200 | 3,241 | 3,291 | | | |
| Hispanic | 145 | 169 | 161 | 167 | 172 | | | |
| Multiracial | 343 | 356 | 317 | 275 | 247 | | | |
| Native American | 22 | 15 | 14 | 14 | 13 | | | |
| White | 2,279 | 2,196 | 1,963 | 1,746 | 1,608 | | | |
| Unknown | | | 83 | 287 | 444 | | | |
| Total Enrollment | 5,954 | 6,212 | 6,081 | 6,043 | 6,074 | | | |
| % Minority | 61.7 | 64.6 | 66.4 | 66.4 | 66.2 | | | |



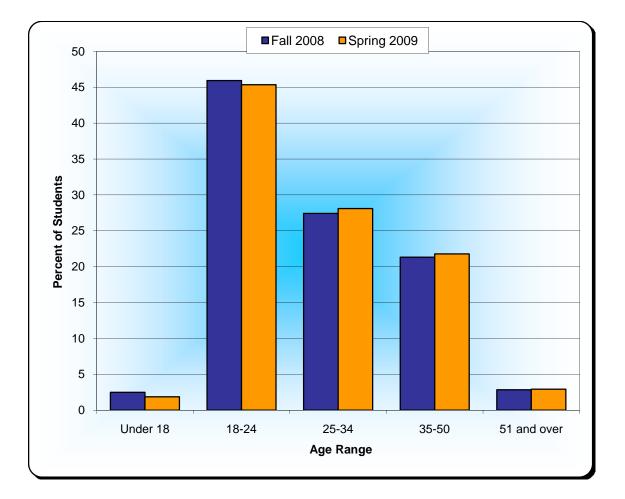
| Enrollment by Full Time/Part Time Status | | | | | | | |
|--|-----------|-----------|-------|-------------|--|--|--|
| Semester | Full Time | Part Time | Total | % Full Time | | | |
| Fall 2004 | 3,026 | 2,928 | 5,954 | 50.8 | | | |
| Spring 2005 | 3,000 | 2,918 | 5,918 | 50.7 | | | |
| Fall 2005 | 3,351 | 2,861 | 6,212 | 53.9 | | | |
| Spring 2006 | 3,159 | 2,768 | 5,927 | 53.3 | | | |
| Fall 2006 | 3,373 | 2,708 | 6,081 | 55.5 | | | |
| Spring 2007 | 3,231 | 2,776 | 6,007 | 53.8 | | | |
| Fall 2007 | 3,348 | 2,695 | 6,043 | 55.4 | | | |
| Spring 2008 | 3,243 | 2,691 | 5,934 | 54.7 | | | |
| Fall 2008 | 3,397 | 2,677 | 6,074 | 55.9 | | | |
| Spring 2009 | 3,468 | 2,659 | 6,127 | 56.6 | | | |

Note: Nine or more hours is considered full-time for graduate students while 12 or more for undergraduate students

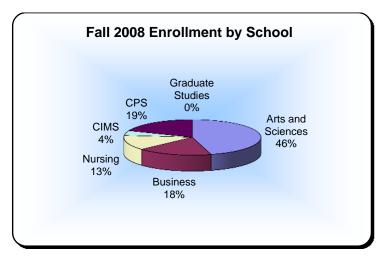


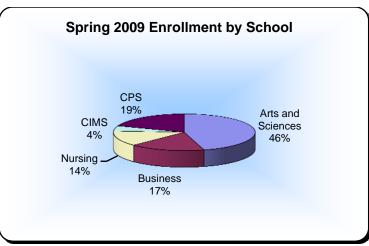
| Student Course Loads | | | | | | | |
|----------------------|--------------------|---------------------|--|--|--|--|--|
| Fall 2008 | | | | | | | |
| Status/Credit Hours | Number of Students | Percent of Students | | | | | |
| Part-Time | | | | | | | |
| 1-5 | 386 | 6.4 | | | | | |
| 6-11 | 2,224 | 36.6 | | | | | |
| Graduate (1-8) | 67 | 1.1 | | | | | |
| Total | 2,677 | 44.1 | | | | | |
| Full-Time | | | | | | | |
| 12-15 | 2,786 | 45.9 | | | | | |
| 16+ | 525 | 8.6 | | | | | |
| Graduate (9+) | 86 | 1.4 | | | | | |
| Total | 3,397 | 55.9 | | | | | |
| | Spring 2009 | | | | | | |
| Part-Time | | | | | | | |
| 1-5 | 336 | 5.5 | | | | | |
| 6-11 | 2,178 | 35.6 | | | | | |
| Graduate (1-8) | 143 | 2.3 | | | | | |
| Total | 2,657 | 43.4 | | | | | |
| Full-Time | | | | | | | |
| 12-15 | 2,826 | 46.1 | | | | | |
| 16+ | 621 | 10.1 | | | | | |
| Graduate (9+) | 22 | 0.4 | | | | | |
| Total | 3,469 | 56.6 | | | | | |

| Enrollment by Age | | | | | | | | |
|-------------------|-----------------------|------------------------|--------------|-----------------------|------------------------|--|--|--|
| | | | | | | | | |
| | Fall 2008 | | Sp | oring 2009 | | | | |
| Age Range | Number of Students | Percent of Students | Age Range | Number of Students | Percent of Students | | | |
| Under 18 | 151 | 2.5 | Under 18 | 114 | 1.9 | | | |
| 18-24 | 2,790 | 45.9 | 18-24 | 2,778 | 45.3 | | | |
| 25-34 | 1,665 | 27.4 | 25-34 | 1,721 | 28.1 | | | |
| 35-50 | 1,295 | 21.3 | 35-50 | 1,334 | 21.8 | | | |
| 51 and over | 173 | 2.8 | 51 and over | 179 | 2.9 | | | |
| Total | 6,074 | 100.0 | Total | 6,126 | 100.0 | | | |
| Average Age | 28 | | Average Age | 28 | | | | |
| Oldest Age | 76 | | Oldest Age | 78 | | | | |
| Youngest Age | 15 | | Youngest Age | 16 | | | | |



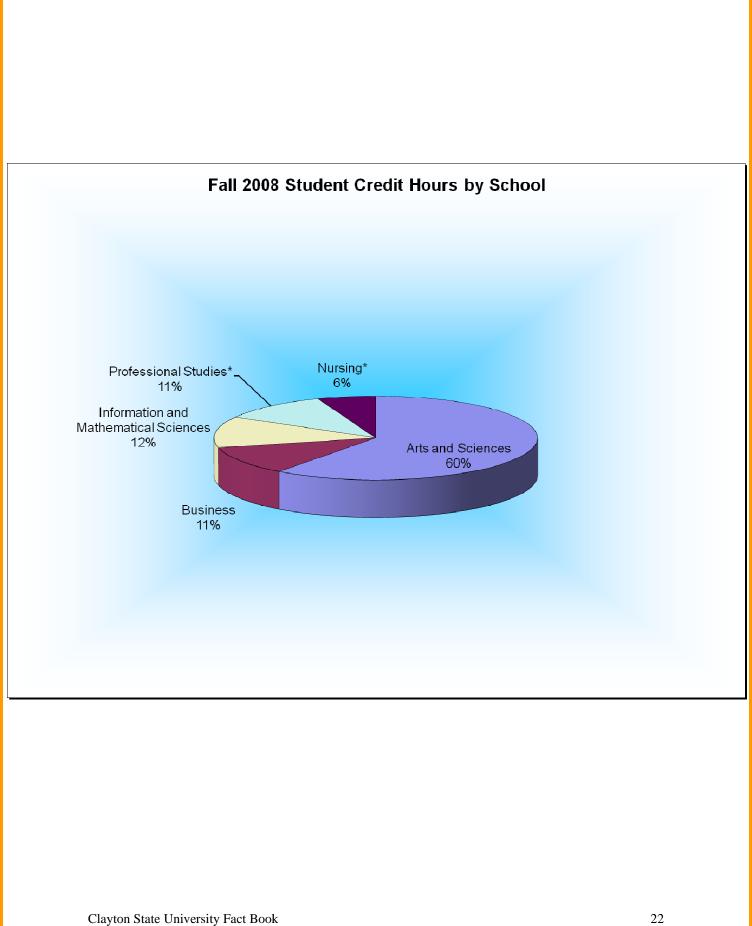
| Enrollment by Gender and School | | | | | | | |
|---------------------------------|-------|--------|-----------|---------------------|-----------------|-------------------|--|
| College/School | Male | Female | Total | Percent of Total | Male Percent | Female Percent | |
| | | F | all 2008 | | | | |
| Arts and Sciences | 839 | 1,931 | 2,770 | 45.6 | 30.3 | 69.7 | |
| Business | 476 | 592 | 1,068 | 17.6 | 44.6 | 55.4 | |
| Nursing | 93 | 729 | 822 | 13.5 | 11.3 | 88.7 | |
| CIMS | 179 | 83 | 262 | 4.3 | 68.3 | 31.7 | |
| CPS | 257 | 894 | 1,151 | 18.9 | 22.3 | 77.7 | |
| Graduate Studies | 0 | 1 | 1 | 0.0 | 0.0 | 100.0 | |
| Total | 1,844 | 4,230 | 6,074 | 100.0 | 30.4 | 69.6 | |
| | | | | | | | |
| | | Sp | ring 2009 | | | | |
| Arts and Sciences | 832 | 1,957 | 2,789 | 45.5 | 29.8 | 70.2 | |
| Business | 462 | 583 | 1,045 | 17.1 | 44.2 | 55.8 | |
| Nursing | 96 | 733 | 829 | 13.5 | 11.6 | 88.4 | |
| CIMS | 194 | 79 | 273 | 4.5 | 71.1 | 28.9 | |
| CPS | 262 | 927 | 1,189 | 19.4 | 22.0 | 78.0 | |
| Graduate Studies | 0 | 1 | 1 | 0.0 | 0.0 | 100.0 | |
| Total | 1,846 | 4,280 | 6,126 | 100.0 | 30.1 | 69.9 | |





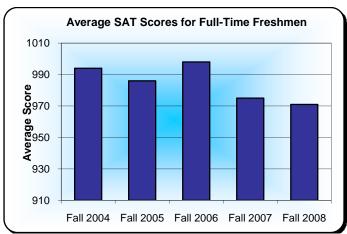
| Under | graduate Student Cre | edit Hou | urs by | Depart | tment | |
|-------------------|--------------------------------------|--------------|--------------|--------------|--------------|--------------|
| | | Fall 2004 | Fall 2005 | Fall 2006 | Fall 2007 | Fall 2008 |
| University Total | | 60,739 | 64,732 | 64,181 | 63,939 | 63,088 |
| | Demontresent | | | | | |
| | Department Communicative Arts and | | | | | |
| | Integrative Studies | 5,467 | 6,730 | 6,681 | 6,822 | 6,749 |
| | Language and Literature | 5,979 | 6,570 | 6,453 | 6,324 | 6,168 |
| Arts and | Music | 1,332 | 1,579 | 1,510 | 1,618 | 1,525 |
| Sciences | Natural Sciences | 7,117 | 7,598 | 7,571 | 7,815 | 7,317 |
| •••••• | Psychology | 4,128 | 4,650 | 4,539 | 4,656 | 4,671 |
| | Social Sciences | 8,097 | 10,029 | 10,021 | 9,918 | 9,888 |
| | Teacher Education | 652 | 864 | 825 | 917 | 1,127 |
| | Undeclared Department | 69 | 7 | 298 | 625 | |
| Total | | 32,841 | 38,027 | 37,898 | 38,695 | 37,445 |
| Business | | | | | | |
| Total | | 6,097 | 6,003 | 6,741 | 6,402 | 6,904 |
| | Department | | | | | |
| | Dental Hygiene* | 689 | 635 | 653 | | |
| Health Sciences | Health Care Management* | 2,831 | 3,433 | 2,301 | | |
| | Nursing* | 1,787 | 2,039 | 3,564 | | |
| | Physical Education | 615 | 351 | 249 | | |
| Total | | 5,922 | 6,458 | 6,767 | | |
| Information and | Department | | | | | |
| Mathematical | Information Technology | 1,923 | 1,578 | 1,299 | 1,344 | 1,365 |
| Sciences | Mathematics | 6,617 | 6,854 | 6,634 | 6,553 | 6,112 |
| Total | | 8,540 | 8,432 | 7,933 | 7,897 | 7,477 |
| | Department | | | | | |
| Technology | Aviation Maintenance | 362 | 200 | 68 | | |
| | Technical Studies | 5,789 | 4,703 | 4,069 | | |
| Total | | 6,151 | 4,903 | 4,137 | | |
| | Department | | | | | |
| Professional | Administrative and Technology | | | | 3,245 | 2,917 |
| Studies* | Management | | | | | |
| | Dental Hygiene | | | | 571 | 668 |
| - | Health Care Management | | | | 2,753 | 3,205 |
| Total | | | | | 6,569 | 6,790 |
| Nursing* | | | | | 0.074 | 0.044 |
| Total Learning | | | | | 3,671 | 3,641 |
| Support | | | | | | |
| Total | | 1,188 | 909 | 705 | 705 | 831 |
| Other | | 1,100 | 303 | 103 | 103 | 031 |
| | | | | | | |

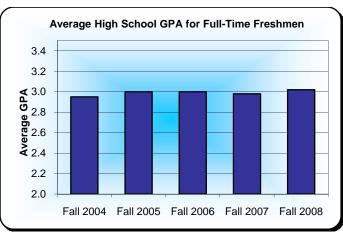
*As of Spring 2007, Dental Hygiene and Health Care Management were moved into the newly created College of Professional Studies leaving Nursing as a school of its own. Technical Studies is now Administrative and Technology Management and is also a part of the College of Professional Studies.



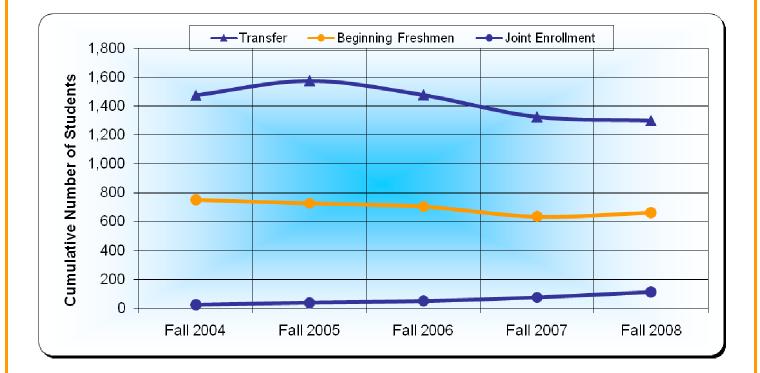
| Graduate Student Credit Hours by Department | | | | | | | |
|---|---|--------------|--------------|--|--|--|--|
| | | Fall 2007 | Fall 2008 | | | | |
| University Total | | 462 | 1,165 | | | | |
| Arts and Sciences | Degree Program Master of Arts in Liberal Studies | 87 | 89 | | | | |
| Total | | 87 | 89 | | | | |
| Business | Degree Program Master of Business | | | | | | |
| Dusiness | Administration | 233 | 739 | | | | |
| Total | | 233 | 739 | | | | |
| Professional | Degree Program | | | | | | |
| Studies | Master of Health Administration | 90 | 213 | | | | |
| Total | | 90 | 213 | | | | |
| Nursing | Degree Program | | | | | | |
| Nursing | Master of Science in Nursing | 52 | 124 | | | | |
| Total | | 52 | 124 | | | | |

| Test Scores and High School GPA's for First-Time Full-Time | | | | | | | | |
|--|-----------|-----------|-----------|-----------|-----------|--|--|--|
| | Freshmen | | | | | | | |
| | Fall 2004 | Fall 2005 | Fall 2006 | Fall 2007 | Fall 2008 | | | |
| ACT Composite | | | | | | | | |
| Number | 152 | 176 | 214 | 186 | 157 | | | |
| Average | 19.4 | 19.4 | 20.0 | 19.7 | 20.1 | | | |
| SAT Total | | | | | | | | |
| Number | 551 | 544 | 504 | 441 | 283 | | | |
| Average | 994 | 986 | 998 | 975 | 971 | | | |
| High School GPA | | | | | | | | |
| 3.50-4.00 | 124 | 104 | 118 | 98 | 46 | | | |
| 3.00-3.49 | 182 | 192 | 214 | 183 | 136 | | | |
| 2.50-2.99 | 180 | 227 | 207 | 174 | 122 | | | |
| 2.00-2.49 | 136 | 80 | 49 | 77 | 32 | | | |
| <2.00 | 6 | 0 | 0 | 1 | 0 | | | |
| Total | 628 | 603 | 508 | 533 | 373 | | | |
| Average | 2.95 | 3.00 | 3.00 | 2.98 | 3.02 | | | |

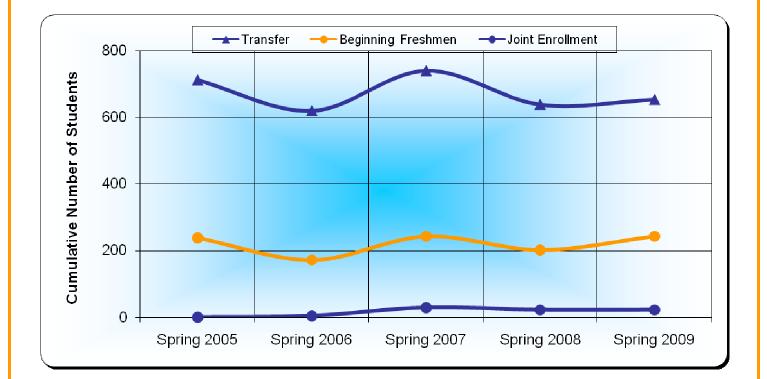




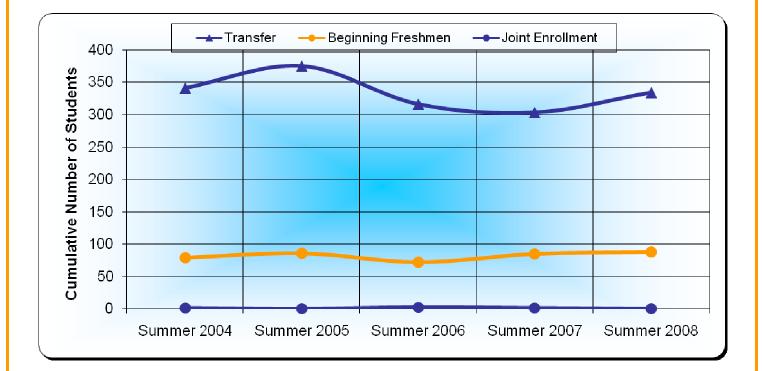
| New Student Enrollment - Fall Semesters | | | | | | |
|---|-------|-------|-------|-------|-------|--|
| Fall 2004 Fall 2005 Fall 2006 Fall 2007 Fall 2008 | | | | | | |
| Joint Enrollment | 21 | 36 | 47 | 73 | 111 | |
| Beginning Freshmen | 731 | 691 | 658 | 561 | 552 | |
| Transfer | 724 | 851 | 774 | 692 | 637 | |
| Graduate | | | | 40 | 51 | |
| Other | 39 | 59 | 57 | 18 | 9 | |
| Total | 1,515 | 1,637 | 1,536 | 1,384 | 1,360 | |



| New Student Enrollment - Spring Semesters | | | | | | | |
|---|----------------|----------------|----------------|----------------|----------------|--|--|
| | Spring 2005 | Spring 2006 | Spring 2007 | Spring 2008 | Spring 2009 | | |
| Joint Enrollment | 1 | 5 | 30 | 23 | 23 | | |
| Beginning Freshmen | 238 | 167 | 213 | 179 | 220 | | |
| Transfer | 473 | 447 | 497 | 436 | 410 | | |
| Graduate | | | | 38 | 25 | | |
| Other | 37 | 49 | 28 | 12 | 11 | | |
| Total | 749 | 668 | 768 | 688 | 689 | | |

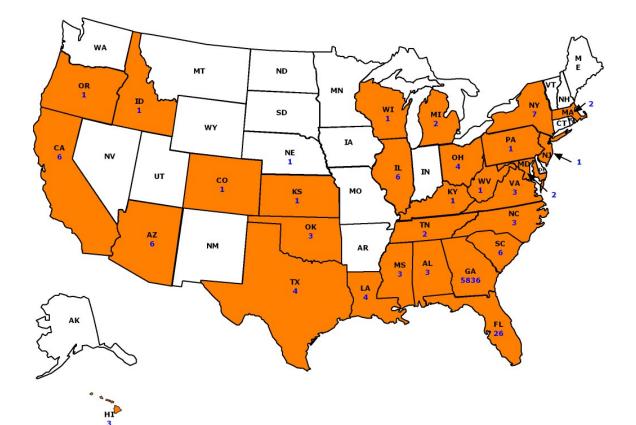


| New Student Enrollment - Summer Terms | | | | | | | |
|---------------------------------------|--|-----|-----|-----|-----|--|--|
| | Summer Summer Summer Summer Summer 2004 2005 2006 2007 200 | | | | | | |
| Joint Enrollment | 1 | 0 | 2 | 1 | 0 | | |
| Beginning Freshmen | 78 | 86 | 70 | 84 | 88 | | |
| Transfer | 262 | 289 | 244 | 218 | 246 | | |
| Graduate | | | | 2 | 4 | | |
| Other | 130 | 144 | 173 | 193 | 210 | | |
| Total | 471 | 519 | 489 | 498 | 548 | | |



| Enrollment by Georgia County | | | | | | | | |
|------------------------------|-----------|-----------|-----------|-----------|-----------|--|--|--|
| County | Fall 2004 | Fall 2005 | Fall 2006 | Fall 2007 | Fall 2008 | | | |
| Clayton | 1,691 | 1,711 | 1,692 | 1,682 | 1,569 | | | |
| Henry | 951 | 1,212 | 1,230 | 1,238 | 1,208 | | | |
| Fulton | 644 | 615 | 686 | 692 | 699 | | | |
| DeKalb | 552 | 618 | 643 | 632 | 701 | | | |
| Fayette | 460 | 437 | 418 | 430 | 484 | | | |
| Rockdale | 138 | 138 | 129 | 130 | 127 | | | |
| Coweta | 128 | 115 | 117 | 125 | 112 | | | |
| Spalding | 107 | 116 | 106 | 95 | 77 | | | |
| Gwinnett | 66 | 106 | 103 | 91 | 133 | | | |
| Newton | 64 | 73 | 94 | 88 | 69 | | | |
| Cobb | 66 | 67 | 72 | 75 | 96 | | | |
| Other | 918 | 239 | 389 | 429 | 561 | | | |
| Total | 5,785 | 5,447 | 5,679 | 5,707 | 5,836 | | | |





| Enrollment by Country of Origin | | | | | | | | | |
|------------------------------------|-----------|-----------|-----------|-----------|-----------|--|--|--|--|
| Country | Fall 2004 | Fall 2005 | Fall 2006 | Fall 2007 | Fall 2008 | | | | |
| Nigeria | 11 | 63 | 18 | 10 | 5 | | | | |
| South Africa | 7 | 8 | 7 | 3 | 5 | | | | |
| United Kingdom | 6 | 18 | 12 | 10 | 8 | | | | |
| Canada | 7 | 16 | 6 | 3 | 3 | | | | |
| Kenya | 4 | 10 | 9 | 3 | 2 | | | | |
| India | 6 | 18 | 11 | 3 | 0 | | | | |
| Pakistan | 4 | 12 | 4 | 4 | 4 | | | | |
| Other | 76 | 79 | 86 | 45 | 48 | | | | |
| Total | 121 | 224 | 153 | 81 | 75 | | | | |
| Total Countries Represented | 50 | 50 | 53 | 34 | 35 | | | | |

International Programs

Clayton State University's many international partnerships make it possible for students to study in places such as China, South Africa, England, Chile, Argentina, Italy, France, India, Thailand, Malaysia/Singapore, Greece, Germany, Czech Republic, Ghana, and Spain. The university has received four Fulbright Hays Grants over the past three years.

| Fulbright Hays Grants | | | | | | |
|-----------------------|----------|----------|----------|--|--|--|
| Country | 2005 | 2006 | 2007 | | | |
| Argentina/Chile | | \$63,000 | | | | |
| Thailand | \$62,000 | | | | | |
| Malaysia/Singapore | | | \$65,000 | | | |
| South Africa | | \$65,975 | | | | |

| Faculty Participation International Programs | | | | |
|--|------|------|------|--|
| Country | 2005 | 2006 | 2007 | |
| Argentina/Chile | 2 | 15 | | |
| Thailand | 15 | | | |
| London/Paris | 1 | 2 | 2 | |
| Italy | 1 | 1 | 1 | |
| Malaysia/Singapore | | | 15 | |
| South Africa | | 15 | | |

| Students Participation International Programs | | | | |
|---|------|------|------|--|
| Country | 2005 | 2006 | 2007 | |
| Ghana | | | 1 | |
| Chile | 13 | 11 | | |
| Paris/London | 5 | 27 | 23 | |
| France | 5 | 11 | 10 | |
| Italy | 3 | 5 | 1 | |
| United Kingdom | 6 | 5 | 25 | |
| South Africa | | | 15 | |
| Other | 16 | 9 | 1 | |
| Total | 48 | 68 | 76 | |

Faculty Data

Full-Time Faculty 2008 - 2009

COLLEGE OF ARTS & SCIENCES

Dean

Nasser Momayezi, PhD, Professor, Tenured

Associate Dean

John G. Campbell, PhD, Professor, Tenured

Communicative Arts and Integrative Studies

Department Head

Thomas V. Barnett, PhD, Professor, Tenured

Professors Ronald L. Jackson, PhD, Tenured David A. Ludley, PhD, Tenured

Associate Professors Randall Clark, PhD, Tenured Steven A. Spence, PhD, Tenured Felicia Stewart, PhD Virginia A. Bonner, PhD, Tenured

Assistant Professors Wendy Burns-Ardolino, PhD

Education

Department Head Larnell D. Flannagan, EdD, Professor, Tenured

Professors Thomas A. Eaves, EdD Associate Provost and Dean, Graduate Studies

Associate Professors Mary Hollowell, PhD

Language and Literature

Department Head Edward Joe Johnson, PhD, Tenured

Professors Henrietta C. Miller, PhD, Tenured Ted S. Walkup, PhD, Tenured

Associate Professors Ruth Caillouet, PhD Gwendolyn Jones, PhD, Tenured Kimberly Macuare-Thompson, PhD Gregory McNamara, PhD, Tenured Kathryn J. Pratt Russell, PhD, Tenured LaJuan E. Simpson, PhD, Tenured Assistant Professors (cont.) Philip DePoy, MLA Alexander Hall, PhD Todd Janke, PhD Mark May, PhD Dean of Retention and Student Success Keisha Tassie, PhD Alan Caomin Xie, MFA

Instructors Shontelle Thrash, MFA

Assistant Professors David W. Messer, EdD Shayla Mitchell, PhD Mari Ann Roberts, ABD

Assistant Professors Brigette Byrd, PhD Susan Copeland, PhD Debra F. Durden, MEd Gregory James Flail, PhD Khedija Gadhoum, PhD Mary Lamb, PhD Dennis Miller, PhD Eugene Ngezem, PhD Susan Rashid Horn, PhD

Instructors Cynthia Morgan, MA

Lecturers John Warwock, PhD

Music

Department Head Douglas B. Wheeler, PhD, Professor, Tenured

Professors Michiko Otaki, DMA, Tenured

<u>Associate Professors</u> Shaun M. Amos, DMA , Tenured Kurt-Alexander N. Zeller, DMA, Tenured

Natural Sciences

Department Head Michelle Furlong, PhD, Associate Professor, Tenured

Professors James R. Braun, PhD, Tenured

Associate Professors Stephen C. Burnett, PhD, Tenured Susan F. Hornbuckle, PhD, Tenured Jacqueline A. Jordan, PhD, Tenured Christopher H. Kodani, PhD, Tenured Tatiana A. Krivosheev, PhD, Tenured Patricia Todebush, PhD, Tenured

Assistant Professors Augustine Agyeman, PhD Jere Ann Boudell, PhD Caroline E. Clower, PhD

Psychology

Department Head Donna W. McCarty, PhD, Professor, Tenured

Professors Catherine G. Deering, PhD, Tenured

Associate Professors Erica J. Gannon, PhD, Tenured Antoinette R. Miller, PhD, Tenured Mario Norman, PhD Assistant Professors Patrick Carney, PhD John Flinn, ABD Gina Harvey, ABD Kristin Lyman, PhD

Assistant Professors (cont.) Joshua Dyer, PhD J. Yvette Gardner-Johnson, PhD Paul Melvin, PhD Barbara Musolf, PhD Francine Norflus, PhD Richard Singiser, PhD Jared Taglialatela, PhD

Senior Lecturers Harold R. Banke, MEd Renee E. McFarlane, MS

Lecturers Chamita Burch, PhD

Assistant Professors Eric M. Bridges, PhD Deborah F. Deckner, PhD Brian Goldman, PhD Samuel J. Maddox, PhD J. Celeste Walley-Jean, PhD

Social Sciences

Department Head R.B. Rosenburg, PhD, Tenured

<u>Professors</u> Kevin P. Demmitt, PhD, Tenured Sandra M. Harrison, PhD, Tenured Joseph S. Trachtenberg, PhD, Tenured

Associate Professors Hugh M. Arnold, PhD, Tenured Kathryn W. Kemp, PhD, Tenured Victoria Pasley, PhD Adam Tate, PhD, Tenured Director, Honors Program Christopher Ward, PhD Karen B. Young, PhD

Assistant Professors Augustine Ayuk, PhD Joseph Corrado, PhD Mark Daddona, PhD David Gilbert, PhD Randall S. Gooden, PhD Wendell A. Johnson, PhD Marko Maunula, PhD Sean Mattie, PhD Hamin Shabazz, PhD Steve Wilson, PhD

Lecturers Frank Brandon, EdS Ronald Craig, PhD Tracey Monroe, ABD

Clayton State University Fact Book

COLLEGE OF INFORMATION AND MATHEMATICAL SCIENCES

Dean Lila Roberts, PhD, Professor, Tenured

Information Technology

Department Head

Jeffrey W. Chastine, PhD, Associate Professor

Associate Professors Larry D. Booth, MS Cheri Long, PhD, Tenured Muhammad Rahman, PhD Lei Zhu, PhD

Mathematics

Department Head Anthony Giovannitti, PhD, Professor, Tenured

Professors Catherine C. Aust, PhD, Tenured Annita W. Hunt, EdD, Tenured Linda E. Nash, PhD, Tenured

Associate Professors Weihu Hong, PhD, Tenured

Assistant Professors Christian Barrientos, PhD Nathan A. Borchelt, PhD Mary H. Hudachek-Buswell, MAM Assistant Professors Byron A. Jeff, PhD Jean Jacques Medastin, MIT Junfeng Qu, PhD

Assistant Professors (cont.) Keith Driscoll, PhD Kimberly Gardner, PhD Elliot Krop, PhD Catherine A. Matos, PhD Christopher Raridan, PhD Kelli L. Nipper, PhD David B. Williams, PhD

Senior Lecturers Jeremy M. Underwood, MST

COLLEGE OF PROFESSIONAL STUDIES

Dean Rodger Bates, PhD, Professor, Tenured

Associate Dean

Benita H. Moore, PhD, Professor Tenured

Administrative & Technology Management

Associate Professors Russell Casey, PhD, Tenured

Assistant Professors Renee I. Ahmann, MBA Joan W. Bass, MBE Virginia Bass, EdS Helen L. Brackett, MEd John S. Burningham, DIT

Dental Hygiene

Department Head Susan I. Duley, RDH, EdD, Associate Professor

<u>Assistant Professors</u> Gail Barnes, RDH, PhD Ximena Zornosa, DMD

Health Care Management

Department Head Peter G. Fitzpatrick, RPh, EdD, Professor, Tenured

Associate Professors Mannie Hall, PhD Scott Stegall, PhD Sanford Weinberg, PhD

<u>Assistant Professors</u> Debra J. Cody, RN, MS Martha Costello, DOC Assistant Professors (cont.) Christie H. Burton, EdD Matthew S. Cornick, JD Sheryne M. King, JD Bryan LaBrecque, MBA Mara A. Mooney, JD Laveda M. Pullens, PhD Zi Wan, PhD

Assistant Professors (cont.) Ronald Fuqua, PhD Deborah M. Gritzmacher, RN, MS Melaine Poudevigne, PhD Manning Sabatier, PhD LaTanya J. Young, MPH

Instructor Joanna Roof, MS

SCHOOL OF BUSINESS

Dean

Jacob M. Chacko, DBA, Professor, Tenured

Associate Dean

Diane Prince, PhD, Associate Professor

Professors

H. Lari Arjomand, PhD, Tenured Michael H. Deis, EdD, Tenured James Keebler, PhD George E. Nakos, DBA, Tenured

Associate Professors Maria Bullen, PhD Scott Butterfield, PhD Seong-Jong Joo, PhD Louis Jourdan, PhD, Tenured Gregory S. Kordecki, MDS, Tenured Chen-Miao Lin, PhD Gary May, PhD, Tenured Canchepura Narayanaswamy, PhD Adel Novin, PhD, Tenured Michael V. Tidwell, PhD

Assistant Professors Nikki M. Finlay, PhD David Furman, PhD Reza Kheirandish, ABD John Mascaritolo, MBA Judith Ogden, JD Louis Orchard, PhD John Parkerson, LLM Howard Charles Ralph, PhD Margaret Thompson, PhD Anita Whiting, PhD

Lecturer Ronald Dulaney, MBA

SCHOOL OF NURSING

Dean Lisa W. Eichelberger, DSN, Professor, Tenured

Associate Dean

Sue Ellen Odom, DSN, Associate Professor, Tenured

Associate Professors Kathleen Cannella, PhD Jennell Piplico Charles, PhD Charlene Romer, PhD Susan J. Sanner, PhD Eunice Warren, PhD Karen E. Weaver, PhD Katherine Willock, PhD

Assistant Professors Katrina R. Barnes, MS Joyce Beeks-Cook, MS Victoria Foster, MSN Sharon Gautier, MSN Betty Glenn Lane, PhD Carol Mackusick, MSN Misi Grace Nteff, MS Lillian Parker, MSN Sharon Jane Shaw, MS Julia Spinolo, DNP Deonna Tanner, MSN Susan Walsh, MN Isadora E. Weir, MN

Instructors Mary Ann Liddy, MSN Marilyn Stroy, MSN Terri Summers, MSN

Clayton State University Fact Book

Graduate Faculty 2007- 2008

School of Graduate Studies

Dean

Thomas A. Eaves, EdD, Professor Associate Provost

College of Arts and Sciences

Wendy Burns-Ardolino, PhD, Assistant Professor Director of Master of Arts in Liberal Studies Program John G. Campbell, Associate Dean, PhD, Professor Catherine G. Deering, PhD, Professor Larnell D. Flannagan, PhD, Professor David A. Ludley, PhD, Professor Donna W. McCarty, PhD, Professor Nasser Momayezi, Dean, PhD, Professor Douglas B. Wheeler, PhD, Professor Virginia A. Bonner, PhD, Associate Professor Ruth Caillouet, PhD, Associate Professor Randall Clark, PhD, Associate Professor Michelle Furlong, PhD, Associate Professor Mary Nix Hollowell, PhD, Associate Professor Edward Joe Johnson, PhD, Associate Professor Gwendolyn Jones-Harold, PhD, Associate Professor Gregory McNamara, PhD, Associate Professor Antoinette R. Miller, PhD, Associate Professor Kathrvn Pratt Russell, PhD, Associate Professor LaJuan E. Simpson, PhD, Associate Professor Steve A. Spence, PhD, Associate Professor Patricia Todebush, PhD, Associate Professor Christopher Ward, PhD, Associate Professor Adam Tate, PhD, Associate Professor Jere Ann Boudell, PhD, Assistant Professor Brigitte Byrd, PhD, Assistant Professor Susan Copeland, PhD, Assistant Professor Deborah Deckner, PhD, Assistant Professor Alexander Hall, PhD, Assistant Professor Brian Goldman, PhD, Assistant Professor Mary Lamb, PhD, Assistant Professor Marko Maunula, PhD, Assistant Professor J. Celeste Walley-Jean, PhD, Assistant Professor

College of Information and Mathematical Sciences

Shakil Akhtar, PhD, Professor Anthony Giovannitti, PhD, Professor Lila Roberts, Dean, PhD, Professor Weihu Hong, PhD, Associate Professor Christian Barrientos, PhD, Assistant Professor Junfeng Qu, PhD, Assistant Professor

College of Professional Studies

Sanford Weinberg, PhD, Professor Director of Master of Health Administration Program Rodger Bates, Dean, PhD, Professor Peter G. Fitzpatrick, EdD, Professor Benita H. Moore, PhD, Professor Scott Stegall, PhD, Professor Susan I. Duley, EdD, Associate Professor Melanie Poudevigne, PhD, Assistant Professor Zi Wan, PhD, Assistant Professor

School of Business

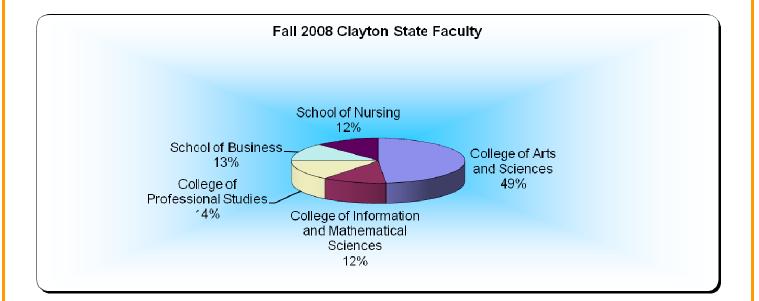
Michael H. Deis, EdD, Associate Professor Director of Master of Business Admin Program H. Lari Ariomand, PhD, Professor Jacob M. Chacko, Dean, DBA, Professor James Keebler, PhD, Professor George E. Nakos, DBA, Professor Maria Bullen, PhD, Associate Professor Scott Butterfield, PHD, Associate Professor Seong-Jong Joo, PhD, Associate Professor Louis F. Jourdan, PhD, Associate Professor Gregory S. Kordecki, MDS, Associate Professor Gary L. May, PhD, Associate Professor Canchepura Narayanaswamy, PhD, Associate Professor Diane Prince, PhD, Associate Professor Michael Tidwell, PhD, Associate Professor Nikki M. Finlay, PhD, Assistant Professor John Parkerson, LLM, Assistant Professor Margaret Thompson, PhD, Assistant Professor Anita Whiting, PhD, Assistant Professor

School of Nursing

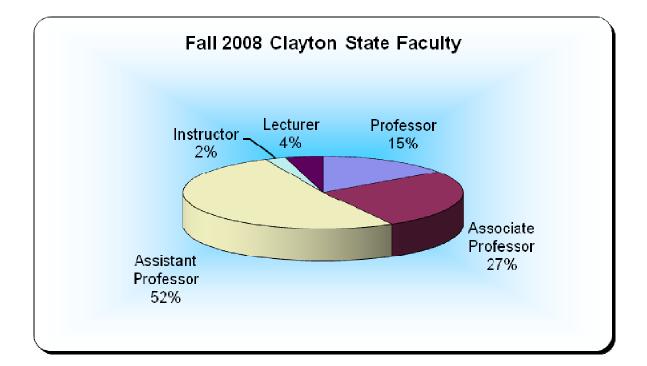
Katherine Willock, PhD, Professor Director of Master of Science in Nursing Program Lisa W. Eichelberger, Dean, DSN, Professor Sharon E. Hoffman, PhD, Professor

Provost and Vice President for Academic Affairs Kathleen Cannella, PhD, Associate Professor Jennell Charles, PhD, Associate Professor Sue Ellen Odom, DSN, Associate Professor Charlene Romer, PhD, Associate Professor Susan J. Sanner, PhD, Associate Professor Betty Glenn Lane, PhD, Assistant Professor

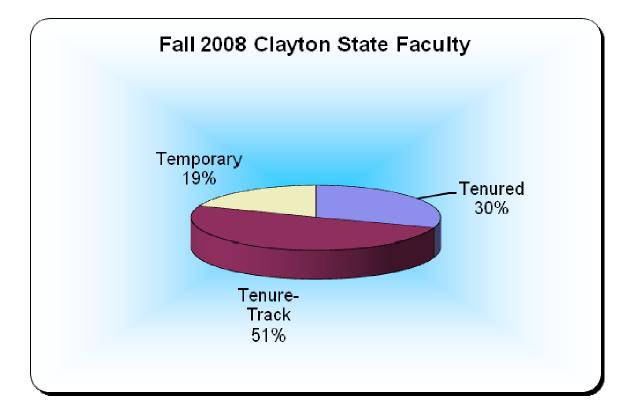
| Full-Time Instructional Faculty by College/School - Fall 2008 | | | | | | | | |
|---|------------------|--------------|-------------|-----------|---------------|--|--|--|
| College/School | Total Faculty | % Tenured | % Female | % Male | % Minority | | | |
| College of Arts and Sciences | 101 | 40.6 | 45.5 | 54.5 | 31.7 | | | |
| College of Information and Mathematical Sciences | 25 | 28.0 | 40.0 | 60.0 | 32.0 | | | |
| College of Professional Studies | 30 | 13.3 | 63.3 | 36.7 | 26.7 | | | |
| School of Business | 27 | 29.6 | 25.9 | 74.1 | 37.0 | | | |
| School of Nursing | 25 | 8.0 | 100.0 | 0.0 | 35.0 | | | |
| Total | 208 | 25.4 | 48.7 | 51.3 | 24.9 | | | |



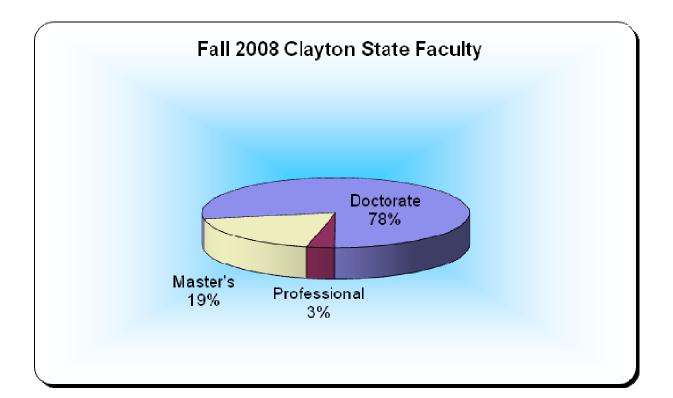
| Full- | Full-Time Instructional Faculty by Rank - Fall 2008 | | | | | | | | | | | |
|---|---|-------|---------------|------|----------------|----------------|-------|-------|------|------|-----|-------|
| College/School | Profe | essor | Asso Profe | | Assi: Profe | stant essor | Instr | uctor | Lect | urer | То | otal |
| | # | % | # | % | # | % | # | % | # | % | # | % |
| College of Arts & Sciences | 15 | 14.9 | 29 | 28.7 | 49 | 48.5 | 1 | 1.0 | 7 | 6.9 | 101 | 48.6 |
| College of Information and Mathematical Sciences | 6 | 24.0 | 5 | 20.0 | 13 | 52.0 | 0 | 0.0 | 1 | 4.0 | 25 | 12.0 |
| College of Professional Studies | 4 | 13.3 | 3 | 10.0 | 22 | 73.3 | 1 | 3.3 | 0 | 0.0 | 30 | 14.4 |
| School of Business | 5 | 18.5 | 11 | 40.7 | 10 | 37.0 | 0 | 0.0 | 1 | 3.7 | 27 | 13.0 |
| School of Nursing | 2 | 8.0 | 7 | 28.0 | 13 | 52.0 | 3 | 12.0 | 0 | 0.0 | 25 | 12.0 |
| Total | 32 | 15.4 | 55 | 26.4 | 107 | 51.4 | 5 | 2.4 | 9 | 4.3 | 208 | 100.0 |



| Full-Time Instructional Faculty by Tenure Status - Fall 2008 | | | | | | | | |
|--|---------|------|--------------|------|-----------|------|-------|-------|
| College/School | Tenured | | Tenure-Track | | Temporary | | Total | |
| | # | % | # | % | # | % | # | % |
| College of Arts and Sciences | 41 | 44.6 | 50 | 54.3 | 10 | 10.9 | 92 | 46.7 |
| College of Information and Mathematical Sciences | 8 | 28.6 | 17 | 60.7 | 2 | 7.1 | 28 | 14.2 |
| College of Professional Studies | 7 | 22.6 | 13 | 41.9 | 5 | 16.1 | 31 | 15.7 |
| School of Business | 2 | 8.3 | 9 | 37.5 | 14 | 58.3 | 24 | 12.2 |
| School of Nursing | 5 | 22.7 | 16 | 72.7 | 9 | 40.9 | 22 | 11.2 |
| Total | 63 | 32.0 | 105 | 53.3 | 40 | 20.3 | 197 | 100.0 |



| Full-Time Instructional Faculty by Highest Degree - Fall 2008 | | | | | | | |
|---|-----------|--------------|----------|-------|--|--|--|
| College/School | Doctorate | Professional | Master's | Total | | | |
| School of Arts and Sciences | 89 | 1 | 11 | 101 | | | |
| College of Information and Mathematical Sciences | 21 | 0 | 4 | 25 | | | |
| College of Professional Studies | 18 | 4 | 8 | 30 | | | |
| School of Business | 22 | 2 | 3 | 27 | | | |
| School of Nursing | 12 | 0 | 13 | 25 | | | |
| Total | 162 | 7 | 39 | 208 | | | |



Committee Memberships 2008 - 2009

Faculty Council

Lari Arjomand, School of Business Gail Barnes, College of Professional Studies Steve Burnett, School of Arts and Sciences Christie Burton, College of Professional Studies Deborah Gritzmacher, College of Professional Studies Alexander Hall, School of Arts and Sciences Thomas Harden, President Byron Jeff, College of Information and Mathematical Sciences Kay Kemp, School of Arts and Sciences Betty Glenn Lane, School of Nursing, Secretary Marko Manula, College of Arts and Sciences Antoinette Miller, School of Arts and Sciences Judith Ogden, School of Business Lillian Parker, School of Nursing Margaret Thompson, School of Business Laveda Pullens, College of Professional Studies Junfeng Qu, College of Information and Mathematical Sciences David Williams, College of Information and Mathematical Sciences

Curriculum and Academic Policy Council

Maria Bullen, School of Business John Burningham, College of Professional Studies Wendy Burns-Ardolino, College of Arts and Sciences Jennell Charles, School of Nursing Nikki Finlay, School of Business Todd Janke, College of Arts and Sciences Tatiana Krivosheev, College of Arts and Sciences Cherie Long, College of Information and Mathematical Sciences Sam Maddox, College of Arts and Sciences John Mascaritolo, School of Business Catherine Matos, College of Information and Mathematical Sciences Kelli Nipper, College of Information and Mathematical Sciences Manning Sabatier, College of Professional Studies Zi Wan, College of Professional Studies Christopher Ward, College of Arts and Sciences Ximena Zornosa, College of Professional Studies

Undergraduate Policy Council

Eric Bridges, College of Arts and Sciences Scott Butterfield, School of Business Susan Copeland, College of Arts and Sciences, Chair Matt Cornick, College of Professional Studies Joshua Dyer, College of Arts and Sciences Ron Fuqua, College of Professional Studies Jacqueline Jordan, College of Arts and Sciences Elliot Krop, College of Information and Mathematical Sciences Greg Kordecki, School of Business Mario Norman, College of Arts and Sciences Laveda Pullens, College of Professional Studies Howard Charles Ralph, School of Business Muhammad Rahman, College of Information and Mathematical Sciences Scott Stegall, College of Professional Studies Susan Walsh, School of Nursing Isadora Weir, School of Nursing Lei Zhu, College of Information and Mathematical Sciences

University Promotions and Tenure

Catherine Deering, School of Nursing (Augmentation) Annita Hunt, College of Professional Studies (Augmentation) David Ludley, College of Arts and Sciences George Nakos, School of Business Linda Nash, College of Information and Mathematical Sciences Joe Trachtenberg, College of Arts and Sciences Ted Walkup, College of Arts and Sciences

Faculty Development

Reza Kherandish, School of Business Cherie Long, College of Information and Mathematical Sciences Susan Rashid Horn, College of Arts and Sciences Susan Walsh, School of Nursing Sanford Weinberg, College of Professional Studies

Honors Program Council

Christopher Arrell, College of Arts and Sciences Katrina Barnes, School of Nursing Martha Costello, College of Professional Studies Deborah Deckner, College of Arts and Sciences Kevin Demmitt, College of Arts and Sciences Junfeng Qu, College of Information and Mathematical Sciences Adam Tate, Director of Honors Program, Chair

Graduate Council

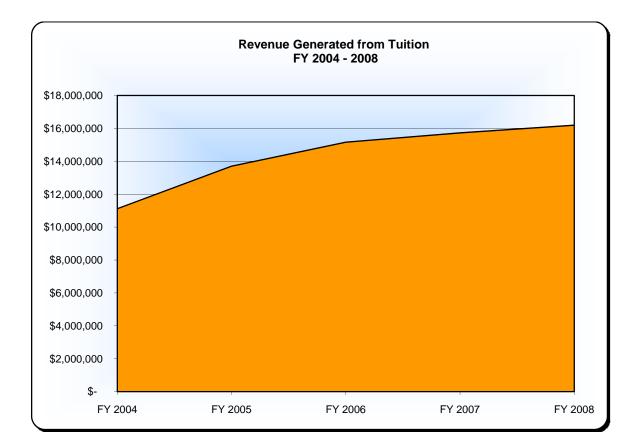
Shakil Akhtar, College of Information and Mathematical Sciences Thomas Barnett, College of Arts and Sciences, Coordinator Jennell Charles, School of Nursing Michael Deis, School of Business, Coordinator Thomas Eaves, Associate Provost and Dean of Graduate School, Chair Melanie Poudevigne, College of Professional Studies Michael Tidwell, School of Business Sanford Weinberg, College of Professional Studies, Coordinator Katherine Willock, School of Nursing, Coordinator

Institutional Review Board

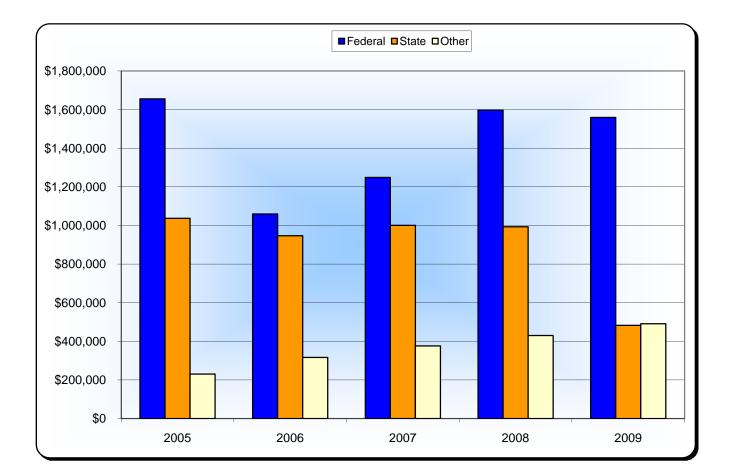
Christian Barrientos, College of Information and Mathematical Sciences Scott Butterfield, School of Business Kathleen Cannella, School of Nursing Mary Hudachek-Buswell, College of Information and Mathematical Sciences Wendell Johnson, College of Arts and Sciences Louis Jourdan, School of Business Betty Glenn Lane, School of Nursing Melanie Poudevigne, College of Professional Studies Manning Sabatier, College of Professional Studies Celeste Walley-Jean, College of Arts and Sciences

Financial Data

| Tuition Revenue FY 2004 - 2008 | | | | | | |
|--------------------------------|---------------|--|--|--|--|--|
| Fiscal Year | Revenue | | | | | |
| 2004 | \$ 11,122,099 | | | | | |
| 2005 | \$ 13,707,667 | | | | | |
| 2006 | \$ 15,165,059 | | | | | |
| 2007 | \$ 15,731,083 | | | | | |
| 2008 | \$ 16,198,028 | | | | | |

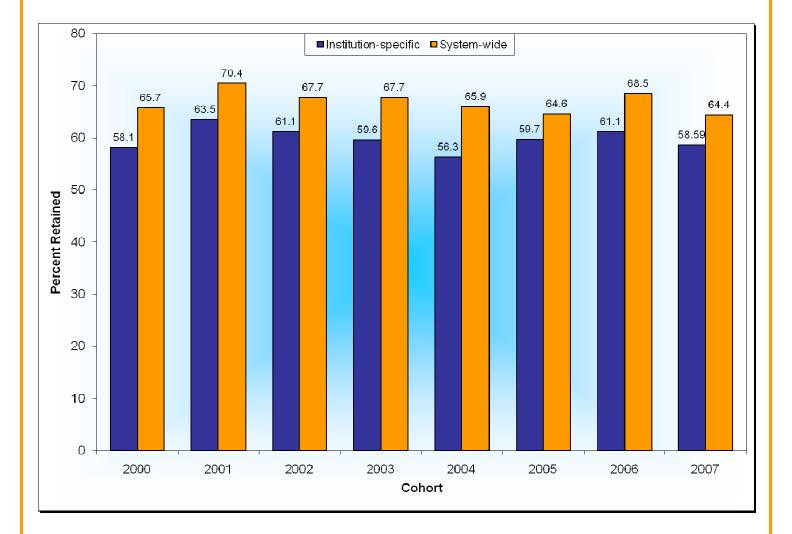


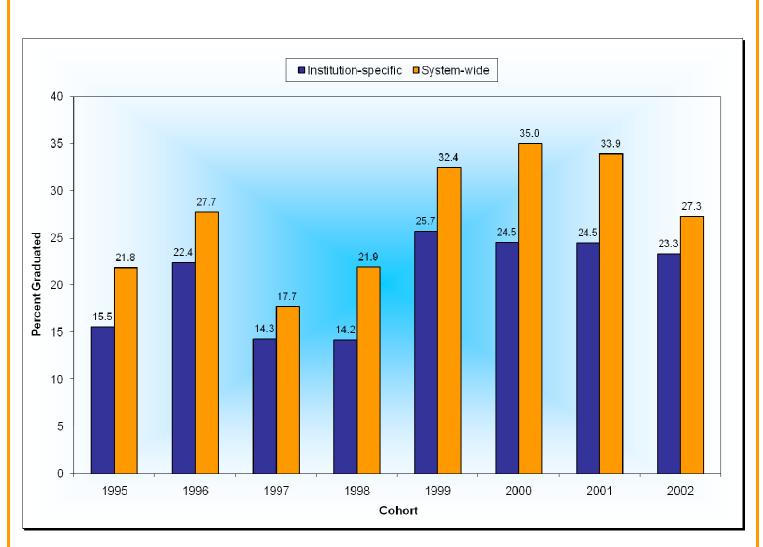
| Grants & Contracts by Type | | | | | | | | |
|----------------------------|-------------|-------------|-------------|-------------|-------------|--|--|--|
| | 2005 | 2006 | 2007 | 2008 | 2009 | | | |
| Federal | \$1,655,329 | \$1,059,327 | \$1,248,404 | \$1,597,598 | \$1,559,289 | | | |
| State | \$1,036,997 | \$946,415 | \$1,000,257 | \$992,927 | \$482,820 | | | |
| Other | \$230,325 | \$316,465 | \$376,353 | \$429,828 | \$490,965 | | | |
| Total | \$2,922,650 | \$2,322,208 | \$2,625,014 | \$3,020,352 | \$2,535,083 | | | |



Outcome Data

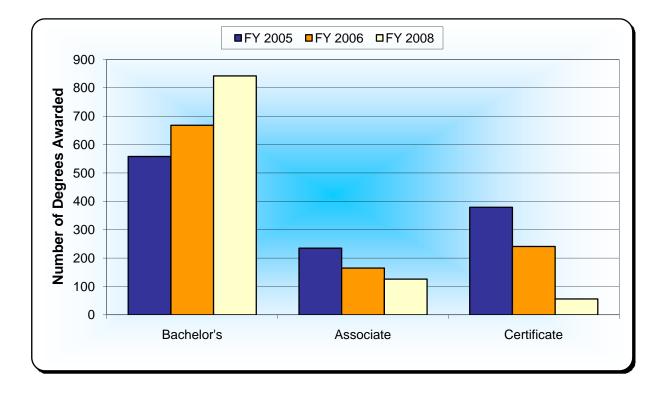
Retention of First-Time, Full-Time Freshmen





Graduation Rates for First-Time, Full-Time Freshmen

| Total Degrees Conferred 2005-2008 | | | | | | | |
|-----------------------------------|---------|---------|---------|--|--|--|--|
| | FY 2005 | FY 2006 | FY 2008 | | | | |
| Bachelor's | 558 | 668 | 842 | | | | |
| Associate | 235 | 165 | 126 | | | | |
| Certificate | 379 | 241 | 56 | | | | |
| Total Degrees | 1,172 | 1,074 | 1,024 | | | | |



| College of Arts and Sciences Degrees | | | | | | |
|---|------------|------------|------------|--|--|--|
| | FY 2006 | FY 2007 | FY 2008 | | | |
| Bachelor's | | | | | | |
| Middle Level Education (BA) | 34 | 34 | 42 | | | |
| Integrative Studies (BA, BS) | 62 | 76 | 113 | | | |
| Music - General Performance (BM) | | | | | | |
| Music - Composition (BM) | 1 | | | | | |
| Music (BA) | 11 | 6 | 10 | | | |
| Biology (BS) | 23 | 28 | 40 | | | |
| Communication & Media Studies (BA) | 21 | 14 | 12 | | | |
| Psychology (BS) | 75 | 92 | 115 | | | |
| History | 8 | 16 | 11 | | | |
| Criminal Justice | 14 | 21 | 42 | | | |
| Music Education (BM) | 1 | | | | | |
| Political Science (BS) | 1 | 10 | 10 | | | |
| English | | 6 | 7 | | | |
| Theatre | | | 1 | | | |
| Total Bachelor's Degrees | 251 | 303 | 403 | | | |
| Associates | | | | | | |
| Associate of Arts, Core Curriculum (AACC; ASCC) | 30 | 19 | 17 | | | |
| Total Degrees | 281 | 322 | 420 | | | |

| School of Business Degrees | | | | | | |
|---|------------|------------|------------|--|--|--|
| | FY 2006 | FY 2007 | FY 2008 | | | |
| Bachelor's | | | | | | |
| General Business (BBA) | 10 | 17 | 19 | | | |
| Management (BBA) | 61 | 52 | 48 | | | |
| Accounting (BBA) | 32 | 42 | 53 | | | |
| Business Marketing & Marketing Management (BBA) | 25 | 27 | 25 | | | |
| Total Degrees | 128 | 138 | 145 | | | |

| School of Health Sciences Degrees | | | | | |
|--|------|--|--|--|--|
| | FY | | | | |
| | 2006 | | | | |
| Bachelor's | | | | | |
| Nursing (BSN) | 40 | | | | |
| Nursing - For Existing R.N.'s (BSN) | 48 | | | | |
| Dental Hygiene (BSDH) | 26 | | | | |
| Health Care Management (BS) | 40 | | | | |
| Allied Health Administration (BAS) | 2 | | | | |
| Dental Hygiene Practice and Administration (BAS) | 8 | | | | |
| Health and Fitness Management | | | | | |
| Total Degrees | 164 | | | | |
| School of Nursing Degrees | | | | | |

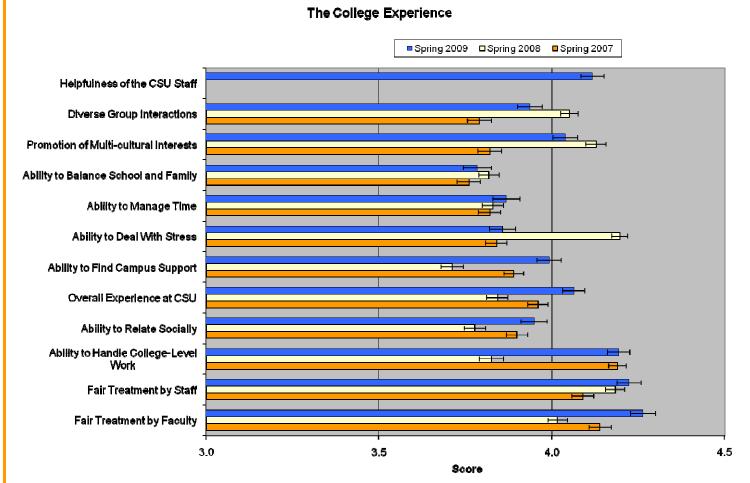
| School of Nulsing Degrees | | | | | | | |
|-------------------------------------|------|------|------|--|--|--|--|
| | FY | FY | FY | | | | |
| | 2006 | 2007 | 2008 | | | | |
| Bachelor's | | | | | | | |
| Nursing (BSN) | | 85 | 105 | | | | |
| Nursing - For Existing R.N.'s (BSN) | | | | | | | |
| Total Degrees | | 85 | 105 | | | | |

| College of Information and Mathematical Sciences Degrees | | | | | | |
|--|------------|------------|------------|--|--|--|
| | FY 2006 | FY 2007 | FY 2008 | | | |
| Bachelor's | | | | | | |
| Information Technology | 57 | 34 | 37 | | | |
| Mathematics | 1 | 4 | 1 | | | |
| Total Bachelor's Degrees | 58 | 38 | 38 | | | |
| Associates | | | | | | |
| Information Technology (AASIT) | 39 | 43 | 38 | | | |
| Certificate | | | | | | |
| Information Technology | 38 | 16 | | | | |
| Total Degrees | 135 | 97 | 76 | | | |

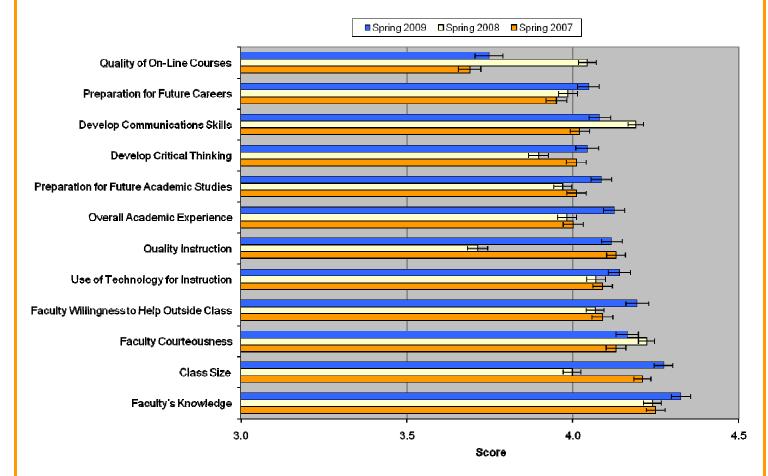
| School of Technology Degrees | | | | | |
|--|------|--|--|--|--|
| | FY | | | | |
| | 2006 | | | | |
| Bachelor's | | | | | |
| Administrative Mgmt (BAS) | 33 | | | | |
| Technology Mgmt (BAS) | 34 | | | | |
| Total Bachelor's Degrees | 67 | | | | |
| Associates | | | | | |
| Marketing and Merchandising (AASMMT) | 10 | | | | |
| Paralegal Studies (AASPS) | 21 | | | | |
| Electronics Technology (AAS) (deactivated) | 2 | | | | |
| Aviation Maintenance Technology - Powerplant | | | | | |
| (AASAMT) (deactivated) | 7 | | | | |
| Emergency Medical Technology (deactivated) | 3 | | | | |
| Medical Assisting (A.A.S.) | 8 | | | | |
| Office Administration (AASOA) | 12 | | | | |
| Computer Networking Technology (A.A.S.) | 27 | | | | |
| Aircraft Mechanic/Technician, Airframe (deactivated) | | | | | |
| Architectural Drafting (deactivated) | 6 | | | | |
| Total Associate Degrees | 96 | | | | |
| Certificate | | | | | |
| Marketing and Merchandising | 3 | | | | |
| Paralegal Studies | 62 | | | | |
| Electronics Technology (deactivated) | | | | | |
| Aircraft Mechanic/Technician, Airframe (deactivated) | 10 | | | | |
| Drafting (deactivated) | 4 | | | | |
| Medical Transcription | 3 | | | | |
| Medical Assisting | 28 | | | | |
| Emergency Medical Technology (deactivated) | 2 | | | | |
| Office Technology/Assistant | 30 | | | | |
| Computer Network Technician | 61 | | | | |
| Total Certificates | 203 | | | | |
| Total Degrees | 366 | | | | |

| College of Professional Studies Degrees | | | | | |
|--|------|------|------|--|--|
| | FY | FY | FY | | |
| | 2006 | 2007 | 2008 | | |
| Bachelor's | | | | | |
| Administrative Mgmt (BAS) | | 32 | 38 | | |
| Technology Mgmt (BAS) | | 32 | 30 | | |
| Dental Hygiene (BSDH) | | 24 | 23 | | |
| Health Care Management (BS) | | 52 | 53 | | |
| Allied Health Administration (BAS) | | 5 | 1 | | |
| Dental Hygiene Practice and Administration (BAS) | | | | | |
| Health and Fitness Management | | 1 | 6 | | |
| Total Bachelor's Degrees | | 146 | 151 | | |
| Associates | | | | | |
| Marketing and Merchandising (AASMMT) | | 8 | 10 | | |
| Paralegal Studies (AASPS) | | 15 | 16 | | |
| Electronics Technology (AAS) (deactivated) | | 3 | | | |
| Aviation Maintenance Technology - Powerplant | | | | | |
| (AASAMT) (deactivated) | | 7 | 3 | | |
| Emergency Medical Technology (deactivated) | | 2 | | | |
| Medical Assisting (A.A.S.) | | 16 | 10 | | |
| Office Administration (AASOA) | | 11 | 14 | | |
| Computer Networking Technology (A.A.S.) | | 10 | 14 | | |
| Aircraft Mechanic/Technician, Airframe (deactivated) | | | | | |
| Architectural Drafting (deactivated) | | 17 | 4 | | |
| Total Associate Degrees | | 89 | 71 | | |
| Certificate | | | | | |
| Marketing and Merchandising | | 3 | 2 | | |
| Paralegal Studies | | 37 | 22 | | |
| Electronics Technology (deactivated) | | 1 | | | |
| Aircraft Mechanic/Technician, Airframe (deactivated) | | 6 | | | |
| Drafting (deactivated) | | | 2 | | |
| Medical Transcription | | 1 | | | |
| Medical Assisting | | 13 | 10 | | |
| Emergency Medical Technology (deactivated) | | 1 | | | |
| Office Technology/Assistant | | 23 | 9 | | |
| Computer Network Technician | | 17 | 11 | | |
| Total Certificates | | 102 | 56 | | |
| Total Degrees | | 337 | 278 | | |

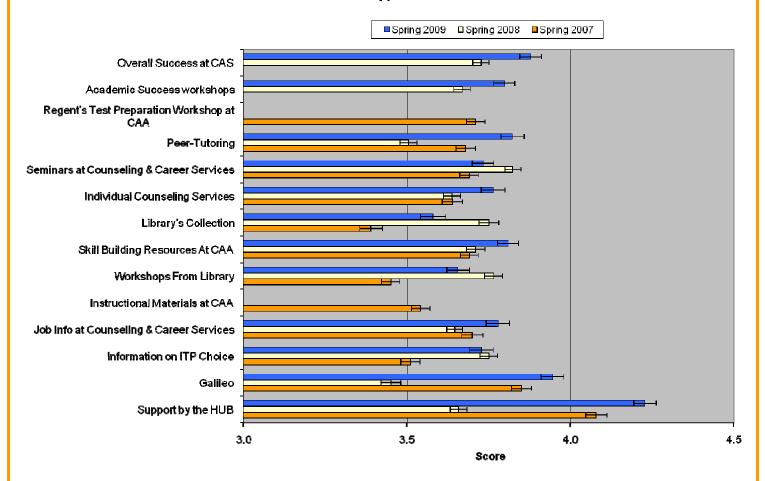
Note: As of Spring 2007, Dental Hygiene and Health Care Management were moved into the newly created College of Professional Studies leaving Nursing as a school of its own. The College of Professional Studies now houses all degrees from the School of Technology.



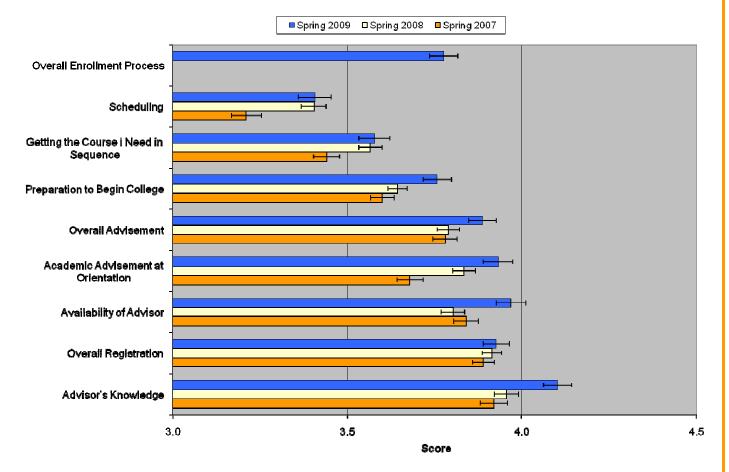
Student Satisfaction at Clayton State University



Faculty and Instruction



Academic Support Services



Oritentation, Advisement, Registration

