





"If we could first know where we are and where we are tending, we could better judge what to do and how to do it."

- Abraham Lincoln

The Office of Institutional Research and Planning is responsible for consistent, accurate, and timely official reporting of Clayton State institutional information; using research and analysis in support of institutional management, assessment and planning; to facilitate decision-making and institutional improvement.

The <u>2013-2014 FACT BOOK</u> documents the characteristics of Clayton State University and the factors that cause change in these characteristics in order to inform strategic and long-range planning efforts.

Every effort has been made to ensure that the data contained in this document are accurate and easy to use. Prior to use of the data in policy development and/or analysis, you may wish to contact our office to ensure that you receive any post-publication changes.

Narem Reddy, Ph.D.
Director of Institutional Research
Clayton State University
215 University Center
2000 Clayton State Boulevard
Morrow, GA 30260
678-466-4100

Table of Contents

Preface	i
Our University	4
University History	5
Mission of the University	7
Strategic Plan	8
Organization Charts	9
Presidents Cabinet	10
Provost Level Organization Charts	11
Administrators & Deans	11
Other Administrators	12
Enrollment Management & Academic Success	13
Extended Programs	14
Library	
Undergraduate Academics	
Accreditations and Approvals	
Degrees and Majors Authorized	
Fall Enrollment History and Academic Highlights	
Year In Review	
Legends/Mythology	29
Our Students	31
Five Year Enrollment at Clayton State University	32
Fall Semesters	32
Spring Semesters	33
Summer Semesters	34
Fall Semester Full-Time Equivalency	35
Spring Semester Full-Time Equivalency	
Summer Semester Full-Time Equivalency	37
Enrollment by Student Status	38
Fall Semesters	38
Spring Semesters	
Summer Semesters	
Fall Enrollment by Ethnic Group.	
Enrollment by Gender and College	
Enrollment by Age	
Enrollment by Full-Time/Part-Time Status	
Student Course Loads	
Student Credit Hours	
Undergraduate Credit Hours by Department	
Graduate Credit Hours by Program	
New Student Enrollment	
By Semester and Term	
Fall Semesters	
Spring Semesters	
Summer Semesters	52

Table of Contents (continued)

First-Time Full-Time Freshmen	53
Demographics	53
Test Scores and High School GPAs	54
One Year Retention Rates	55
Six Year Bachelors Degree Graduation Rates	56
Fall Enrollment by Georgia County	57
Fall 2013 Enrollment by State	
Fall Enrollment by Country of Origin	59
Our Faculty	60
2012–13 Full-Time Instructional Faculty	
Fall 2013 Full-Time Instructional Faculty	
By College	
By Rank	
By Tenure Status	70
By Highest Degree	
2012–13 Graduate Faculty	72
2013–14 Instructional Faculty Committee Memberships	73
Our Finances	75
Tuition Revenue	
Grants & Contracts by Type	
Education and General Fund Expenditures by Function	
Our Graduates	79
FY 2011–2013 Degrees Conferred	80
Total Degrees Conferred by Degree Level	
Degrees Conferred by College and Major	
Survey of Graduating Students	
· •	



University History

Clayton State University opened in 1969 as Clayton Junior College, with Dr. Harry S. Downs as the founding president. The Board of Regents of the University System of Georgia elevated the institution to baccalaureate status (as Clayton State College) in 1986, to university status (as Clayton College & State University) in 1996 and approved the present name on May 18, 2005.

Upon the retirement of Harry Downs in January 1994, Dr. Richard A. Skinner became the University's second president. In June 1999, Skinner left Clayton State to head the University System of Georgia's new distance learning initiative, Georgia GLOBE. Michael F. Vollmer, Clayton State's acting Vice President for Fiscal Affairs and former Interim President of Middle Georgia College, served as Interim President for one year.

In April 2000, Dr. Stephen R. Portch, Chancellor of the University System of Georgia, announced that the Board of Regents had selected Dr. Thomas K. Harden as the University's new president, effective in June of that year. When President Harden was named chancellor of the University of Wisconsin Green Bay in December 2008, Dr. Thomas J. "Tim" Hynes, Jr., provost of the University of West Georgia, was named interim president of Clayton State, starting in May 2009. On Feb. 9, 2010, the Board of Regents announced that Hynes' appointment as president of Clayton State had been made permanent.

The beginning of the University can be traced to 1965 when the Board of Regents authorized three new junior colleges for the University System, one of which was designated for south metropolitan Atlanta. The Board considered several locations in the region, and chose the present site in Clayton County because of the unique combination of natural beauty and easy access to the then recently-completed Interstate 75. The citizens of Clayton County subsidized the initial construction of the state institution by passing a bond issue for nearly \$5 million. Construction of the new campus began in fall 1968, and the doors opened to 942 students less than a year later on September 30, 1969.

In 1981, the University added a technical division offering applied associate degrees and certificates in cooperation with the Georgia Department of Technical and Adult Education. Five years later Clayton State began its baccalaureate mission with programs in business administration and nursing. The institution has continued to add majors at the bachelor's level since that time. One notable example was the establishment of the Bachelor of Applied Science degree in 1996, as Clayton State emerged as a national leader in promoting opportunities for graduates from applied associate degree programs to "bridge" to bachelor's degrees with little, if any, loss of credit.

Five years after initiating its baccalaureate programs in 1986, Clayton State opened the doors to the finest small performance facility in the southeastern United States, Spivey Hall. Now, more than 20 years later, Spivey Hall retains its local, national and international reputation by presenting the best in jazz and classical music and an education outreach program that serves thousands of school children from throughout metro Atlanta annually.

On November 16, 2005, Clayton State's first graduate level program, the Master of Arts in Liberal Studies, was approved by the Board of Regents of the University System of Georgia, opening the door to a whole new world of meeting the educational needs of students and citizens in metro Atlanta. The Master of Arts in Liberal Studies is the only degree of its kind in the state, and is designed to give students with highly focused undergraduate degrees the opportunity to explore a more multidisciplinary approach. A second graduate program, the Master of Science in Nursing, was approved by the Board of Regents in June 2006, a third, the

(Continued on page 6)

University History (continued)

Master of Health Administration, was approved in August 2006, and a fourth, a Master of Business Administration, in January 2007. The University's fifth and sixth graduate programs, a Master of Arts in Teaching in English and a Master of Arts in Teaching in Mathematics, were approved by the Board of Regents in October 2008. Graduate programs in Archival Studies (2009) and Psychology (2010) became the University's seventh and eight master's programs.

Clayton State's mission commits it to developing an understanding of advanced applications of modern technology. To that end, in January 1998 Clayton State became the first public university in the Southeast and one of the first in the nation to issue notebook computers to all students at all levels in all majors. This "Information Technology Project" (ITP) has transformed the campus and made Clayton State a national pioneer in "ubiquitous computing." Starting fall 2001, the University entered a new phase called "ITP-Choice," which maintains the requirement for ubiquitous mobile computing, while giving students the opportunity to purchase notebook computers rather than having the institution supply them.

The James M. Baker University Center, Clayton State's signature building, was completed in August 2004 and named in honor of Clayton State alumnus James M. "Jim" Baker in November 2005, and provides the University with a true "Center" for student life. The building contains a food service area, a help desk for servicing notebook computers, state-of-the-art visual technology classrooms, offices and enhanced learning facilities including wireless capabilities and more than 2,000 data drops.

In a six week period between August and October 2008, the University dedicated three new buildings; the University's first student housing (Laker Hall), the Student Activities Center and a new building for the AACSB-accredited School of Business. The LAB, a new annex to the Business and Health Sciences Building – devoted to adding more laboratory space for science classes -- opened in January 2011.

The purchase of the Atlanta Bible College property, now known as Clayton State - East, on Trammell Road, provides newly-renovated space for numerous University departmental offices as well as additional classroom space. In summer 2011, the University expanded student housing options with the addition of Clayton Station apartments adjacent to campus, increasing the main campus to 192 acres. In addition, instructional sites in Fayette, Henry, and Rockdale counties provide outreach to neighboring community populations, and eCore online courses extend educational alternatives even further.

The past several years at Clayton State have also been highlighted by the establishment of the nation's only joint state and federal archives facilities adjacent to campus, the institution of a comprehensive strategic planning process, and the reaffirmation of the University's accreditation by the Commission on Colleges of the Southern Association of Colleges and Schools (SACS).

Clayton State University is an NCAA Division II member, fielding in; men's and women's soccer, men's and women's cross country, men's and women's basketball, men's and women's indoor track, men's and women's outdoor track, men's golf and women's tennis, and competing in one of the top conferences in the nation at that level - the Peach Belt Conference. The Clayton State Lakers have enjoyed much success in their 20-year history, capped in March 2011 when the women's basketball team won the national championship by sweeping the six games of the NCAA tournament by an average of 21 points per game.

Source: University History, About Clayton State

Mission of the University

Clayton State University cultivates an environment of engaged, experienced-based learning, enriched by active community service, that prepares students of diverse ages and backgrounds to succeed in their lives and careers.

Through a distinctive combination of proven and innovative methods of teaching and learning, Clayton State University will excel in preparing students from many walks of life to meet the challenges of living and working in a dynamic, global society.

Clayton State University is committed to:

- Creating an outstanding educational experience that stimulates intellectual curiosity, critical thinking, and innovation.
- Engendering a spirit of openness, understanding, collaboration, and mutual respect throughout the University.
- Fostering learning that engages students, faculty, staff, alumni, and the greater community.
- Expanding and allocating resources strategically according to Mission and Values, to support overall
 institutional effectiveness.
- Providing an inviting and supportive campus community for faculty, staff, and students.
 Repositioning Clayton State University in the higher education marketplace and beyond.

Source: Mission of the University, About Clayton State

Strategic Plan

Mission

Clayton State University cultivates an environment of engaged, experienced-based learning, enriched by active community service, that prepares students of diverse ages and backgrounds to succeed in their lives and careers.

Vision

Through a distinctive combination of proven and innovative methods of teaching and learning, Clayton State University will excel in preparing students from many walks of life to meet the challenges of living and working in a dynamic, global society.

Values

Clayton State University is committed to:

- 1. Active Learning and Student Success
- 2. Teaching and Scholarship
- 3. Inclusiveness
- 4. Ethics and Integrity
- 5. Community Engagement

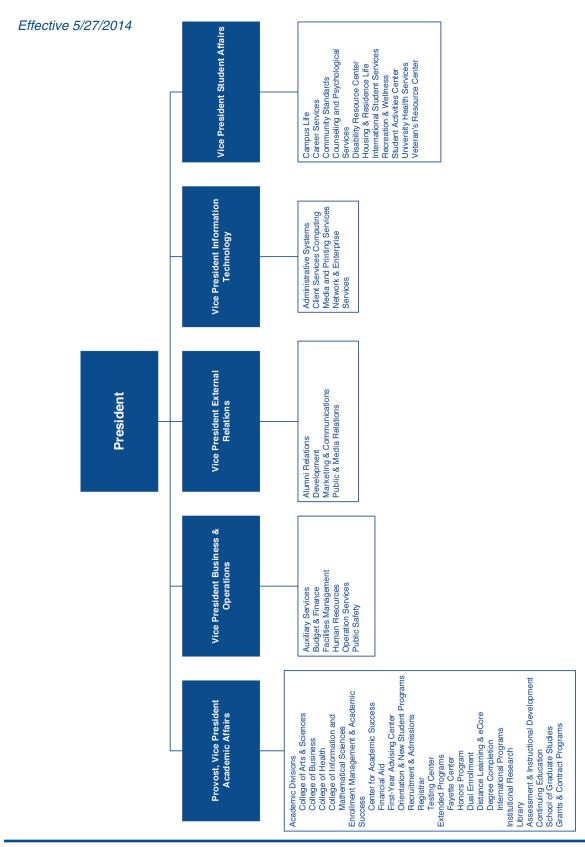
Goals

Clayton State University is committed to:

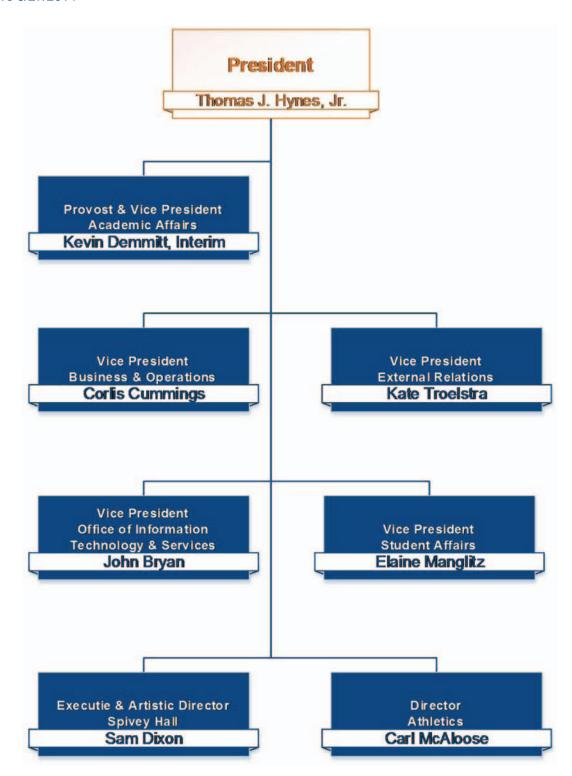
- Create an outstanding educational experience that stimulates intellectual curiosity, critical thinking, and innovation.
- Engender a spirit of openness, understanding, collaboration, and mutual respect throughout the University.
- Foster learning that engages students, faculty, staff, alumni, and the greater community.
- Expand and allocate resources strategically according to Mission and Values, to support overall institutional effectiveness.
- Provide an inviting and supportive campus community for faculty, staff, and students.
- Reposition Clayton State University in the higher education marketplace and beyond.

Source: Clayton State University's Strategic Plan

Organization Charts

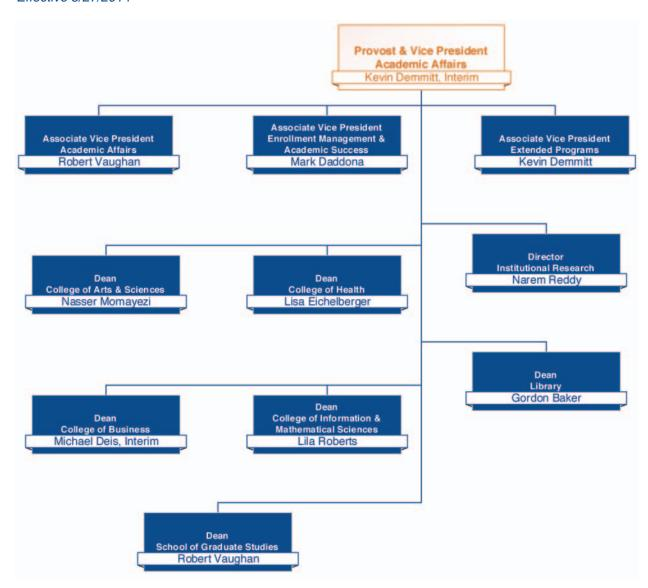


President's Cabinet

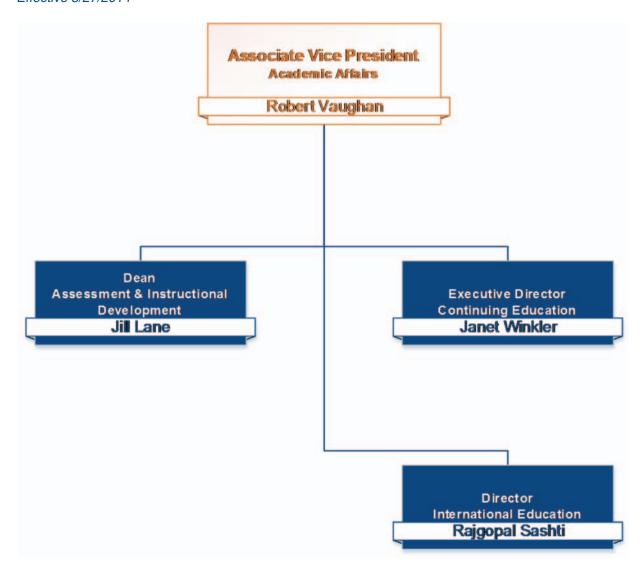


Provost Level Organization Charts

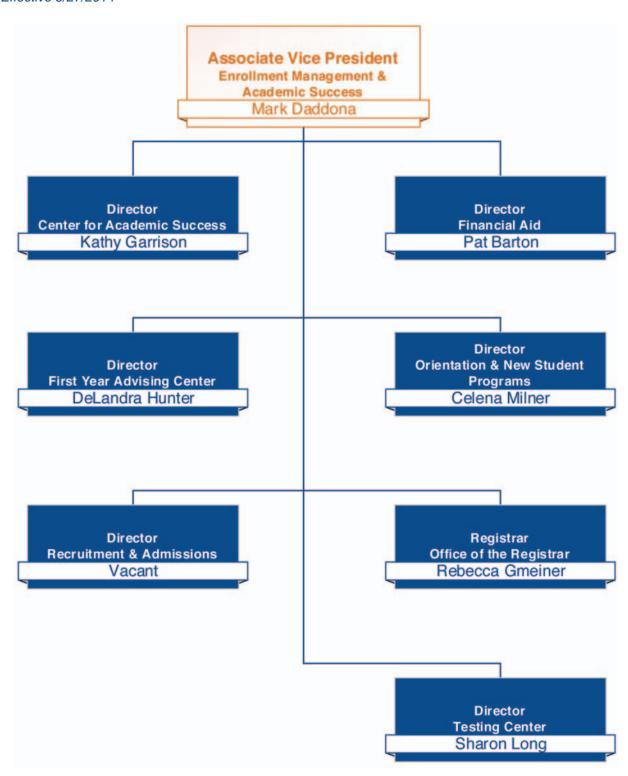
Administrators & Deans



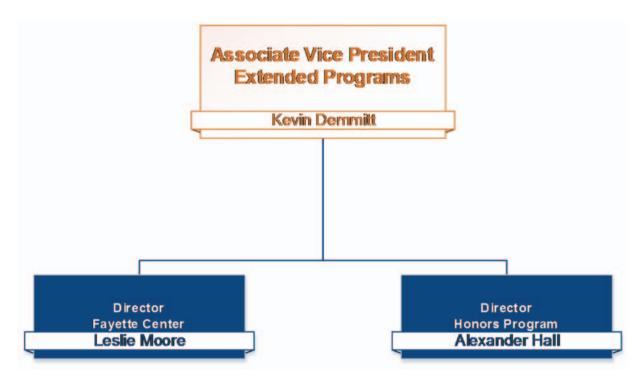
Other Administrators



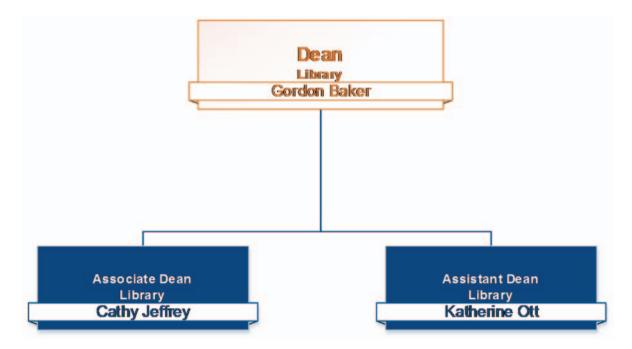
Enrollment Management & Academic Success



Extended Programs

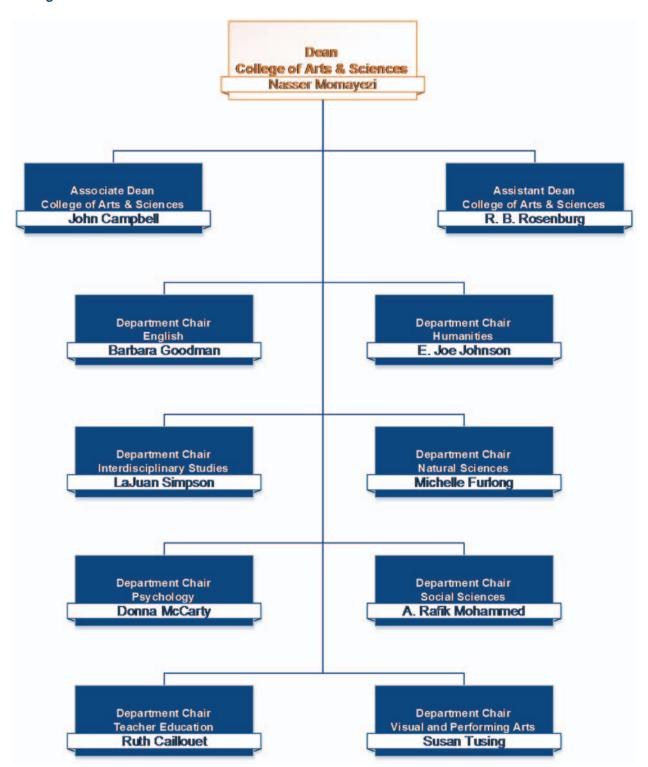


Library




Undergraduate Academics

College of Arts and Sciences – Effective 5/27/2014

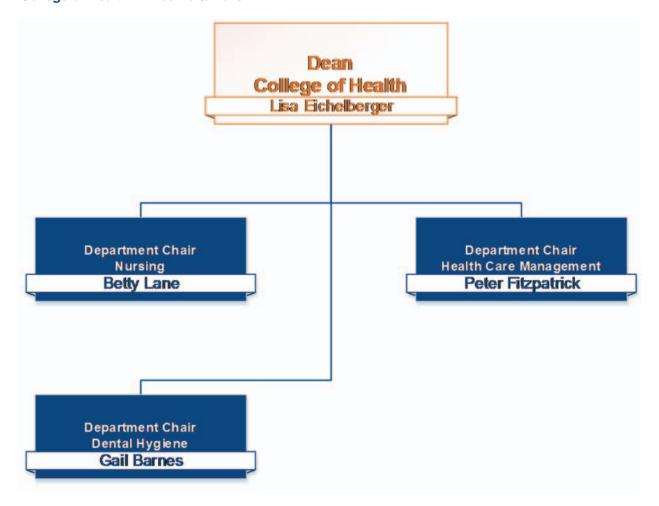


College of Business – Effective 5/27/2014

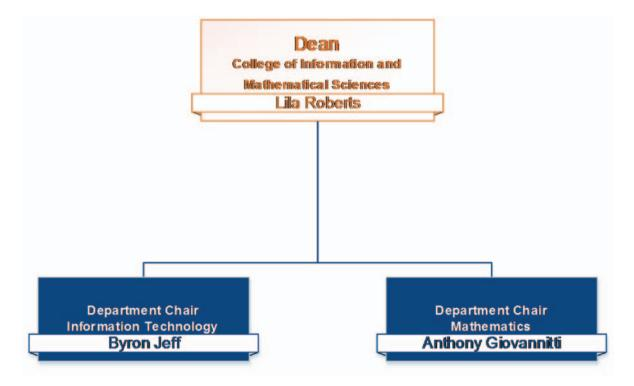


Undergraduate Academics

College of Health – Effective 5/27/2014



College of Information & Mathematical Sciences – Effective 5/27/2014



Accreditations and Approvals

Regional Accreditations

Commission on Colleges of the Southern Association of Colleges and Schools. Clayton State University is accredited by the Southern Association of Colleges and Schools Commission on Colleges to award associate, baccalaureate, and masters degrees. Contact the Commission on Colleges at 1866 Southern Lane, Decatur, Georgia 30033-4097 or call 404-679-4500 for questions about the accreditation of Clayton State University. Direct all other queries about programs, services, or admissions directly to Clayton State University, (678) 466-4000. For more information, visit www.clayton.edu/sacs.

National Accreditations

- Clayton State's College of Business is accredited by the Association to Advance Collegiate Schools of Business (AACSB).
- The Dental Hygiene Program is accredited by the American Dental Association Commission on Dental Accreditation (ADA).
- The Health Care Management Program holds the Association of University Programs in Health Administration Management (AUPHA) full certified undergraduate status.
- Clayton State University is an accredited institutional member of the National Association of Schools of Music (NASM).
- The Nursing program is accredited by the Commission on Collegiate Nursing Education (CCNE).
- The Paralegal Program is approved by the American Bar Association (ABA).
- The Teacher Education program is accredited by the National Council for Accreditation of Teacher Education (NCATE).

State or Local Accreditations

- The Nursing Program is approved by the Georgia Board of Nursing.
- The University's teacher preparation program is approved by the Georgia Professional Standards Commission.

Financial Aid Programs

The University has been approved for the following state and federal programs:

Veterans Administration Benefits HOPE Scholarship & Grant Program

Federal Work Study Program

Zell Miller Scholarship
Federal Student Loans

Accel Program

Federal Pell Grants Georgia's HERO Scholarship Program

Federal Supplemental Educational Opportunity

Grants (SEOG)

Public Safety Memorial Grant

The Student Loan Access Program

Source: Clayton State University Undergraduate Academic Catalog

Degrees and Majors Authorized

Masters

Master of Archival Studies

Master of Arts in Teaching

With Majors in:

English (with Secondary Teacher Certification)
Mathematics (with Secondary Teacher Certification)
History (with Secondary Teacher Certification)
Biology (with Secondary Teacher Certification)

Master of Arts
With Major in:

Liberal Studies

Baccalaureate Majors

Bachelor of Arts

With Majors in:

Communication and Media Studies

English History

Liberal Studies

Middle Level Education

Music Philosophy Theatre

Bachelor of Applied Science

With Majors in:

Administrative Management Technology Management

Bachelor of Business Administration

With Majors in:

Accounting

Business Marketing and Marketing Management

General Business

Logistics and Supply Chain Management

Management

Baccalaureate Minors

African American Studies

Art

Aviation Administration

Business Administration for Non-Business Majors

Chemistry

Communication and Media Studies

Computer Science

Master of Business Administration

Master of Health Administration

Master of Science in Nursing

Master of Science With Major in: Psychology

Master of Arts in Education

With Major in:

Teacher Leadership

Bachelor of Information Technology

Bachelor of Music

Bachelor of Science

With Majors in: Biology Chemistry

Computer Science Criminal Justice

Health Care Management Health Fitness Management

Integrative Studies Legal Studies Mathematics Political Science

Psychology and Human Services

Sociology

Bachelor of Science in Dental Hygiene

Bachelor of Science in Information Technology

Bachelor of Science in Nursing

Criminal Justice

English Finance French

Health & Fitness Management

History

(Continued on page 22)

Baccalaureate Minors (continued)

Homeland Security / Emergency Management

Information Technology

Legal Studies

Marketing

Mathematics

Music

Philosophy

Political Science Psychology Sociology Spanish

Supply Chain Management

Theatre

Women's Studies

Associate

Associate of Arts, Core Curriculum Associate of Science, Core Curriculum

Applied Associate and Certificate

Computer Networking Technology Information Technology Paralegal Studies

Source(s): USG Degrees and Majors Authorized for Clayton State University, Clayton State University Undergraduate Academic Catalog

Fall Enrollment History and Academic Highlights

Year	Total	Annual % Change	Significant Developments of the Year	
Fall 1969	942		Initial year as Clayton Junior College	
Fall 1970	1,789	90		
Fall 1971	2,250	26	Accredited by SACS	
Fall 1972	2,339	4		
Fall 1973	2,604	11		
Fall 1974	2,865	10		
Fall 1975	3,598	26		
Fall 1976	3,107	-14		
Fall 1977	3,140	1		
Fall 1978	2,965	-6		
Fall 1979	2,990	1		
Fall 1980	2,977	0		
Fall 1981	3,248	9	Established School of Technology	
Fall 1982	3,692	14		
Fall 1983	3,603	-2		
Fall 1984	3,358	-7		
Fall 1985	3,131	-7	Granted Senior College Status	
Fall 1986	3,290	5		
Fall 1987	3,484	6	Opened first off-campus facility in Jonesboro	
Fall 1988	3,667	5		
Fall 1989	3,869	6	Awarded First Bachelor's Degree	
Fall 1990	4,142	7	Opened Continuing Education Center	
Fall 1991	4,548	10	Opened Spivey Hall	
Fall 1992	4,866	7		
Fall 1993	4,760	-2		
Fall 1994	4,895	3		
Fall 1995	5,030	3		
Fall 1996	4,687	-7		
Fall 1997	4,714	1		
Fall 1998	4,274	-9		
Fall 1999	4,449	4		
Fall 2000	4,456	0		
Fall 2001	4,675	5		
Fall 2002	5,214	12		
Fall 2003	5,661	9	Opened Fayette County Hi Ed Center	
Fall 2004	5,954	5		
Fall 2005	6,212	4		
Fall 2006	6,081	-2	Graduate Status Granted	
Fall 2007	6,043	-1		
Fall 2008	6,074	1	Opened first campus housing building	
Fall 2009	6,586	8		
Fall 2010	6,604	0		
Fall 2011	6,860	4		

Fall Enrollment History and Academic Highlights (continued)

Fall 2012	7,140	4	
Fall 2013	7,261	2	

Source(s): USG Semester Enrollment Reports, University Relations, Clayton State University

Year In Review

July 2013

- Catherine L. Miller Receives F. gerald Ham Scholarship from Society of American Activists
- Clayton State's economic impact on the Southern Crescent \$256 million and 2,377 jobs
- Clayton State Hosts Scholars from 28 Countries for Economics Conference
- Dental Hygiene Students Spend Another Week With Farm Workers Families Health Program

August 2013

- Clayton State to Hold Eighth Annual Student Convocation
- Clayton State Student Maggie Shiffert Featured on CBS This Morning
- Virginia Bonner, Janet Winkler, Jonathan Harris Speak at Atlanta TV Festival's "Business of TV" Session
- Clayton State Announces a New Scholarship Initiative; "Dream Makers"
- Building Naming Committee Recommends New Names for Athletics & Fitness and Student Center
- · Dr. Mario Norman Named College of Arts and Sciences' Hatfield Award Teacher of the Year
- Dr. Shawn Young Named College of Arts and Sciences' Hatfield Award Teacher of the Year

September 2013

- Clayton State Fourth on AffordableCollegesOnline.org Listing of ROI for Georgia Colleges and Universities
- 2013 Clayton State University Alumni Award Recipients Announced
- Clayton State Sets New Enrollment Record
- Taylor Foundation Establishes Annual Scholarships at Clayton State University
- Clayton State Announces Plans to Start Athletic Hall of Fame

October 2013

- Clayton State to Partner With Local Middle Schools to Help Make Dreams Real
- Clayton State Freshmen Volunteer at Atlanta Community Food Bank

November 2013

- Producer and Recording Engineer Matt Forger to Lecture at Clayton State
- Clayton State to Break Ground for \$19.8 Million Science Building on November 14
- Governor Deal Pledges \$2.9M to Equip New Clayton State Science Building
- Clayton State Mediation Team Wins the Highest Award
- New Zealand Fulbright Scholar Lectures Improve Education and Futures of Clayton State Students
- Daejeon Health Sciences College Welcomes Clayton State Representatives

Year In Review (continued)

- Clayton State to be a Leader in Film Technician Training Under Barton Bond
- George Nakos Selected to Become a Fellow of the Academy of International Business Southeast

December 2013

- Former Atlanta Mayor Shirley Franklin Awarded Honorary Doctorate at Clayton State Commencement
- · Clayton State Unveils New Alma Mater
- Clayton State Library Awarded National Endowment for the Humanities Grant to Take Part in Created Equal: America's Civil Rights Struggle
- Clayton State Ranked Fourth in Georgia Affordable Online Programs by AffordableCollegesOnline.org
- Higher Education Delegation from the People's Republic of China Visits Clayton State
- Clayton State International Students Add \$2.7 Million in Economic Impact
- Psychology Graduate Teresa Oliver's First Book Tells of the Adventures of a Young Boy with ADHD
- AmeriCorps Members Make a Difference During Give Kids the World Alternative Break Trip

January 2014

- · Legos at Clayton State
- Cheryl Thibodeau Joins Development Team as Director of Corporate and Foundation Relations
- Spivey Hall Honors Georgia Educators at Annual Teacher Appreciation Night
- "A Day On Not A Day Off"... the MLK Holiday in Action for Clayton State Students
- Dr. Catherine Deering Appointed Director of Southeast Region of the American Board of Clinical Psychology
- Clayton State Alum Kevin Liles Covering the Olympics in Sochi
- Clayton State Women's Basketball Coach Dennis Cox Named to FCSAA Hall of Fame

February 2014

- Clayton State Hosts 2014 Helen Ruffin Reading Bowl Competition
- College of Information and Mathematical Sciences Hosts Regional MathCounts! Competition
- Spivey Hall Honors Richard Morris
- Clayton State Launches Digital Film Technician Certificate Program
- VITA's 24th Year at Clayton State
- Clayton State Hosts Seventh Annual Southeast Philosophy Congress
- Clayton State Commemorates the Civil Rights Movement
- Dr. Elaine Manglitz Named Vice President for Student Affairs

March 2014

- Four Individuals, Two Organizations Honored with Clayton State's Initial "Making Things Better" Awards
- Spivey Hall Children's Choir Performs at ACDA Convention
- Clayton State Women's Basketball Makes 10th Straight NCAA Division II Tournament Appearance
- Clayton State Students Celebrate Spring Break by Serving in Tampa
- Clayton State Sociology Graduate Authors, "OMG, My Toddler Can Read!"
- Cassandra Allen Named Winner of Clayton State's Chancellor's Award
- Soumayah Walton-Davis Awarded Emile T. Fisher Scholarship
- Todd Smith Elected to NACS Board of Trustees
- Sue Odom Selected as 2013/14 Governor's Teaching Fellow
- Honor Society for First-Year Students Hosts Induction Ceremony at Clayton State
- Clayton State Named to AJC's Top 100 Workplaces in Atlanta List for the Third Consecutive Year
- Exceptional Results From SACS Reaffirmation Visit Says President Hynes

April 2014

- Clayton State Named a "Tree Campus USA" by Arbor Day Foundation
- Clayton State, The New York Times and the National Archives at Atlanta Sponsor Sixth Annual Civic Engagement Research Conference
- Dr. Kevin Demmitt Named Interim Provost and Vice President for Academic Affairs
- How's Your Elevator Pitch? Clayton State Offers College Students a Competition on Pitching Their Big Ideas
- Dr. Avianadan Mukherjee Appointed Dean of the College of Business
- Clayton State Holds Annual Service Awards
- Clayton State Establishes University Professorships
- Dr. Kurt-Alexander Zeller Named Annual Alice Smith Award Winner
- Ana Gordon Named Auual Alice Smith Staff Award Winner
- Pat Keane Retires After 30 Years at Clayton State

May 2014

- Clark Howard's "Life After Graduation" Special Filmed at Clayton State
- CRDTS Clinical Exam Produces Smiles by Clayton State Dental Hygiene Students
- Graduate Nursing Program to Hold First Research Symposium
- Raj Sashti Appointed Director of International Programs
- Health and Fitness Management Meets the Gold Standard for NSCA

Year In Review (continued)

- Bruce Gant Gives Back to Veterans through Clayton State Scholarships
- President Hynes and Dean Eichelberger Travel to South Korea to Sign New MOU
- Georgia Power Joins Clayton State Corporate Partners Program; Donates \$7500 for Excellence
- Another Triumph for Clayton State's SAM Chapter
- "Ask Clark? Life After Graduation" Airs on WSB
- AmeriCorps Program Recognized in National Publication as an Innovative Program
- · Clayton State Expands its Academic Collaborations with Daejeon Health Sciences University

June 2014

- Spivey Hall Introduces First World Music Festival to Summer Education Events
- Clayton State University Announces Teacher Excellence Recognition Initiative
- Dr. Peter Fitzpatrick Featured on Fox5 News
- School of Nursing Awarded Two Board of Regents Grants Totaling \$459,502
- College of Business Holds Annual SEBA Program
- Clayton State Creating First Alumni Directory
- Senior Class Gift Raises More Than \$2000 from 142 Graduates
- Bridgette McDonald Earns GACE's Highest Honor.

Source: University Relations, Clayton State University

Legends / Mythology

Our Swans

In early 1995, Dr. Barbara G. King, an assistant professor of Reading, donated two swans to Clayton State. She apparently had gotten these two mute swans (that's the type of swan they are) from somewhere, and found she couldn't keep them on her own property. The first two swans were named Rhett and Scarlet. All was ducky until April 1997. Rhett and Scarlet nested and produced several eggs. Unfortunately, a stray dog (one newspaper article described him a "a Yankee") found the nest, and Rhett was killed by the dog while defending the nest.

One egg eventually hatched. It was named, "Bonnie." However, Bonnie disappeared after a few weeks, we think the victim of a snapping turtle.

Paul Bailey of Media & Printing Services conducted a fund-raising effort of campus to buy a new swan. That effort brought Ashley, named in a campus-wide contest, to Clayton State in June 1997. He seemed to get along swimmingly with Scarlet. Sadly, though, Scarlet died in July 1997, the victim of lead poisoning from swallowing a fisherman's sinker. (This is why fishing was eventually banned from everywhere but the dam area at the far end of the lake.)

Paul jumped back in, raised more money, made more phone calls, and then brought another female swan to campus -- Melanie (the name the result of another campus-wide poll). Like the GWTW Melanie, this bird proved somewhat sickly, and died (of natural causes, we think) in January 1999. Next up was "Belle" who joined us in February 1999.

Belle and Ashley hatched four eggs on Mother's Day 2000, which was just after the lake was officially named "Swan Lake." Dr. Brad Rice of Academic Affairs and John Shiffert of University Relations were instrumental in the lake-naming effort. That happened in an impressive ceremony on March, 20, 2000, presided over by Mike Vollmer.

Unfortunately, Ashley died shortly after the eggs were hatched in June 2000, also of lead poisoning from a fisherman's sinker. Three of the four cygnets died... the one survivor continues to float around Swan Lake with Belle. In April 2002, the swans produced eggs once again and were protectively fenced from the ongoing University Center construction and foot traffic around the lake. After the mother swan's many long, hot days on the nest, the eggs failed to hatch.

Visit the University Legends webpage for updates on the continuing saga of Our Swans.

Our Mascot

It's no mystery that Clayton State is home to a diverse setting of students, but deep within the walls of this university a mystery, a secret is hiding, a secret that remains to be solved.

In 1969, Clayton Junior College was established and along with the college was a beautiful setting of trees and eight gorgeous lakes. Now, the difficulty when the college was built was that it was in mid January and Atlanta was in the middle of one of the worst winter storms in its history. By the time construction was able to begin several of the lakes were just beginning to loose their icy covers.

When the construction crews were digging to make room for the dam, an amazing discovery was found deep below the surface. What looked to be a large piece of rock was actually a large chunk of ice. No one thought twice about and just assumed it was ice and left it at that. With the work picking back up and the huge ice rock lying off to the side, no one noticed that the ice began to crack. Upon returning to the dam where the ice had been left, the workers were astonished to find the ice had split in two and a hollow inside was left, as if something had hatched from within. Immediately, questions began to arise and concerns shot across the community. "What had been let loose?"... "Should we be afraid?" After the initial shock of what may have happened had worn off, life on the construction site resumed back to normal.

Several years passed by until this story was brought up again. In 1990, a strange string of occurrences began to happen. Several of the ducks around the campus were turning up dead, looking as if some animal had feasted them on. When the campus police was filming a portion of the duck crime scene, they saw on the tape that a large, shadowy creature was walking amongst the trees and disappeared in the lake. Now, what had the police concerned was what animal could walk upright and then live underwater as well. Chaos began to stir up around the school, and several media outlets were clamoring to get a piece of this story. Rewards were offered to any student who could capture this beast on film, and anyone who could retrieve this thing alive would be granted immediate completion of a bachelor's degree.

Over the years hundreds of photos and video footage has turned up claiming to feature this famous creature of Clayton State, who has come to be known as Loch. While no solid proof has been offered to verify that this creature actually exists, many claim to have encountered Loch. Based on their accounts they say that he is in reality friendly, and just wants to interact with students, faculty and staff. This would explain Loch's many sightings at Soccer and Basketball games and several other university functions.

So, what is this "Loch?" Is it a beast? Is it a friend? We may never find out the answers to all of our many questions, but it is worth the risk to find out. Is this the reason why this elusive creature has become the mascot of our university? Many students think it is, and maybe you should as well.

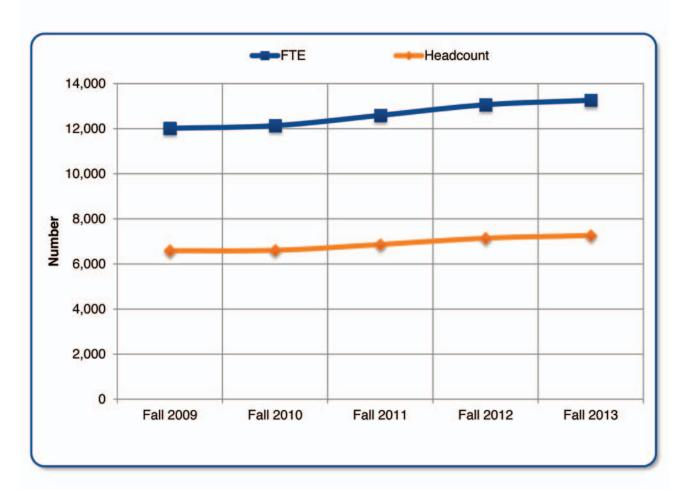
Source: Legends, About Clayton State



Five Year Enrollment at Clayton State University

Fall Semesters

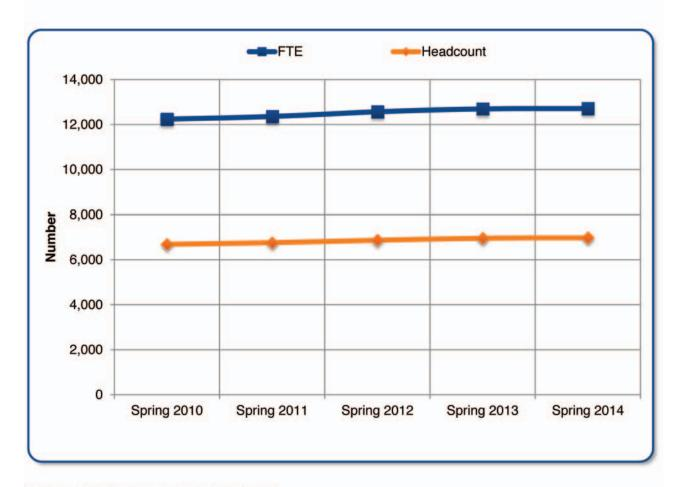
l	Fall 2009	Fall 2010	Fall 2011	Fall 2012	Fall 2013
Headcount	6,587	6,604	6,860	7,140	7,261
FTE	5,430	5,530	5,730	5,920	5,999



Source: USG Semester Enrollment Reports

Spring Semesters

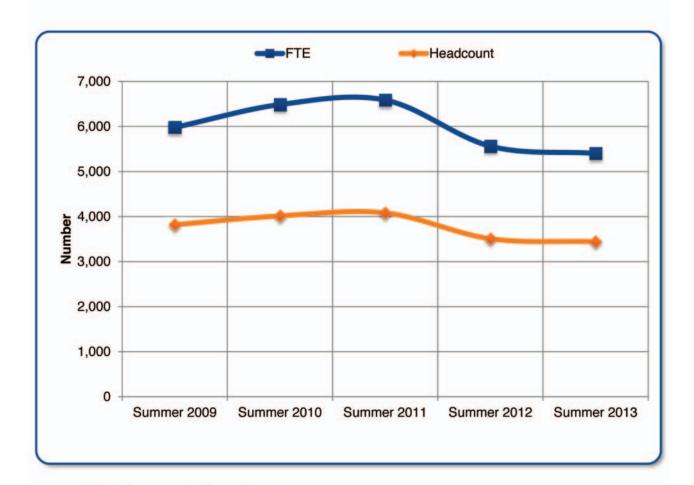
	Spring 2010	Spring 2011	Spring 2012	Spring 2013	Spring 2014
Headcount	6,687	6,759	6,872	6,955	6,976
FTE	5,550	5,599	5,694	5,739	5,735



Source: USG Semester Enrollment Reports

Summer Semesters

	Summer 2009	Summer 2010	Summer 2011	Summer 2012	Summer 2013
Headcount	3,820	4,014	4,080	3,508	3,444
FTE	2,159	2,472	2,506	2,054	1,958

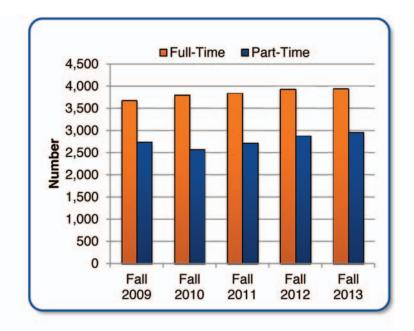


Source: USG Semester Enrollment Reports

Fall Semester Full-Time Equivalency

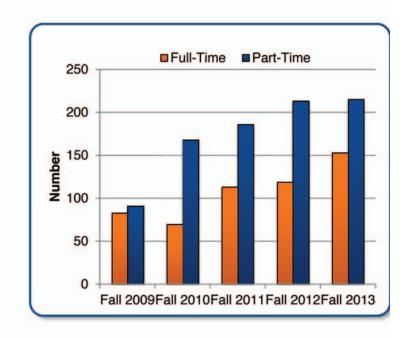
Undergraduate

	Full-Time	Part-Time	FTE
Fall 2009	3,675	2,738	5,292
Fall 2010	3,798	2,568	5,355
Fall 2011	3,842	2,719	5,498
Fall 2012	3,929	2,879	5,672
Fall 2013	3,939	2,954	5,716



Graduate

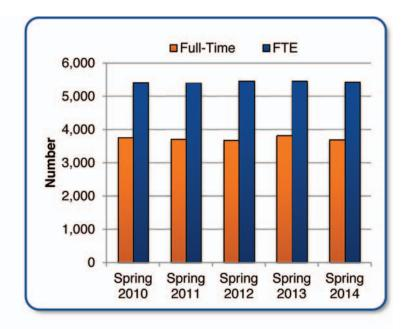
	Full-Time	Part-Time	FTE
Fall 2009	83	91	138
Fall 2010	70	168	175
Fall 2011	113	186	232
Fall 2012	119	213	248
Fall 2013	153	215	283



Spring Semester Full-Time Equivalency

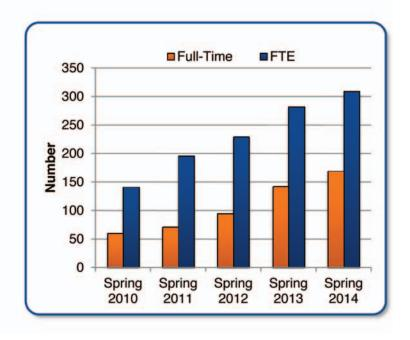
Undergraduate

	Full-Time	Part-Time	FTE
Spring 2010	3,761	2,736	5,409
Spring 2011	3,714	2,780	5,403
Spring 2012	3,678	2,892	5,465
Spring 2013	3,818	2,772	5,457
Spring 2014	3,700	2,879	5,427



Graduate

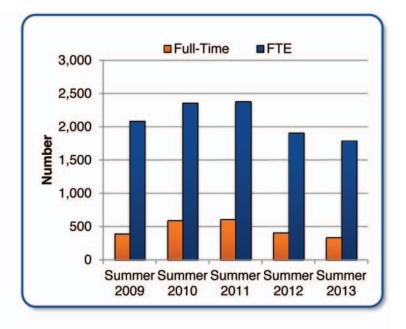
	Full-Time	Part-Time	FTE
Spring 2010	60	130	141
Spring 2011	71	194	196
Spring 2012	95	134	229
Spring 2013	142	223	282
Spring 2014	169	228	309



Summer Semester Full-Time Equivalency

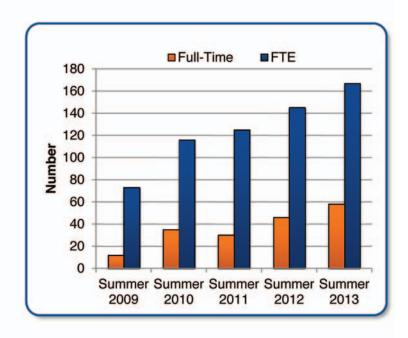
Undergraduate

	Full-Time	Part-Time	FTE
Summer 2009	389	3,314	2,086
Summer 2010	588	3,250	2,356
Summer 2011	604	3,291	2,381
Summer 2012	410	2,889	1,908
Summer 2013	337	2,857	1,791



Graduate

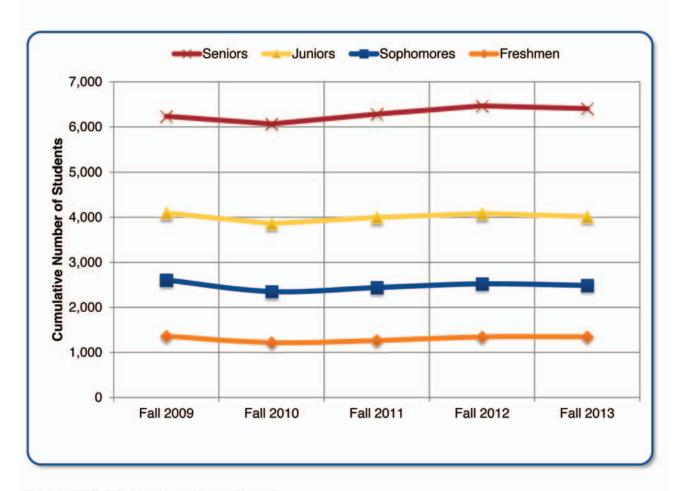
	Full-Time	Part-Time	FTE
Summer 2009	12	105	73
Summer 2010	35	141	116
Summer 2011	30	155	125
Summer 2012	46	163	145
Summer 2013	58	192	167



Enrollment by Student Status

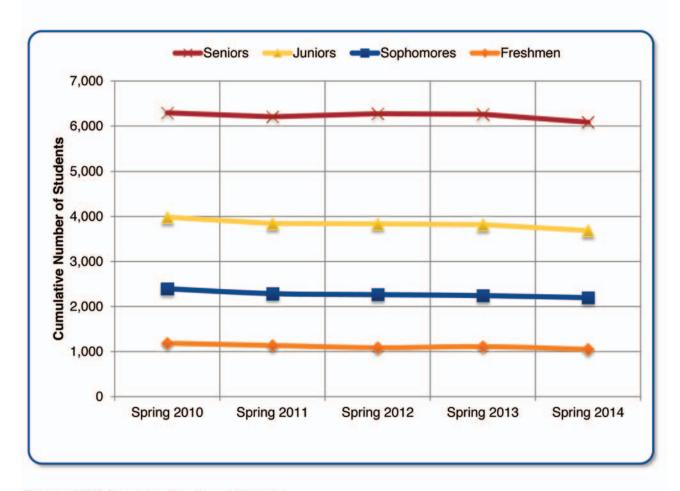
Fall Semesters

	Fall 2009	Fall 2010	Fall 2011	Fall 2012	Fall 2013
Freshmen	1,359	1,219	1,263	1,344	1,347
Sophomores	1,247	1,132	1,176	1,178	1,140
Juniors	1,487	1,507	1,559	1,560	1,529
Seniors	2,141	2,207	2,285	2,383	2,388
Graduate	174	238	299	332	368
Other	179	301	278	343	489
Total	6,587	6,604	6,860	7,140	7,261



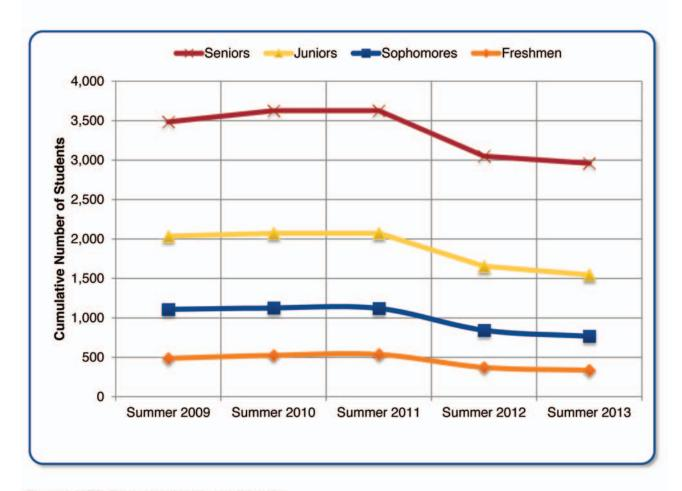
Spring Semesters

	Spring 2010	Spring 2011	Spring 2012	Spring 2013	Spring 2014
Freshmen	1,185	1,135	1,084	1,109	1,049
Sophomores	1,209	1,151	1,180	1,133	1,146
Juniors	1,589	1,556	1,571	1,575	1,491
Seniors	2,310	2,364	2,439	2,443	2,399
Graduate	190	265	302	364	397
Other	204	288	296	331	494
Total	6,687	6,759	6,872	6,955	6,976



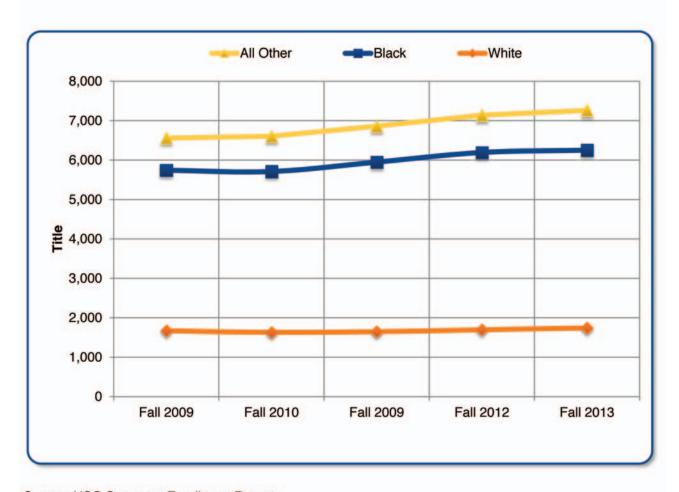
Summer Semesters

	Summer 2009	Summer 2010	Summer 2011	Summer 2012	Summer 2013
Freshmen	487	525	536	372	336
Sophomores	620	601	584	471	430
Juniors	929	946	953	812	779
Seniors	1,448	1,554	1,554	1,395	1,414
Graduate	117	176	185	209	250
Other	219	212	268	249	235
Total	3,820	4,014	4,080	3,508	3,444



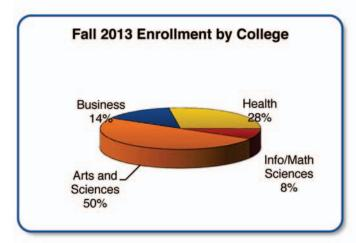
Fall Enrollment by Ethnic Group

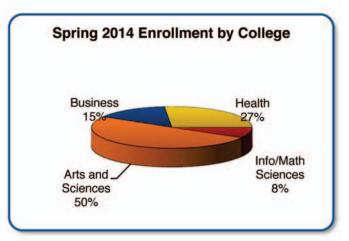
	Fall 2009	Fall 2010	Fall 2011	Fall 2012	Fall 2013
Am. Indian or Alaskan Native	28	24	12	11	11
Asian	291	292	305	321	379
Black	4,071	4,078	4,304	4,496	4,511
Hispanic (of any race)	295	241	194	149	83
Multiracial	180	126	154	182	204
Native Hawaiian or Other Pacific Islander	21	10	9	7	6
White	1,670	1,632	1,645	1,697	1,740
Unknown	31	201	237	277	327
Total Enrollment	6,559	6,604	6,860	7,140	7,261
% Minority	74.2	72.2	72.6	72.4	71.5



Enrollment by Gender and College

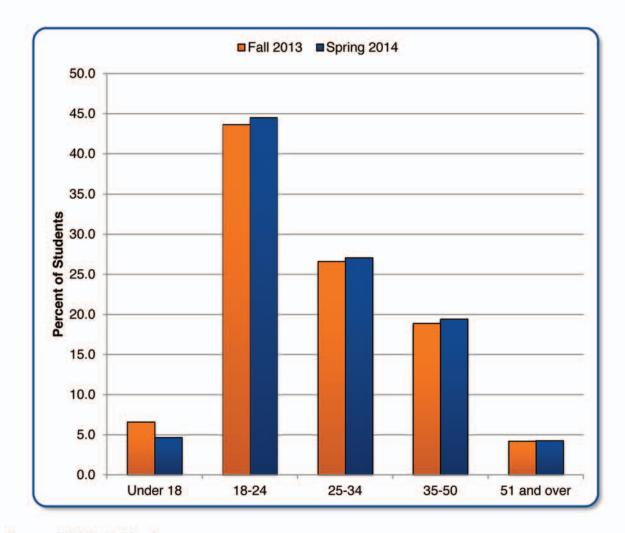
College	Male	Female	Total	Percent of Total	Male Percent	Female Percent
		Fa	III 2013			
Arts and Sciences	1,089	2,546	3,635	50.1	30.0	70.0
Business	450	586	1,036	14.3	43.4	56.6
Health	258	1,738	1,996	27.5	12.9	87.1
Info/Math Sciences	417	177	594	8.2	70.2	29.8
Total	2,214	5,047	7,261	100.0	30.5	69.5
		Spr	ing 2014			
Arts and Sciences	1,007	2,498	3,505	50.2	28.7	71.3
Business	446	594	1,040	14.9	42.9	57.1
Health	245	1,610	1,855	26.6	13.2	86.8
Info/Math Sciences	415	161	576	8.3	72.0	28.0
Total	2,113	4,863	6,976	100.0	30.3	69.7





Enrollment by Age

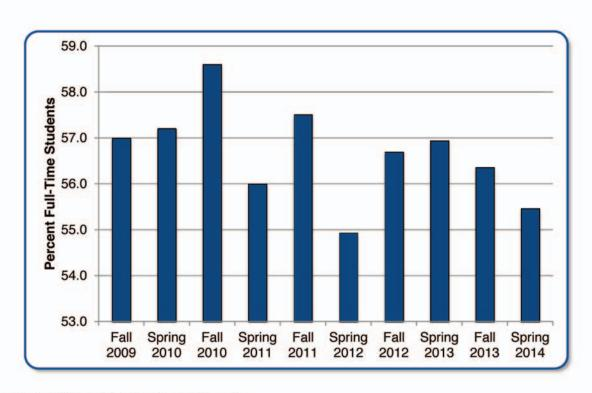
Age Range	Fall 201	3	Spring 2014		
	Number of Students	Percent of Students	Number of Students	Percent of Students	
Under 18	480	6.6	327	4.7	
18-24	3,168	43.6	3,105	44.5	
25-34	1,934	26.6	1,889	27.1	
35-50	1,372	18.9	1,357	19.5	
51 and over	307	4.2	298	4.3	
Total	7,261	100.0	6,976	100.0	
Average Age	28		28		
Oldest Age	80		77		
Youngest Age	14		14		



Source: USG Data Warehouse

Enrollment by Full-Time / Part-Time Status

Semester	Full Time	Part Time	Total	% Full Time
Fall 2009	3,755	2,823	6,587	57.0
Spring 2010	3,825	2,682	6,687	57.2
Fall 2010	3,868	2,736	6,604	58.6
Spring 2011	3,785	2,974	6,759	56.0
Fall 2011	3,945	2,915	6,860	57.5
Spring 2012	3,775	3,097	6,872	54.9
Fall 2012	4,048	3,092	7,140	56.7
Spring 2013	3,960	2,995	6,955	56.9
Fall 2013	4,092	3,169	7,261	56.4
Spring 2014	3,869	3,107	6,976	55.5



Student Course Loads

Fall 2013					
Status/Credit Hours	Number of Students	Percent of Students			
Part-Time					
1-5	379	5.2			
6-11	2,575	35.5			
Graduate (1-8)	215	3.0			
Total	3,169	43.6			
Full-Time					
12-15	3,534	48.7			
16+	405	5.6			
Graduate (9+)	153	2.1			
Total	4,092	56.4			
	Spring 2014				
Part-Time					
1-5	358	5.1			
6-11	2,521	36.1			
Graduate (1-8)	228	3.3			
Total	3,107	44.5			
Full-Time					
12-15	3,260	46.7			
16+	440	6.3			
Graduate (9+)	169	2.4			
Total	3,869	55.5			

Source: USG Data Warehouse

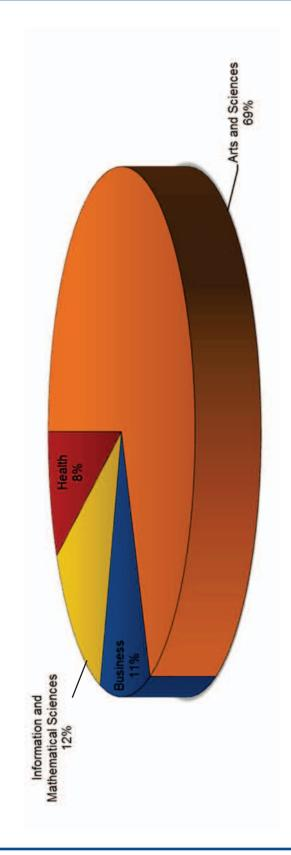
Student Credit Hours

Undergraduate Credit Hours by Department

		Fall 2009	Fall 2010	Fall 2011	Fall 2012	Fall 2013
University Total	<u>'</u>	69,813	69,681	70,916	73,367	74,146
,		,	,	,	,	,
	Department					
Arts and Sciences	English	6,462	6,384	5,409	5,709	5,934
	Humanities	9,390	9,111	9,800	9,738	9,762
	Interdisciplinary Studies	294	414	481	1,775	1,796
	Natural Sciences	8,111	8,021	8,316	8,156	8,026
Sciences	Psychology	5,118	5,247	5,649	6,060	6,240
	Social Sciences	9,740	8,819	8,796	8,066	7,579
	Teacher Education	1,135	1,077	1,142	1,002	1,083
	Visual and Performing Arts	4,576	4,246	4,518	4,990	5,262
Total		44,826	43,319	44,111	45,496	45,682
	Department					
	Business	8,326	7,300	7,397		
Business	Law, Economics, Accounting, and Finance				3,522	3,831
	Management, Marketing and Supply Chain Management				3,337	3,538
Total		8,326	7,300	7,397	6,859	7,369
	Department					
Health	Nursing	3,917	5,127	4,636	4,707	4,555
	Dental Hygiene	647	605	759	628	599
Total		4,564	5,732	5,395	5,335	5,154
	Health Care Management	2,067	2,550	2,910	3,417	3,723
	Health Fitness Management	443	580	706	1,058	1,117
Total		2,510	3,130	3,616	4,475	4,840
Information and	Department					
Mathematical	Information Technology	2,396	2,417	2,686	2,773	2,811
Sciences	Mathematics	5,881	5,169	5,254	5,566	5,554
Total		8,277	7,586	7,940	8,339	8,365
Learning Support						
Total		834	1,994	1,534	1,787	1,695
Other						
		476	620	923	1,076	1,041

Due to reorganization in Fall 2009 and Spring 2013, some departments and colleges may have been adjusted.

Fall 2013 Undergraduate Student Credit Hours



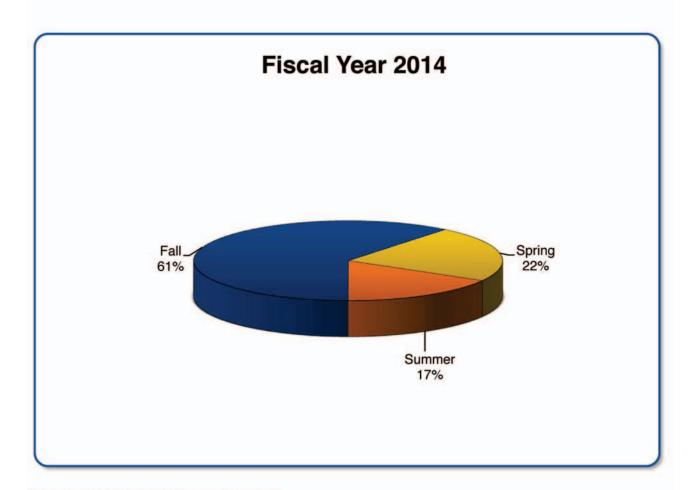
Graduate Credit Hours by Program

		Fall 2009	Fall 2010	Fall 2011	Fall 2012	Fall 2013	
University Total		1,269	1,588	2,136	2,297	2,576	
	Degree Program						
Arts and Sciences	Master of Arts in Liberal Studies	150	135	225	260	238	
Aits and Sciences	Master of Teaching in English	68	106	89	96	96	
	Master of Psychology		54	171	278	262	
Total		218	295	485	634	596	
	Degree Program						
Business	Master of Business Administration	597	709	868	812	889	
Total		597	709	868	812	889	
Information and	Degree Program						
Mathematical Sciences	Master of Teaching in Mathematics	56	72	81	78	85	
ociences	Master of Archival Studies		60	123	174	201	
Total		56	132	204	252	286	
	Degree Program						
Nursing	Master of Science in Nursing	111	169	147	157	197	
	RN-MSN					13	
Total		111	169	147	157	210	
	Master of Health Administration	287	283	432	442	595	
Total		287	283	432	442	595	

New Student Enrollment

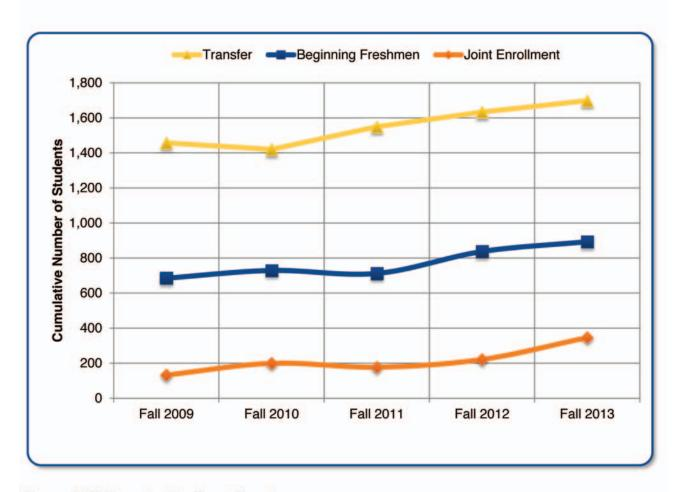
By Semester and Term

Term	FY 2010	FY 2011	FY 2012	FY 2013	FY 2014
Summer	595	581	602	519	505
Fall	1,542	1,535	1,699	1,779	1,836
Spring	852	804	768	755	683
Total	2,989	2,920	3,069	3,053	3,024



Fall Semesters

	Fall 2009	Fall 2010	Fall 2011	Fall 2012	Fall 2013
Joint Enrollment	132	199	177	221	346
Beginning Freshmen	553	530	535	616	547
Transfer	772	691	837	796	805
Graduate	69	71	114	104	112
Other	16	44	36	42	26
Total	1,542	1,535	1,699	1,779	1,836



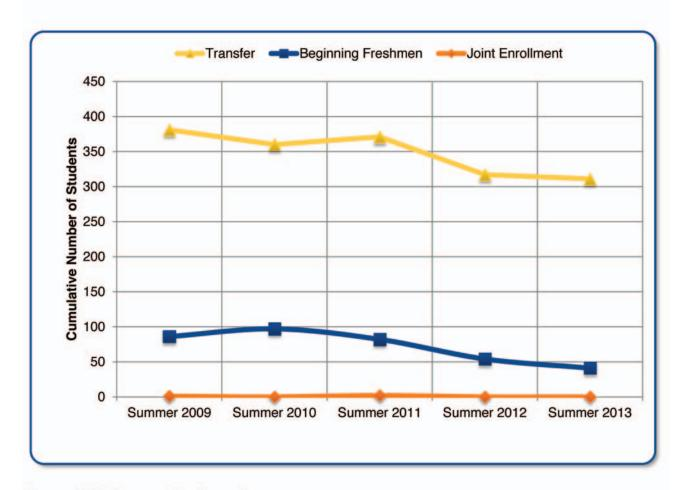
Spring Semesters

	Spring 2010	Spring 2011	Spring 2012	Spring 2013	Spring 2014
Joint Enrollment	27	30	17	18	22
Beginning Freshmen	164	190	156	159	118
Transfer	601	519	513	465	434
Graduate	44	45	46	77	81
Other	16	20	36	36	28
Total	852	804	768	755	683



Summer Semesters

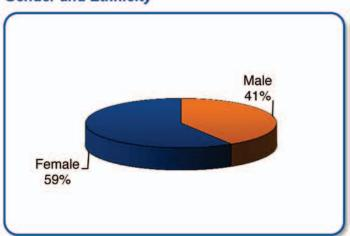
	Summer 2009	Summer 2010	Summer 2011	Summer 2012	Summer 2013
Joint Enrollment	1	0	2	0	0
Beginning Freshmen	85	97	80	54	41
Transfer	295	263	289	263	270
Graduate	14	49	18	13	24
Other	200	172	213	189	170
Total	595	581	602	519	505

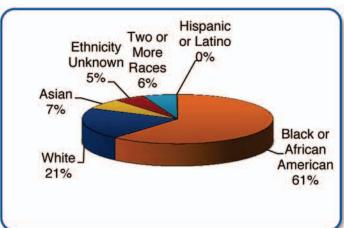


First-Time Full-Time Freshmen

Demographics

Gender and Ethnicity





Top Five Feeder High Schools

High School	Number of Students
Forest Park Senior High School	16
Mundy's Mill High School	14
Whitewater High School	13
Fayette County High School	13
Dutchtown High School	12

Top Five Majors

Major	Number of Students
Pre-BSN (Basic Licensure)	70
Pre-Business	64
Undeclared	61
Biology	45
Psychology & Human Services	32

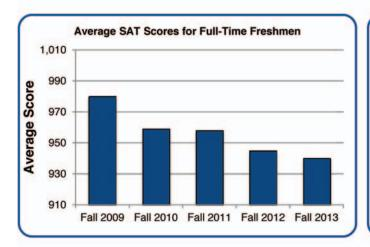
Top Ten Counties

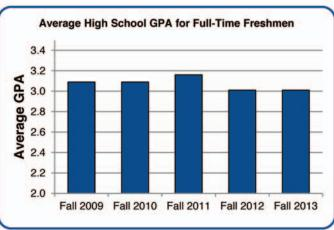
County	Number of Students
Clayton	100
Henry	84
Fayette	54
Fulton	48
DeKalb	44
Bibb	13
Gwinnett	11
Chatham	8
Coweta	7
Cobb	6

Source(s): USG Data Warehouse, Banner SIS

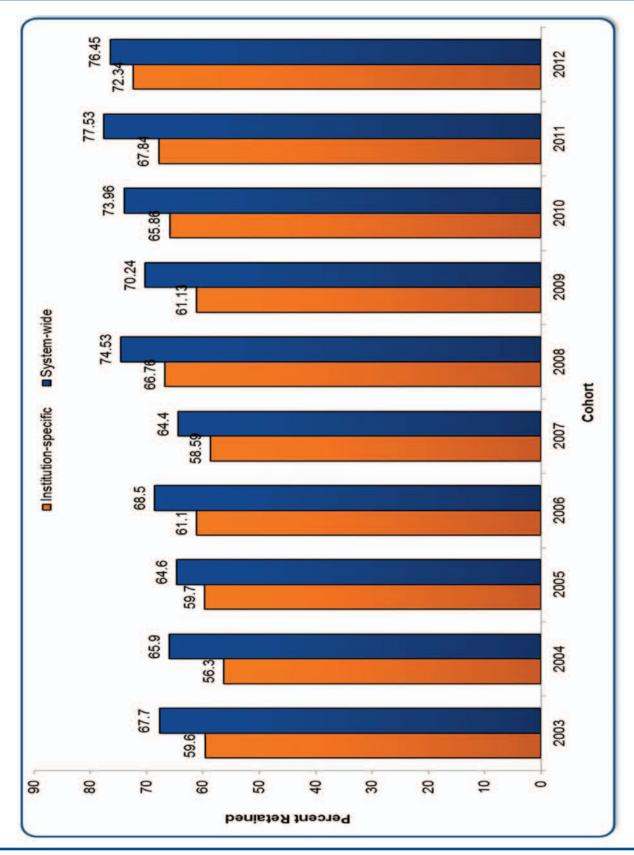
Test Scores and High School GPAs

	Fall 2009	Fall 2010	Fall 2011	Fall 2012	Fall 2013	
ACT Composite						
Number	136	161	178	219	214	
Average	19.8	19.9	19.6	19.5	19.8	
SAT Total						
Number	274	308	298	383	334	
Average	980	959	958	945	940	
High School GPA	10	1/1				
3.50-4.00	69	69	97	83	64	
3.00-3.49	123	135	125	151	147	
2.50-2.99	97	126	105	169	165	
2.00-2.49	26	21	22	56	39	
<2.00	1	0	0	0	0	
Total	316	351	349	459	415	
Average	3.09	3.09	3.16	3.01	3.01	

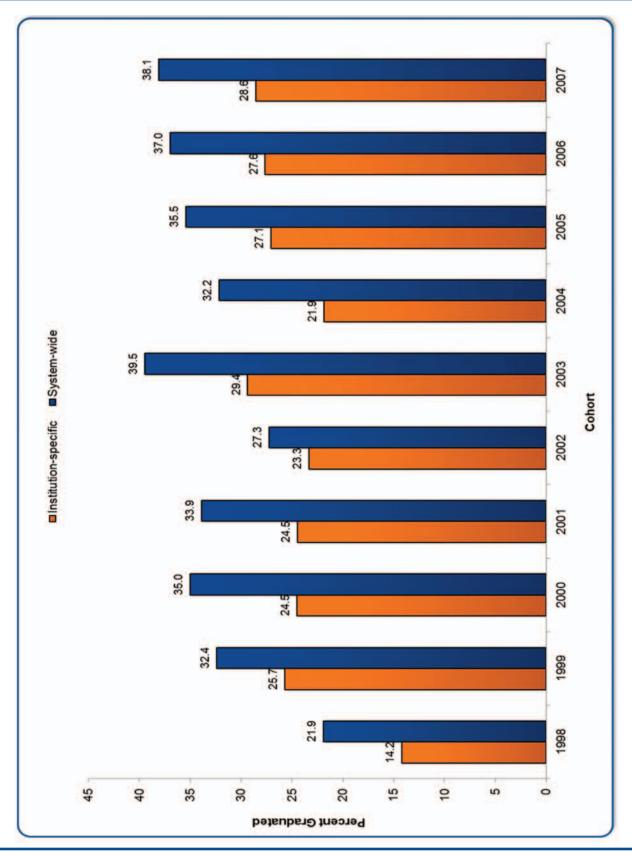




One Year Retention Rates



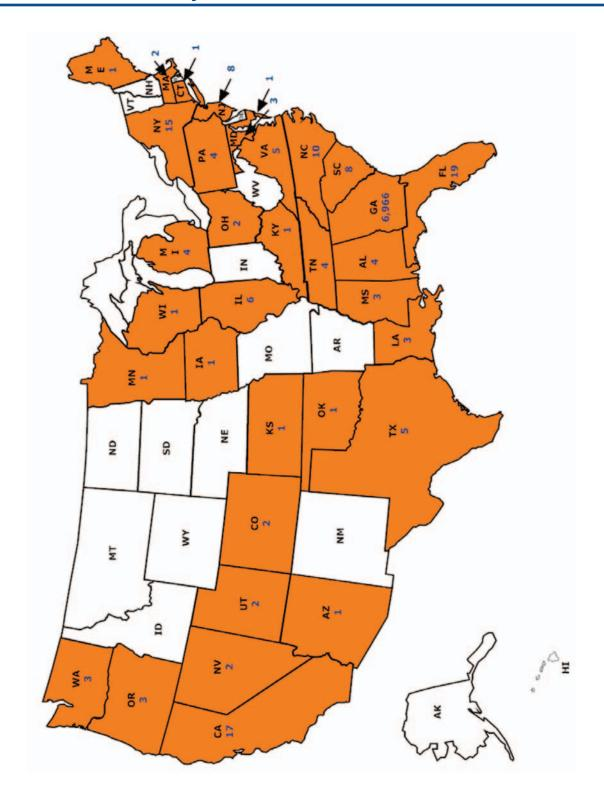
Six Year Bachelor's Degree Graduation Rates



Fall Enrollment by Georgia County

County	Fall 2009	Fall 2010	Fall 2011	Fall 2012	Fall 2013
Clayton	1,669	1,573	1,751	1,811	1,835
Henry	1,119	1,317	1,205	1,279	1,305
Fulton	757	853	856	855	836
Dekalb	745	741	835	785	787
Fayette	510	556	603	619	680
Rockdale	146	141	151	176	155
Coweta	116	150	116	123	129
Spalding	86	79	98	102	92
Gwinnett	120	144	181	195	193
Newton	65	99	109	117	125
Cobb	101	91	107	116	116
Other	477	432	654	672	720
Total Georgia Residents	5,911	6,176	6,666	6,850	6,973
Out-of-State	676	428	194	290	288
Total Enrollment	6,587	6,604	6,860	7,140	7,261

Source: USG Data Warehouse



Source: USG Data Warehouse

Fall Enrollment by Country of Origin

Country	Fall 2009	Fall 2010	Fall 2011	Fall 2012	Fall 2013
Canada	3	4	4	2	2
India	3	0	2	1	3
Kenya	3	3	2	3	3
Nigeria	6	4	3	1	3
Pakistan	2	1	0	1	3
South Africa	7	5	4	3	2
United Kingdom	11	9	9	11	15
Other	62	28	32	38	68
Total	97	54	56	60	99
Total Countries Represented	39	28	30	31	35



2012–13 Full-Time Instructional Faculty

Effective 5/23/2014

COLLEGE OF ARTS & SCIENCES

Dean

Nasser Momayezi, PhD, Professor, Tenured

Associate Dean

John G. Campbell, PhD, Professor, Tenured

Assistant Dean

R.B. Rosenburg, PhD, Professor, Tenured

English

Department Chair

Barbara Goodman, PhD, Professor, Tenured

Professors

Gwendolyn Jones-Harold, PhD, Tenured Gregory McNamara, PhD, Tenured

Associate Professors

Brigette Byrd, PhD, Tenured
Susan Copeland, PhD, Tenured
Mary Lamb, PhD, Tenured
Eugene Ngezem, PhD, Tenured
Kathryn J. Pratt Russell, PhD, Tenured
Patricia A. Smith, EdD, Tenured
Robert A. Vaughan, PhD
Assoc. Vice President, Academic Affairs

Assistant Professors

Cantice G. Green, PhD Sipai Klein, PhD Jennifer M. Parrott, PhD Robert R. Pfeiffer, PhD Amy D. Sanford, PhD

Lecturers

Benie Colvin, PhD Margaret W. Fletcher, PhD Stephen D. Mills, MA

Humanities

Department Chair

Edward Joe Johnson, PhD, Professor, Tenured

Professors

Ronald L. Jackson, PhD, Tenured Adam Tate, PhD, Tenured

Associate Professors

David Gilbert, PhD, Tenured Randall S. Gooden, PhD, Tenured Alexander Hall, PhD, Tenured Director, Honors Program Todd Janke, PhD, Tenured Kathryn W. Kemp, PhD, Tenured Marko Maunula, PhD, Tenured Dennis Miller, PhD, Tenured Christopher Ward, PhD, Tenured

Assistant Professors

Charles J. Elfer, Sr., PhD Andrew P. Kurt, PhD Maria Vickery, PhD Carol L. White, PhD

Lecturers

Emanuel J. Abston, PhD Benjamin L. Buckley, PhD Aaron A. Dopf, PhD Roberto E. Gibraltarik, PhD Sanjay Lal, PhD

Interdisciplinary Studies

Department Chair

LaJuan E. Simpson, PhD, Associate Professor, Tenured

Associate Professors

Christie H. Burton, EdD, Tenured Thomas Garsombke, PhD

Assistant Professors

Xueyu Cheng, PhD Shannon M. Cochran, PhD

Natural Sciences

Department Chair

Michelle Furlong, PhD, Professor, Tenured

Professors

James R. Braun, PhD, Tenured Stephen C. Burnett, PhD, Tenured Thomas Eaves, EdD, Tenured Jacqueline A. Jordan, PhD, Tenured Tatiana A. Krivosheev, PhD, Tenured Patricia Todebush, PhD, Tenured

Associate Professors

Augustine Agyeman, PhD, Tenured Jere Ann Boudell, PhD, Tenured Caroline E. Clower, PhD, Tenured J. Yvette Gardner, PhD, Tenured Susan F. Hornbuckle, PhD, Tenured Christopher H. Kodani, PhD, Tenured Paul Melvin, PhD, Tenured Barbara Muslof, PhD, Tenured

Assistant Professors (cont.)

Le'Brian Patrick, MA

Lecturers

Ebony Z. Gibson, MA Vangela C. Humphries, MA Bryan LeBrecque, MBA

Associate Professors (cont.)

Francine Norflus, PhD, Tenured Richard Singiser, PhD, Tenured

Assistant Professors

Bram Seth Boroson, PhD Jonathan Lyon, PhD Joshua M. Parker, PhD

Senior Lecturer

Renee E. McFarlane, MS

Lecturers

Diane E. Day, PhD Michael P. Kirberger, PhD Nikki T. Sawyer, ABD Nicole L. Strong, PhD

Psychology

Department Chair

Donna W. McCarty, PhD, Professor, Tenured

Professors

Catherine G. Deering, PhD, Tenured Antoinette R. Miller, PhD, Tenured

Associate Professors

Eric M. Bridges, PhD, Tenured Deborah F. Deckner, PhD, Tenured Erica J. Gannon, PhD, Tenured Brian Goldman, PhD, Tenured Samuel J. Maddox, PhD, Tenured Mario Norman, PhD, Tenured J. Celeste Walley-Jean, PhD, Tenured

Assistant Professors

Pearl S. Chang, PhD Mark Daddona, PhD Assoc. Vice President, Enrollment Management and Student Success Pinar Gurkas, PhD Charlie L. Harris, PhD Eckart Werther, PhD

Lecturer

Nichelle Gause, MA

Social Sciences

Department Chair

A. Rafik Mohamed, PhD, Associate Professor, Tenured

Professors

Rodger Bates, PhD, Professor, Tenured
Kevin P. Demmitt, PhD, Tenured
Interim Provost and Vice President of Academic Affairs

Associate Professors

Augustine Ayuk, PhD, Tenured Matthew S. Cornick, JD, Tenured Joseph Corrado, PhD, Tenured Erman Khan, PhD, Tenured Mara A. Mooney, JD, Tenured Sheryne M. Southard, JD, Tenured Karen B. Young, PhD, Tenured

Assistant Professors

Jason Davis, PhD Lisa Holland-Davis, PhD Joshua R. Meddaugh, PhD Anastasia Tosouni, PhD

Lecturers

Teri D. Fields, JD Taralynn C. Keese, MSW Lawrence K. Menter, JD

Instructors

Andrea Allen, MS David Pena, MA

Teacher Education

Department Chair

Ruth Caillouet, PhD, Associate Professor

Professor

Mary Hollowell, PhD, Tenured

Associate Professor

Shayla Mitchell, PhD, Tenured Winifred C. Nweke, PhD Mari Ann Roberts, PhD

Assistant Professors

Dennis Attick, PhD Erica K. Dotson, PhD

Lecturers

Beverly Ann Garner, MEd Shirley T. Mills, EdS

Visual and Performing Arts

Department Chair

Susan Tusing, PhD, Associate Professor, Tenured

Professors

Thomas J. Hynes, Jr., PhD, Tenured President Michiko Otaki, DMA, Tenured Kurt-Alexander N. Zeller, DMA, Tenured

Associate Professors

Virginia A. Bonner, PhD, Tenured Alan R. Clark, PhD, Tenured Mark May, PhD, Tenured Steven A. Spence, PhD, Tenured Shontelle Thrash, MFA, Tenured Alan Caomin Xie, MFA, Tenured

Assistant Professors

Richard E. Bell, DMA
Jonathan Mark Harris, MFA
Adam S. Howarth, MFA
Christina Howell, PhD
Kathleen M. Kelly, MFA
Susan L. McFarlane-Alvarez, PhD
Philip F. Moody, DMA
Mark J. Watson, PhD
Shawn D. Young, PhD

COLLEGE OF BUSINESS

Dean

Michael H. Deis, EdD, Professor, Tenured, Interim

Associate Dean

Louis F. Jourdan, PhD, Tenured

Professors

Khamis M. Bilbeisi, PhD
Diane Fulton, PhD, Tenured
James Keebler, PhD
Chen-Miao Lin, PhD
Gary L. May, PhD, Tenured
George E. Nakos, DBA, Tenured
Canchepura Narayanaswamy, PhD, Tenured
Adel Novin, PhD, Tenured
Alphonoso Ogbuehi, PhD, Tenured

Associate Professors

Scott Butterfield, PhD, Tenured Nikki M. Finlay, PhD, Tenured David Furman, PhD, Tenured Craig Hill, PhD, Tenured Reza Kheirandish, PhD, Tenured

Associate Professors (cont.)

Judith Ogden, JD, Tenured Louis Orchard, PhD, Tenured Margaret Thompson, PhD, Tenured Anita Whiting, PhD, Tenured

Assistant Professors

Ali Dadpay, PhD Leon C. Prieto, PhD

Senior Lecturer

John Mascaritolo, MBA

Lecturers

Ronald Dulaney, MBA Dustin Micah Grant, MA Gay Solomon, MA

COLLEGE OF HEALTH

Dean

Lisa W. Eichelberger, DSN, Professor, Tenured

School of Nursing

Department Chair

Betty Glenn Lane, PhD, Professor, Tenured

Professors

Sue Ellen Odom, DSN, Tenured

Associate Professors

Susan A. Ashford, PhD Jennell P. Charles, PhD, Tenured Lynn Stover, DSN

Assistant Professors

Katrina R. Barnes, MS Debra J. Cody, PhD Victoria Foster, PhD Barbara Lofton, PhD Misi Grace Nteff, DNP Sharon Jane Shaw, MS Lisa Smiley, MSN

Assistant Professors (cont.)

Charolette E. Swint, DNP Deonna Tanner, MSN Mary C. Thompson, PhD Isadora E. Weir, MN

Instructors

Jennie S. Bergen, MSN Nancy Capponi, MSN Elicia S. Collins, MSN Han Ngoc Dong, MSN Emily Kilburg, MSN Judith Ruvalcaba, MSN Celeste C. Surreira, MS Dina Swearngin, MSN Keri Varner, MSN Barbara A. Wiggs, MSN

Dental Hygiene

Department Chair

Gail Barnes, Professor, PhD, Tenured

Associate Professor

Ximena Zornosa, DMD, Tenured

Assistant Professor

Lois C. Manning-Burke, MHE

Instructor

Joanna Harris, MS

Health Care Management

Department Chair

Peter G. Fitzpatrick, EdD, Professor, Tenured

Professors

Thomas McIlwain, PhD

Associate Professor

Ronald Fuqua, PhD, Tenured Scott Stegall, PhD

Assistant Professors

Maria K. Butler, MPH Michael E. Dalmat, PhD Kendolyn Smith, DPh Meri Stegall, PhD

Senior Lecturer

Deborah M. Gritzmacher, RN, MS

Lecturers

Jocelyn L. Steward, MS Latrina Walden, MHA

Health and Fitness Management

Associate Professor

Melaine Poudevigne, PhD, Tenured

Assistant Professor

Chris Pitsikoulis, EdD

COLLEGE OF INFORMATION AND MATHEMATICAL SCIENCES

Dean

Lila Roberts, PhD, Professor, Tenured

Information Technology

Department Chair

Byron A. Jeff, PhD, Associate Professor, Tenured, Interim

Professors

Shakil Aktar, PhD, Tenured Muhammad Rahman, PhD, Tenured

Associate Professor

Junfeng Qu, PhD, Tenured

Assistant Professors

Jeanette Allen, PhD Ken D. Nguyen, PhD

Senior Lecturers

Larry D. Booth, MS John S. Burningham, DIT

Lecturers

Sandra Jones, MA Dalanski Robinson, MS

Mathematics

Department Chair

Anthony Giovannitti, PhD, Professor, Tenured

Professors

Weihu Hong, PhD, Tenured Linda E. Nash, PhD, Tenured

Associate Professors

Christian Barrientos, PhD, Tenured Michael Dancs, PhD Elliot Krop, PhD, Tenured Catherine A. Matos, PhD, Tenured Kelli Nipper, PhD, Tenured Christopher Raridan, PhD, Tenured David B. Williams, PhD, Tenured

Assistant Professors

Scott M. Bailey, PhD Keith Driscoll, PhD Tamara Pearson, PhD Anthony Stinson, PhD

Lecturers

Bille May, MAT Jennifer Harris, MAT Aaron A. Rafter, MAT Jelinda Spotorno, MS Patrick Taylor, PhD

Archival Studies

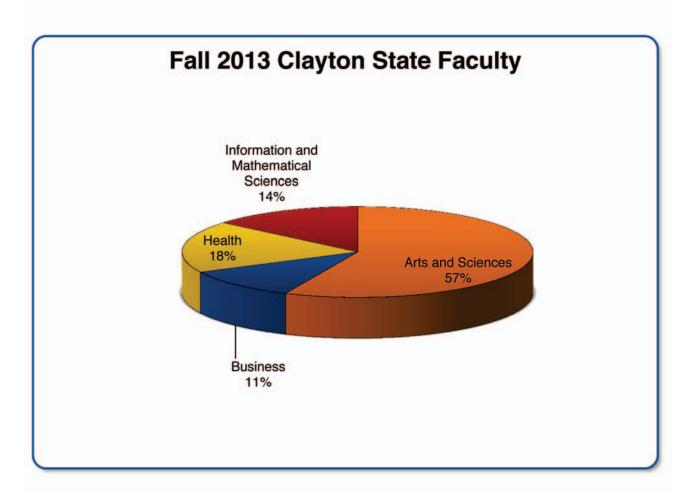
Associate Professors

Richard Pearce Moses, MS Seth Shaw, MS

Fall 2013 Full-Time Instructional Faculty

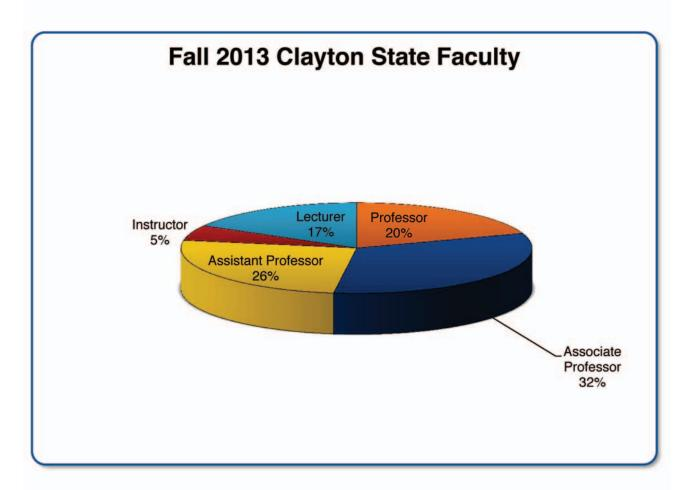
By College

College/School	Total Faculty	% Tenured	% Female	% Male	% Minority	
Arts and Sciences	135	54.8	50.4	49.6	31.9	
Business	26	73.1	26.9	73.1	30.8	
Health	44	20.5	86.4	13.6	22.7	
Information and Mathematical Sciences	33	42.4	30.3	69.7	36.4	
Total	238	48.7	51.7	48.3	30.7	



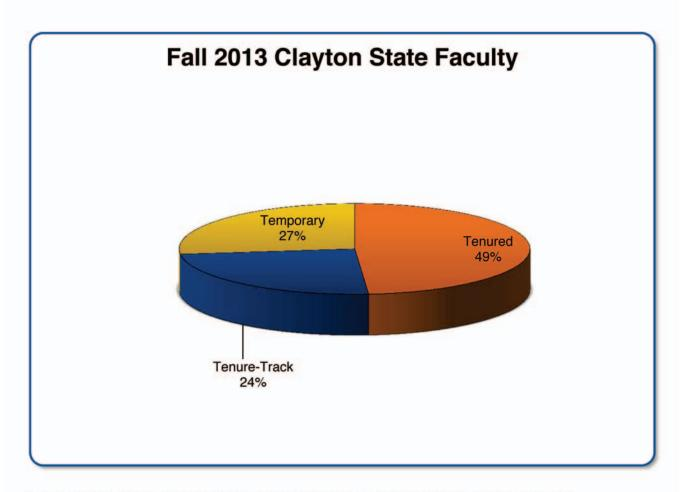
By Rank

College/School	Professor		Associate Professor		Assistant Professor		Instructor		Lecturer		Total	
	#	%	#	%	#	%	#	%	#	%	#	%
Arts & Sciences	26	19.3	50	37.0	34	25.2	2	1.5	23	17.0	135	56.7
Business	11	42.3	9	34.6	2	7.7	0	0.0	4	15.4	26	10.9
Health	4	9.1	9	20.5	17	38.6	11	25.0	3	6.8	44	18.5
Information and Mathematical Sciences	6	18.2	9	27.3	8	24.2	0	0.0	10	30.3	33	13.9
Total	47	19.7	77	32.4	61	25.6	13	5.5	40	16.8	238	100.0



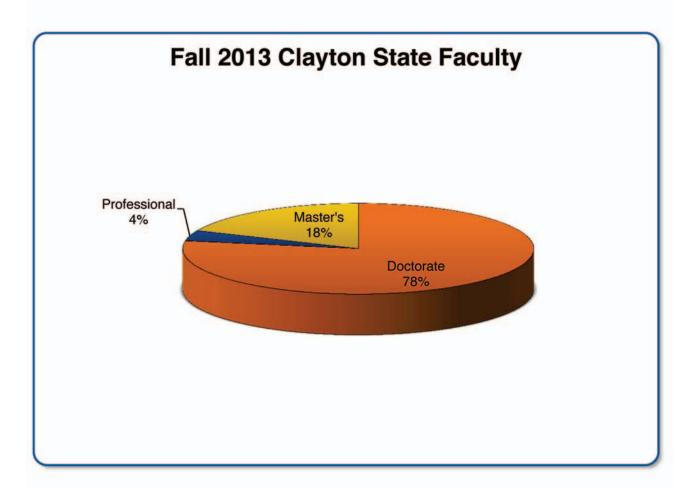
By Tenure Status

College/School	Tenured		Tenure-Track		Temporary		Total	
Transport of the Control of the Cont	#	%	#	%	#	%	#	%
Arts and Sciences	74	54.8	37	27.4	24	17.8	135	56.7
Business	19	73.1	2	7.7	5	19.2	26	10.9
Health	9	20.5	11	25.0	24	54.5	44	18.5
Information and Mathematical Sciences	14	42.4	8	24.2	11	33.3	33	13.9
Total	116	48.7	58	24.4	64	26.9	238	100.0



By Highest Degree

College/School	Doctorate	Professional	Master's	Total
Arts and Sciences	117	6	12	135
Business	22	0	4	26
Health	23	1	20	44
Information and Mathematical Sciences	23	2	8	33
Total	185	9	44	238



Source: Office of the Provost & Vice President for Academic Affairs, Clayton State University

2012-13 Graduate Faculty

Robert A. Vaughan, Associate Vice President for Academic Affairs and Dean, School of Graduate Studies

Graduate Program Directors

R.B. Rosenburg, Master of Arts in Liberal Studies Richard Pearce-Moses, Master of Archival Studies Mari Ann Roberts, Master of Arts in Teaching Patricia A. Smith, Master of Arts in Teaching English Linda E. Nash, Master of Arts in Teaching Mathematics Ali Dadpay, Master of Business Administration Dennis G. Attick, Master of Education in Teacher Leadership

Thomas McIlwain, Master of Health Administration Victoria Foster, Master of Science in Nursing Deborah F. Deckner, Master of Science in Psychology

Graduate Faculty

Susan A. Ashford Scott Bailey Ronald S. Barden Rodger A. Bates Khamis Bilbeisi Virginia Bonner Jere A. Boudell Eric M. Bridges Benjamin L. Buckley Stephen C. Burnett Scott Butterfield Brigitte F. Byrd John G. Campbell Pearl S. Chang Jennell Charles A. Randall Clark Shannon M. Cochran Debra J. Cody Susan C. Copeland Joseph Andrew Corrado Michael Dalmat Michael Dancs Catherine Deering

Catherine Deering
Michael H. Deis
Erica K. Dotson
Thomas Eaves
Lisa Wright Eichelberger
Nikki M. Finlay

Peter G. Fitzpatrick
Victoria Foster
Samantha R. Fowler
Diane J. Fulton
Ronald M. Fuqua
Michelle A. Furlong
David Furman
Erica J. Gannon

David Gilbert Anthony Giovannitti Brian M. Goldman Barbara Goodman Pinar Gurkas Alexander Hall

Gwendolyn Jones-Harold

Charlie L. Harris Craig A. Hill

Lisa D. Holland-Davis
Mary Nix Hollowell
Weihu Hong
Ronald L. Jackson
Edward Joe Johnson
Louis F. Jourdan
James S. Keebler
Emran W. Khan
Reza Kheirandish
Sipai Klein
Elliot J. Krop

Betty Glenn Lane Chen-Miao Lin Samuel J. Maddox Sean Mattie Marko Maunula Gary L. May Donna W. McCarty

Mary R. Lamb

Gregory V. McNamara Lawrence Menter Antoinette R. Miller Shayla L. Mitchell A. Rafik Mohamed Nasser Momayezi George E. Nakos C.R. Narayanaswamy Eugene Ngezem
Ken D. Nguyen
Kelli L. Nipper
Francine N. Norflus
Mario V. Norman
Adel M. Novin
M. Grace Nteff
Sue Ellen Odom

Judith Ogden

Louis (Lou) Xavier Orchard

Melanie Poudevigne

Alphonso O. Ogbuehi

Junfeng Qu

Christopher P. Raridan

Lila F. Roberts

Kathryn J. Pratt Russell LaJuan E. Simpson Steven A. Spence Michiel Scott Stegall Anthony B. Stinson

Lynn Stover

Terri Williams Summers

Charlotte Swint Deonna Tanner Adam Tate

Margaret A. Thompson Patricia Todebush Susan Tusing

J. Celeste Walley-Jean Susan A. Walsh Christopher J. Ward Anita H. Whiting David B. Williams Beverly Wright Shawn Young

Source: School of Graduate Studies, Clayton State University

2013-14 Instructional Faculty Committee Memberships

Faculty Senate

Scott Butterfield Kathryn Kemp Christopher Pitsikoulis
Jennell Charles John Mascaritolo Muhammad Rahman
Randall Gooden Catherine Matos Christopher Raridan
Todd Janke Barbara Musolf J. Celeste Walley-Jean
James Keebler Ken Nguyen Ximena Zornosa

Undergraduate Curriculum Committee

(Subcouncil of Faculty Senate)

Augustine AyukSandra JonesGeorge NakosScott BaileyKathryn KempLeon PrietoChristian BarrientosMary LambDina SwearnginRandall GoodenLois Manning-BurkeDeonna TannerCharlie HarrisMara MooneyDavid Williams

Academic Policy Committee

(Subcouncil of Faculty Senate)

Scott Butterfield Lisa Holland-Davis
Debra Cody John Mascaritolo
Keith Driscoll Christopher Pitsikoulis

Pinar Gurkas

Susan Hornbuckle

Faculty Affairs Committee

(Subcommittee of the Provost's Office)

Caroline Clower Leon Prieto

Victoria Foster Muhammad Rahman Emran Khan J. Celeste Walley-Jean

Richard Pearce-Moses

Student Affairs Committee

(Subcommittee of the Provost's Office)

Augustine Ayuk Dennis Miller
Scott Bailey Ken Nguyen
Khamis Bilbeisi Charlotte Swint

Todd Janke

University Promotions and Tenure Committee

Rodger Bates George Nakos James Braun Michiko Otaki

Stephen Burnett Muhammad Rahman

Faculty Development Committee

(Subcommittee of the Provost's Office)

Nancy Capponi Jill Lane
Micheal Dancs Dennis Miller

Reza Kherandish

Honor Program Council

Keith Driscoll

Diane Fulton

David Gilbert

Alexander Hall

Judith Ruvalcaba

Maria Vickery

Graduate Council

Deborah Deckner

(Subcommittee of the Provost's Office)

Susan Ashford Craig Hill Richard Pearce-Moses
Jennell Charles Elliott Krop Christopher Raridan
Susan Copeland Betty Lane Mari Roberts
Ali Dadpay Thomas McIlwain R.B. Rosenburg

Linda Nash

Institutional Review Board

(Subcommittee of the Provost's Office)

Jennell CharlesCraig HillJoshua ParkerErica DotsonJill LaneJunfeng QuKeith DriscollLawrence MenterSusan Walsh

Misi Grace Nteff Francine Norflus

University Faculty Smith Award Committee

(Subcommittee of the Provost's Office)

Victoria Foster Louis Orchard Erica Gannon Seth Shaw

Source: Office of the Provost & Vice President for Academic Affairs, Clayton State University

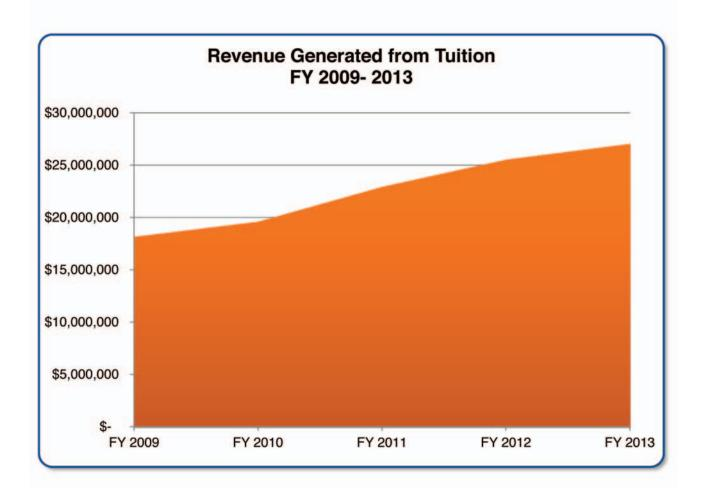
Patricia Smith



Tuition Revenue

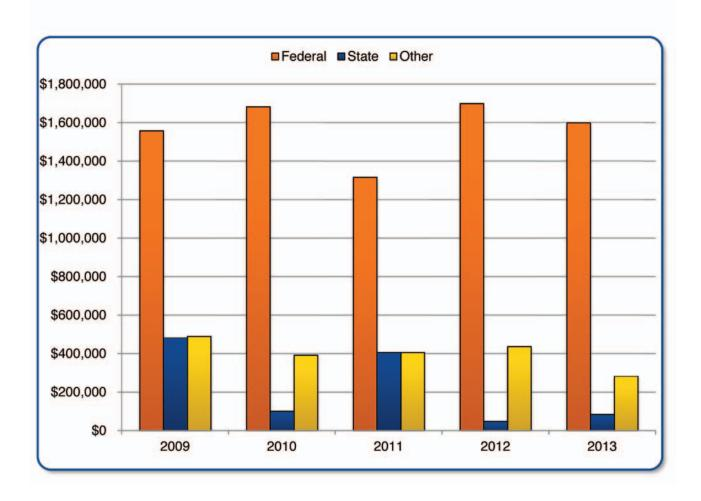
FY 2008 - 2013

Fiscal Year	Revenue
2009	\$18,171,895
2010	\$19,615,429
2011	\$22,945,975
2012	\$25,539,502
2013	\$27,046,979



Grants & Contracts by Type

	2009	2010	2011	2012	2013
Federal	\$1,559,289	\$1,682,656	\$1,317,854	\$1,699,610	\$1,598,746
State	\$482,820	\$101,968	\$405,746	\$47,607	\$83,684
Other	\$490,965	\$393,895	\$407,221	\$438,290	\$283,036
Total	\$2,535,083	\$2,178,520	\$2,130,821	\$2,185,507	\$1,965,466



Education and General Fund Expenditures by Function

Function of Expenditures	FY 2009	6	FY 2010	0	FY 2011	_	FY 2012	2	FY 2013	3
		%		%		%		%		%
Instruction	\$25,037,329	47%	\$27,218,900	45%	\$29,006,935	47%	\$32,628,765	23%	\$31,029,101	20%
Research	\$20,634	%0	\$9,869	%0	\$13,689	%0	\$8,788	%0	\$55,716	%0
Public Service	\$730,819	1%	\$869,790	1%	\$848,903	1%	\$844,641	1%	\$965,261	2%
Academic Support	\$8,521,498	16%	\$9,144,834	15%	\$10,501,386	17%	\$11,014,258	18%	\$11,593,336	19%
Student Services	\$5,818,111	11%	\$7,184,941	12%	\$8,319,435	14%	\$7,556,589	12%	\$8,640,899	14%
Institutional Support	\$8,013,033	15%	\$8,332,433	14%	\$9,155,955	15%	\$9,331,134	15%	\$10,017,301	16%
Operation & Maint. of Plant	\$5,373,202	10%	\$7,185,535	12%	\$10,550,730	17%	*		*	
Unallocated Expenses	0\$	%0	\$0	%0	0\$	%0	\$0	%0	0\$	%0
Total	\$53,514,626	100%	\$59,946,302	100%	\$68,397,033	111%	\$61,384,175	100%	\$62,301,614	100%

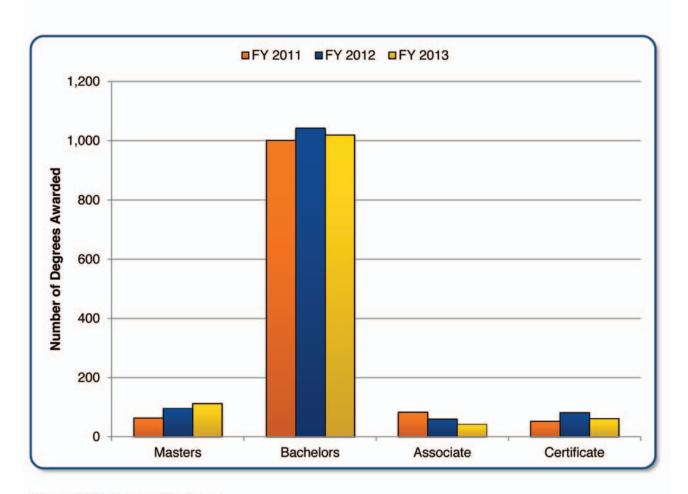
 * Due to recent IPEDS reporting changes, the Operation & Maint. of Plant Expenditure for FY 2012 is allocated between other functions



FY 2011 – 2013 Degrees Conferred

Total Degrees Conferred by Degree Level

	FY 2011	FY 2012	FY 2013
Masters	64	97	113
Bachelors	1,001	1,042	1,020
Associate	84	60	43
Certificate	53	82	62
Total Degrees	1,202	1,281	1,238



Source: USG Degrees Conferred

Degrees Conferred by College and Major

College of Arts & Sciences

	FY 2011	FY 2012	FY 2013
 Masters			
Liberal Studies (MA)	8	3	17
Teaching English (MAT)	6	4	6
Teaching Mathematics (MAT)	3	5	4
Psychology (MS)	_	_	3
Total Masters Degrees	17	12	30
Bachelors			
Middle Level Education (BA)	48	43	26
Integrative Studies (BS)	153	154	121
Music (BA; BM)	6	5	9
Biology (BS)	31	39	38
Communication & Media Studies (BA)	9	19	20
Psychology (BS)	120	120	133
History (BA)	11	17	16
Criminal Justice (BS)	48	38	44
Political Science (BS)	20	20	14
English (BA)	13	19	25
Theatre (BA)	9	4	8
Sociology (BS)	14	13	9
Administrative Mgmt (BAS)	37	37	42
Technology Mgmt (BAS)	24	36	25
Legal Studies (BS; BSPS)	2	15	13
Chemistry (BS)		2	5
Philosophy (BA)			4
Total Bachelors Degrees	545	581	552
Associates			
Associate of Arts; Core Curriculum (AACC; ASCC)	27	25	16
Marketing and Merchandising (AASMMT)	3		
Paralegal Studies (AASPS)	9	9	18
Medical Assisting (AAS)	4		
Office Administration (AASOA)	9	5	
Total Associates Degrees	52	39	34
Certificate			
Marketing and Merchandising			
Paralegal Studies	44	73	56
Medical Assisting	2		
Office Technology/Assistant	1	2	
Total Certificates	47	75	56
Total Degrees	661	707	672

College of Business

	FY 2011	FY 2012	FY 2013
Masters			
General Business (MBA)	38	58	60
Total Masters Degrees	38	58	60
Bachelors			
General Business (BBA)	21	19	11
Management (BBA)	59	59	53
Accounting (BBA)	37	41	31
Business Marketing and Marketing Management (BBA)	26	19	23
Logistics and Supply Chain Management (BBA)	15	23	23
Total Bachelors Degrees	158	161	141
Total Degrees	196	219	201

College of Health

	FY 2011	FY 2012	FY 2013
Masters			
Nursing (MSN)	2	5	7
Health Administration (MHA)	5	21	16
Total Masters Degrees	7	26	23
Bachelors			
Nursing (BSN; BSNC)	125	115	129
Dental Hygiene (BSDH)	25	26	29
Health Care Management (BS)	105	113	115
Health Fitness Management (BS)	6	11	15
Total Bachelors Degrees	261	265	288
Total Degrees	268	291	311

College of Information and Mathematical Sciences

	FY 2011	FY 2012	FY 2013
Masters			
Archival Studies (MAS)	2	1	0
Total Masters Degrees	2	1	0
Bachelors			
Information Technology (BIT; BSIT)	30	26	25
Computer Science (BS)			6
Mathematics (MS)	7	9	8
Total Bachelors Degrees	37	35	39
Associates			
Information Technology (AASIT)	22	13	3
Computer Networking Technology (AAS)	10	8	6
Total Associates Degrees	32	21	9
Certificate			
Computer Network Technician	6	7	6
Total Certificates	6	7	6
Total Degrees	77	64	54

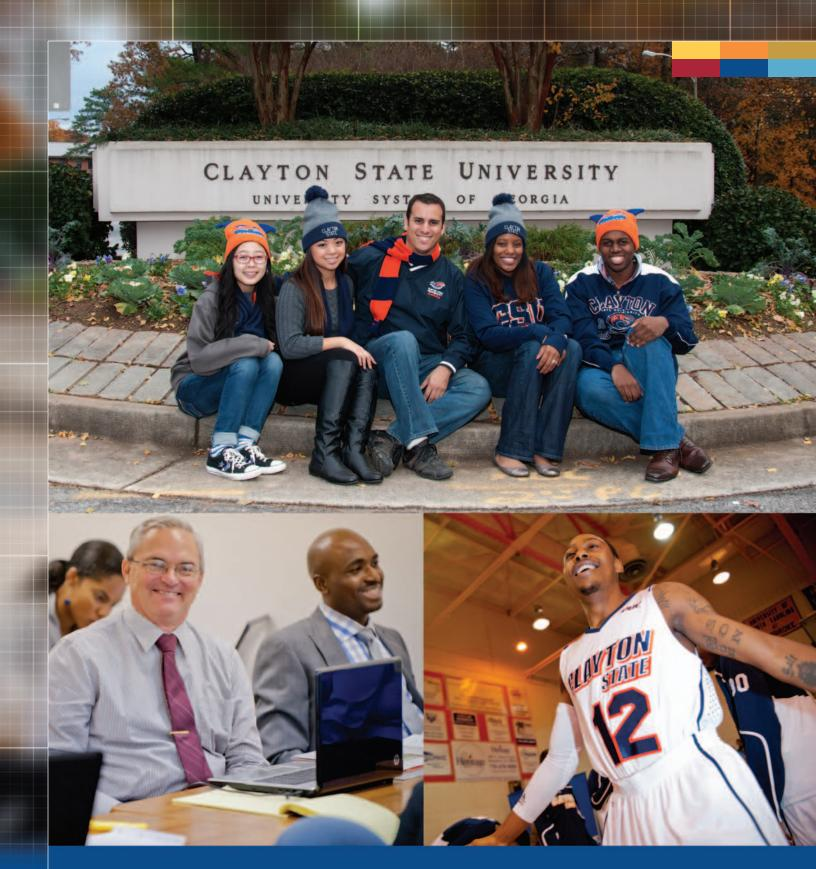
Survey of Graduating Students

In the spring of 2008, Clayton State began an annual survey of its Bachelors, Associates, and Certificate recipients. The data collected from this survey provides useful information about these students during their time at the University and their plans for the future. The following table is a summary of these findings:

	Spring 2010	Spring 2011	Spring 2012	Spring 2013	Spring 2014
# of Respondents	444	437	415	157	150
Age					
Under 21	0.5%	0.7%	1.2%	0.6%	1.3%
21-25	51.1%	39.8%	43.9%	38.9%	48.0%
26-35	29.3%	34.1%	33.3%	30.6%	20.0%
36-55	17.6%	24.0%	20.7%	25.5%	28.7%
Over 55	1.6%	1.4%	1.0%	3.8%	1.3%
Marital Status					
Married	25.0%	31.6%	24.1%	28.0%	33.3%
Single	73.6%	67.0%	73.3%	70.7%	66.0%
Gender					
Male	24.3%	26.5%	22.7%	26.8%	24.0%
Female	71.4%	70.5%	75.9%	72.6%	75.3%
Ethnicity					
Hispanic or Latino Origin	5.0%	3.9%	5.5%	3.8%	2.7%
Race					
White	27.3%	21.5%	20.2%	22.3%	28.0%
Black or African American	57.4%	65.0%	61.7%	60.5%	55.3%
Asian	7.7%	4.1%	5.5%	5.1%	3.3%
Native Hawaiian or Other Pacific Islander	0.9%				
Degree Type					
Bachelor's	94.4%	87.6%	98.3%	90.4%	88.7%
Associates	1.1%	2.1%	1.7%	1.9%	2.7%
Attended school					
as a first generation college student	25.5%	19.9%	23.9%	25.5%	25.3%
only at Clayton State	30.6%	30.0%	24.3%	22.9%	26.0%
as a full-time student	88.1%	83.8%	85.3%	79.6%	82.0%
during the					
daytime	50.0%	50.6%	45.3%	42.7%	44.0%
evening	20.7%	20.8%	24.1%	26.1%	23.3%
Financial Aid					
Received financial aid while attending Clayton State	87.8%	89.0%	94.0%	93.6%	93.3%
Completed a degree in					
4 years or less (Associates)	31.8%	37.3%	35.4%	28.7%	30.7%
6 years of less (Bachelor's)	79.3%	81.0%	83.9%	75.2%	74.7%

	Spring 2010	Spring 2011	Spring 2012	Spring 2013	Spring 2014
Employed during school					
In a job related to Clayton State major	25.2%	24.7%	23.4%	21.7%	26.0%
Off-Campus					
Full-Time	33.6%	39.8%	39.3%	31.8%	34.7%
Part-Time	37.2%	34.3%	29.2%	20.4%	26.0%
On-Campus					
Full-Time	2.3%	1.4%	1.9%	2.5%	2.0%
Part-Time	6.5%	4.6%	6.7%	12.1%	7.3%
After completing their degree plan to	17.00	04.704	10.40/	0.00/	10.00/
Continue working in current job	17.3%	21.5%	16.4%	9.6%	16.0%
Work at a new job	34.7%	38.0%	30.6%	35.0%	40.7%
Look for a new job	27.3%	27.5%	32.5%	33.8%	25.3%
Continue their education	6.00/	E 00/	4.00/	0.00/	6.70/
Additional courses or specialized training Another bachelor's degree or certificate	6.3%	5.9% 6.4%	4.8%	8.3%	6.7% 4.0%
Masters Degree	4.5% 59.5%	55.4%	3.6% 60.5%	1.3% 55.4%	48.7%
Doctoral Degree	18.7%	18.8%	21.4%	21.7%	18.7%
#1 reason for choosing Clayton State	10.7 /8	10.0 /6	21.4/0	21.7 /0	10.7 /6
Nearby Location	55.4%	56.3%	51.6%	36.9%	34.7%
Low cost of attending	11.3%	12.4%	14.2%	12.1%	12.7%
Good academic reputation	7.7%	9.8%	7.5%	7.6%	8.7%
Good faculty	0.9%	1.1%	1.7%	1.3%	0.7%
Liked the social atmosphere	0.5%	1.4%	/ 5	0.6%	011.70
Unable to attend first choice school	1.8%	0.7%	3.4%	1.9%	0.7%
Offered the program I wanted	10.1%	7.3%	10.8%	21.0%	20.0%
Liked the size of the college	2.0%	3.2%	2.4%	5.7%	2.7%
Advice of parents or relatives/friends	3.4%	1.4%	2.2%	2.5%	2.7%
Advice of high school staff		0.2%		0.0%	
Wanted to be with friends		0.2%	0.2%	0.0%	
Able to maintain employment	0.5%	0.5%	1.0%	0.6%	4.0%
Offered financial support	0.9%	0.9%	1.2%	1.9%	3.3%
Satisfaction					
Intellectual Growth	89.6%	90.4%	90.8%	78.3%	84.7%
Personal growth	85.1%	84.9%	86.5%	73.9%	81.3%
Acquiring knowledge and skills applicable to a specific job or type of work	79.5%	75.3%	76.9%	68.8%	74.0%
Acquiring the background for further education in some professional, scientific, or scholarly field	82.2%	84.4%	83.1%	71.3%	75.3%
Gaining a broad general education about different fields of knowledge	84.2%	82.4%	79.0%	74.5%	75.3%
Gaining a range of information that may be relevant to a career	88.1%	87.6%	87.7%	73.9%	80.0%
Developing an understanding and enjoyment of art, music and drama	56.8%	52.2%	48.7%	47.8%	51.3%

	Spring 2010	Spring 2011	Spring 2012	Spring 2013	Spring 2014
Broadening acquaintance with and enjoyment of literature	62.6%	54.7%	54.0%	54.8%	63.3%
Writing clearly and effectively	85.1%	80.5%	79.0%	74.5%	80.0%
Learning to use computers	72.5%	66.8%	63.1%	60.5%	66.7%
Becoming aware of different philosophies, cultures and ways of life	75.7%	74.1%	71.3%	68.8%	73.3%
Instruction in chose major	90.8%	87.9%	87.0%	77.7%	80.0%
Faculty-student interaction	87.6%	83.8%	82.9%	76.4%	80.0%
Overall instruction	88.3%	87.9%	86.0%	78.3%	80.0%
Academic advising	74.5%	75.3%	75.9%	68.8%	68.7%
Career guidance and counseling	64.9%	66.4%	64.8%	60.5%	63.3%
Student services	70.9%	71.9%	69.9%	64.3%	68.0%
Food service on campus	51.1%	49.4%	46.5%	45.9%	48.7%
Financial aid services	76.8%	73.2%	71.6%	66.9%	71.3%
Academic support services (e/g. math, reading, and writing labs, tutorial support and remedial courses)	69.6%	68.9%	67.5%	68.8%	62.0%
Registration process	86.5%	83.8%	81.9%	77.1%	77.3%
Campus sponsored recreation activities	62.6%	61.8%	58.3%	64.3%	59.3%
Library services	73.4%	74.6%	70.4%	75.2%	70.7%
Present attitude toward Associate/Bachelor's Degree major	90.1%	87.9%	89.9%	77.1%	82.0%
Overall collegiate experience at Clayton State	87.8%	88.3%	87.0%	73.2%	82.7%



Clayton State University 2000 Clayton State Boulevard Morrow, Georgia 30260

www.clayton.edu