

# Clayton State University Factbook 2015 - 2016



#### **Preface**

If we could first know where we are and where we are tending, we could better judge what to do and how to do it.

Abraham Lincoln

The Office of Institutional Research is responsible for consistent, accurate, and timely official reporting of Clayton State institutional information; using research and analysis in support of institutional management, assessment and planning; to facilitate decision-making and institutional improvement.

The <u>2015-2016 FACT BOOK</u> documents the characteristics of Clayton State University and the factors that cause change in these characteristics in order to inform strategic and long-range planning efforts.

Every effort has been made to ensure that the data contained in this document are accurate and easy to use. Prior to use of the data in policy development and/or analysis, you may wish to contact our office to ensure that you receive any post-publication changes.

Narem Reddy, Ph.D.
Director of Institutional Research
Clayton State University
215 University Center
2000 Clayton State Boulevard
Morrow, GA 30260
678-466-4100

# **Table of contents**

Preface	i
Our university	5
University History	6
Mission of the University	8
Strategic Plan	9
Organization Charts for Upcoming Fiscal Year	10
President's Cabinet	11
Provost Level Organization Charts for Upcoming Fiscal Year	12
Administrators & Deans	12
Other Administrators	13
Enrollment Management	14
Extended Programs	15
Library	
Undergraduate Academics	17
Accreditations and Approvals	
Degrees and Majors Authorized	22
Fall Enrollment History and Academic Highlights	24
Year In Review	
Legends/Mythology	30
Our students	
Five Year Enrollment at Clayton State University	34
Fall Semesters	34
Spring Semesters	
Summer Semesters	36
Fall Semester Full-Time Equivalency	
Spring Semester Full-Time Equivalency	38
Summer Semester Full-Time Equivalency	
Enrollment by Student Status	40
Fall Semesters	40
Spring Semesters	
Summer Semesters	
Fall Enrollment by Ethnic Group	43
Enrollment by Gender and College	44
Enrollment by Age	45
Enrollment by Full-Time/Part-Time Status	46
Student Course Loads	47
Enrollment by Major and College	48
Student Credit Hours	50
Undergraduate Credit Hours by Department	50
Graduate Credit Hours by Program	52
New Student Enrollment	53
By Semester and Term	53

Fall Semesters	54
Spring Semesters	55
Summer Semesters	56
First-Time Full-Time Freshmen	57
Demographics	57
Test Scores and High School GPAs	58
One Year Retention Rates	59
Six Year Bachelor's Degree Graduation Rates	60
Fall Enrollment by Georgia County	61
Fall 2015 Enrollment by State	62
Fall Enrollment by Country of Origin	63
Faculty	65
2015–16 Full-Time Instructional Faculty	66
Fall 2015 Full-Time Instructional Faculty	73
By College	73
By Rank	74
By Tenure Status	75
By Highest Degree	76
Graduate Faculty	77
Instructional Faculty Committee Memberships	77
Finances section	81
Tuition Revenue	82
Grants & Contracts by Type	83
Education and General Fund Expenditures by Function	84
Our Graduates section	85
FY 2013 – 2015 Degrees Conferred	86
Total Degrees Conferred by Degree Level	86
Degrees Conferred by College and Major	87
Survey of Graduating Students	91

# **Our University**



# **University History**

Clayton State University opened in 1969 as Clayton Junior College, with Dr. Harry S. Downs as the founding president. The Board of Regents of the University System of Georgia elevated the institution to baccalaureate status (as Clayton State College) in 1986, to university status (as Clayton College & State University) in 1996 and approved the present name on May 18, 2005.

Upon the retirement of Harry Downs in January 1994, Dr. Richard A. Skinner became the University's second president. In June 1999, Skinner left Clayton State to head the University System of Georgia's new distance learning initiative, Georgia GLOBE. Michael F. Vollmer, Clayton State's acting Vice President for Fiscal Affairs and former Interim President of Middle Georgia College, served as Interim President for one year.

In April 2000, Dr. Stephen R. Portch, Chancellor of the University System of Georgia, announced that the Board of Regents had selected Dr. Thomas K. Harden as the University's new president, effective in June of that year. When President Harden was named chancellor of the University of Wisconsin Green Bay in December 2008, Dr. Thomas J. Hynes, Jr., provost of the University of West Georgia, was named interim president of Clayton State, starting in May 2009. On Feb. 9, 2010, the Board of Regents announced that Hynes' appointment as president of Clayton State had been made permanent.

The beginning of the University can be traced to 1965 when the Board of Regents authorized three new junior colleges for the University System, one of which was designated for south metropolitan Atlanta. The Board considered several locations in the region, and chose the present site in Clayton County because of the unique combination of natural beauty and easy access to the then recently-completed Interstate 75. The citizens of Clayton County subsidized the initial construction of the state institution by passing a bond issue for nearly \$5 million. Construction of the new campus began in fall 1968, and the doors opened to 942 students less than a year later on September 30, 1969.

In 1981, the University added a technical division offering applied associate degrees and certificates in cooperation with the Georgia Department of Technical and Adult Education. Five years later Clayton State began its baccalaureate mission with programs in business administration and nursing. The institution has continued to add majors at the bachelor's level while maintaining some associate degree programs. Through the establishment of the Bachelor of Applied Science degree, Clayton State emerged as a national leader in promoting opportunities for graduates from applied associate degree programs to "bridge" to bachelor's degrees with little, if any, loss of credit.

Five years after initiating its baccalaureate programs in 1986, Clayton State opened the doors to the finest small performance facility in the southeastern United States, Spivey Hall. Now, 20 years later, Spivey Hall retains its local, national and international reputation by presenting the best in jazz and classical music and an education outreach program that serves thousands of school children from throughout metro Atlanta annually.

Clayton State now enrolls 7,000+ students in degree credit programs that, in the words of the University's mission, provide "career-oriented education with a solid liberal arts foundation." Current bachelor's degree majors include; Accounting (B.B.A.), Administrative Management (B.A.S.), Biology (B.S.), Business - General (B.B.A), Communications and Media Studies (B.A.), Computer Science (B.S.), Criminal Justice (B.S.), Dental Hygiene (B.S.D.H.), Dental Hygiene (RDH - B.S.D.H.), English (B.A.), Film Production (B.A.), Health Care Management (B.S.), Health & Fitness Management (B.S.), Health Sciences (B.S.), History (B.A.), Homeland Security/Emergency Management (B.A.S.), Information Technology (B.I.T.), Information Technology WebBSIT (online), Integrative Studies (B.S.), Legal Studies (B.S.), Liberal Studies (B.A.), Management (B.B.A.), Marketing (B.B.A.), Mathematics (B.S.), Middle Level Education (B.A.), Nursing - Basic Licensure (B.S.N.), Nursing - For Existing R.N.'s (RN to B.S.N.), Paralegal Studies (B.S.), Performing Arts (B.A.), Philosophy (B.A.), Political Science (B.S.), Psychology and Human Services (B.S.), Sociology (B.S.), Supply Chain Management (B.B.A.), Technology Management (B.A.S.). Several other baccalaureate programs are currently under development.

On November 16, 2005, Clayton State University's first graduate level program, the Master of Arts in Liberal Studies, was approved by the Board of Regents of the University System of Georgia, opening the door to a whole new world of meeting the educational needs of students and citizens in metro Atlanta. The Master of Arts in Liberal Studies is the only degree of its kind in the state, and is designed to give students with highly focused undergraduate degrees the opportunity to explore a more multidisciplinary approach. A second graduate program, the Master of Science in Nursing, was approved by the Board of Regents in June 2006, a third, the Master of Health Administration, was approved in August 2006, and a fourth, a Master of Business Administration, in January 2007. The University's fifth and sixth graduate programs, a Master of Arts in Teaching in English and a Master of Arts in Teaching in Mathematics, were approved by the Board of Regents in October 2008. Graduate programs in Archival Studies (2009) and Psychology (2010) are the University's seventh and eight master's programs. On November 16, 2005, Clayton State University's first graduate level program, the Master of Arts in Liberal Studies, was approved by the Board of Regents of the University System of Georgia, opening the door to a whole new world of meeting the educational needs of students and citizens in metro Atlanta. The Master of Arts in Liberal Studies is the only degree of its kind in the state, and is designed to give students with highly focused undergraduate degrees the opportunity to explore a more multidisciplinary approach. A second graduate program, the Master of Science in Nursing, was approved by the Board of Regents in June 2006, a third, the Master of Health Administration, was approved in August 2006, and a fourth, a Master of Business Administration, in January 2007. The University's fifth and sixth graduate programs, a Master of Arts in Teaching in English and a Master of Arts in Teaching in Mathematics, were approved by the Board of Regents in October 2008. Graduate programs in Archival Studies (2009) and Psychology (2010) are the University's seventh and eight master's programs.

In January 1998, Clayton State became the first public university in the Southeast and one of the first in the nation to issue notebook computers to all students at all levels in all majors. This "Information Technology Project" has transformed the campus and made Clayton State a national pioneer in "ubiquitous computing."

The James M. Baker University Center, Clayton State's signature building, was completed in August 2004 and named in honor of Clayton State alumnus James M. "Jim" Baker in November 2005, and provides the University with a true "Center" for student life. The building contains a food service area, a help desk for servicing notebook computers, state-of-the-art visual technology classrooms, offices and enhanced learning facilities including wireless capabilities and more than 2,000 data drops.

In a six week period between August and October 2008, the University dedicated three new buildings; the University's first student housing (Laker Hall), the Student Activities Center and a new building for the AACSB-accredited School of Business. The new annex to the Natural and Behavioral Sciences Building (which was itself renovated in 2011), the Laboratory Annex Building, added more laboratory space for science classes and opened in January 2011.

The past several years at Clayton State have also been highlighted by the establishment of the first joint state and federal archives facilities adjacent to campus, the institution of a comprehensive strategic planning process, and the reaffirmation of the University's accreditation by the Commission on Colleges of the Southern Association of Colleges and Schools (SACS).

Clayton State University is an NCAA Division II member, competing in one of the top conferences in the nation at that level - the Peach Belt Conference. The Clayton State Lakers have enjoyed much success in their 20-year history, capped during the 2010/2011 season by the women's basketball team winning the national championship and finishing 35-1. Clayton State currently fields athletic teams in; men's and women's soccer, men's and women's cross country, men's and women's basketball, men's and women's indoor track, men's and women's outdoor track, men's golf and women's tennis.

Source: University History, About Clayton State

# **Mission of the University**

Clayton State University cultivates an environment of engaged, experienced-based learning, enriched by active community service, that prepares students of diverse ages and backgrounds to succeed in their lives and careers.

Through a distinctive combination of proven and innovative methods of teaching and learning, Clayton State University will excel in preparing students from many walks of life to meet the challenges of living and working in a dynamic, global society.

Clayton State University is committed to:

- Creating an outstanding educational experience that stimulates intellectual curiosity, critical thinking, and innovation.
- Engendering a spirit of openness, understanding, collaboration, and mutual respect throughout the University.
- Fostering learning that engages students, faculty, staff, alumni, and the greater community.
- Expanding and allocating resources strategically according to Mission and Values, to support overall institutional effectiveness.
- Providing an inviting and supportive campus community for faculty, staff, and students.
- Repositioning Clayton State University in the higher education marketplace and beyond.

Source: Mission of the University, About Clayton State

# **Strategic Plan**

#### Mission

Clayton State University cultivates an environment of engaged, experienced-based learning, enriched by active community service, that prepares students of diverse ages and backgrounds to succeed in their lives and careers.

#### **Vision**

Through a distinctive combination of proven and innovative methods of teaching and learning, Clayton State University will excel in preparing students from many walks of life to meet the challenges of living and working in a dynamic, global society.

#### **Values**

Clayton State University is committed to:

- 1. Active Learning and Student Success
- 2. Teaching and Scholarship
- 3. Inclusiveness
- 4. Ethics and Integrity
- 5. Community Engagement

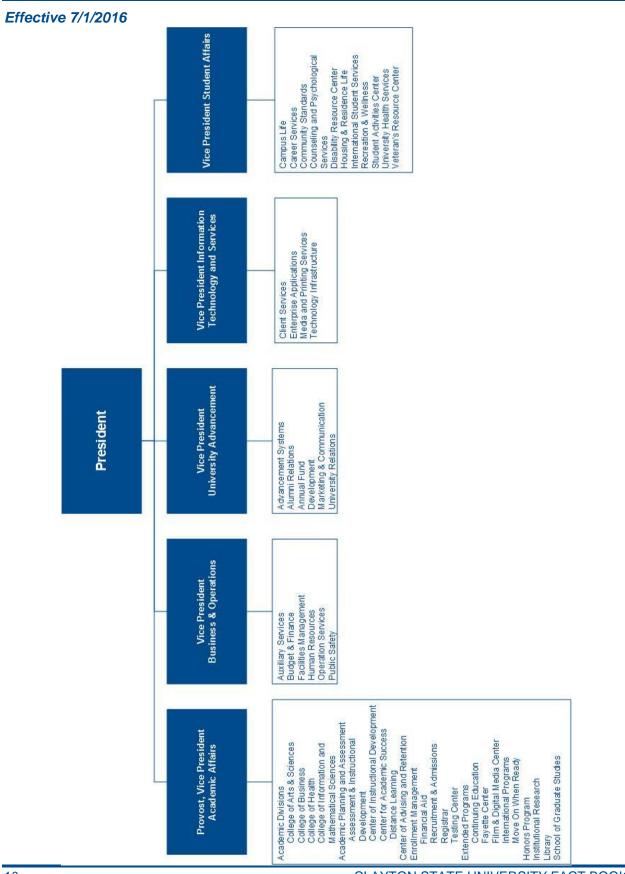
#### Goals

Clayton State University is committed to:

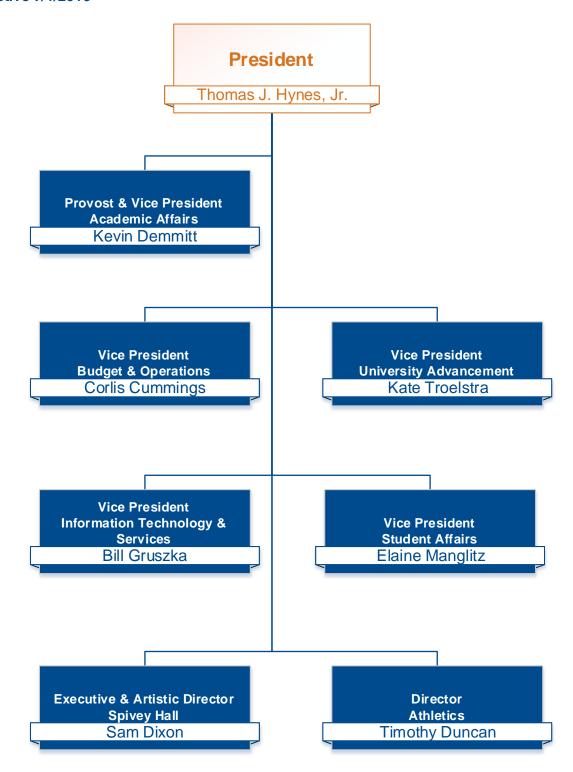
- Create an outstanding educational experience that stimulates intellectual curiosity, critical thinking, and innovation.
- Engender a spirit of openness, understanding, collaboration, and mutual respect throughout the University.
- Foster learning that engages students, faculty, staff, alumni, and the greater community.
- Expand and allocate resources strategically according to Mission and Values, to support overall
  institutional effectiveness.
- Provide an inviting and supportive campus community for faculty, staff, and students.
- Reposition Clayton State University in the higher education marketplace and beyond.

Source: Clayton State University's Strategic Plan

# **Organization Charts for the Upcoming Fiscal Year**

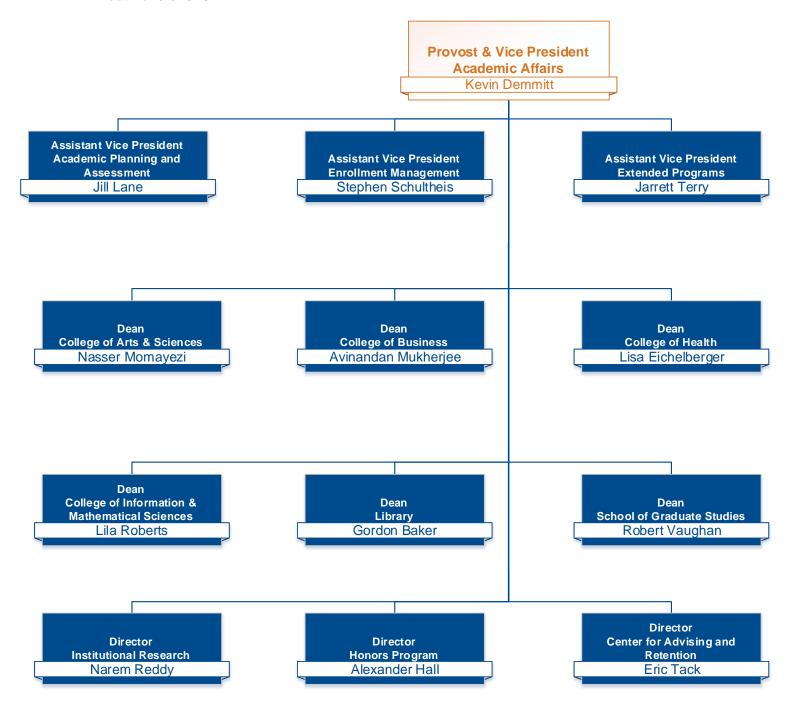


#### President's Cabinet

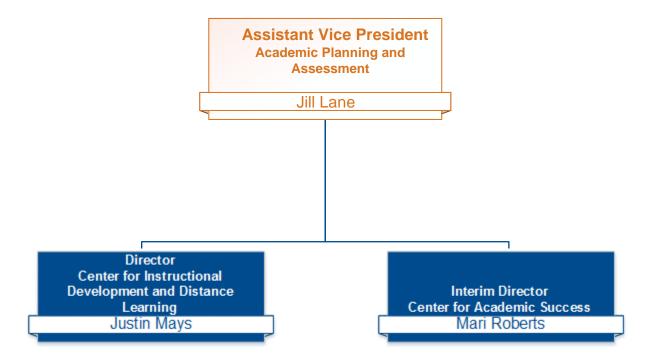


# **Provost Level Organization Charts for Upcoming Fiscal Year**

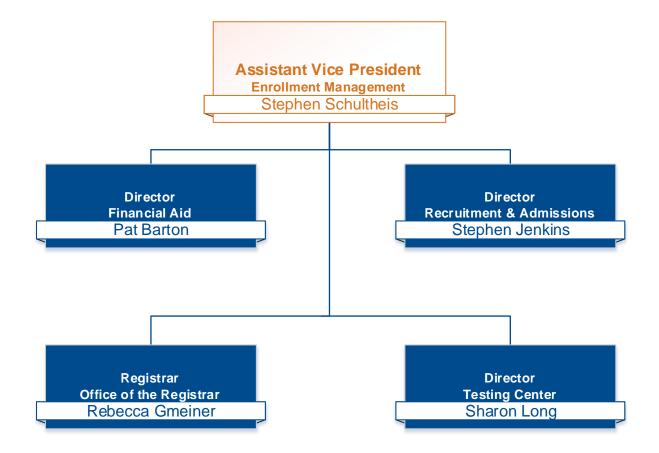
#### Administrators & Deans



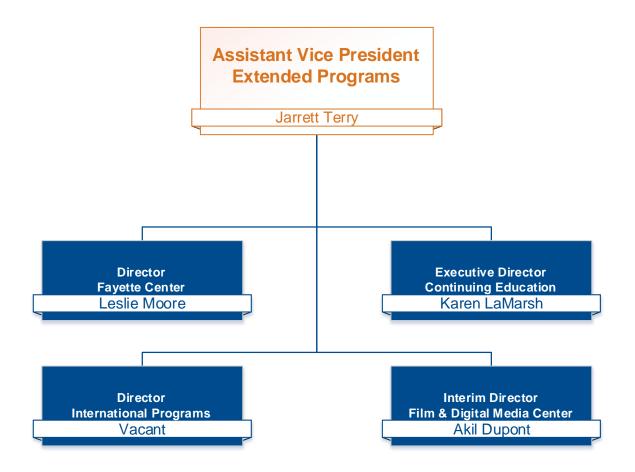
## **Other Administrators**



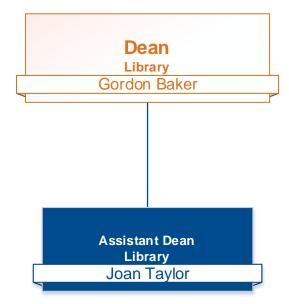
# **Enrollment Management**



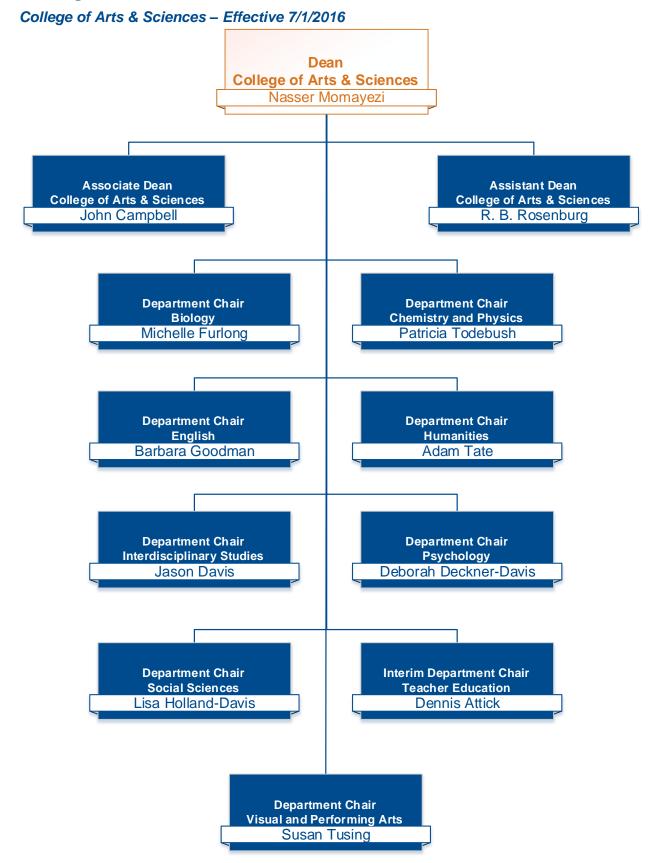
# **Extended Programs**



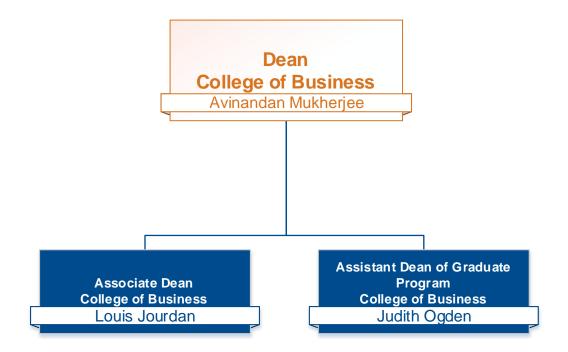
# Library



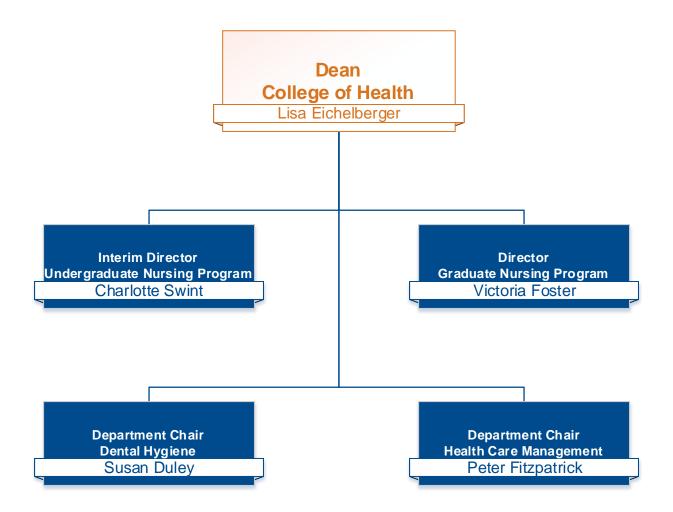
# **Undergraduate Academics**



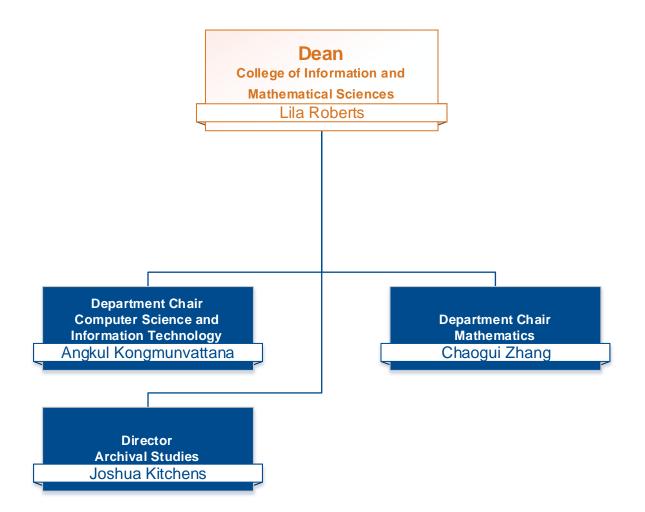
## College of Business – Effective 7/1/2016



#### College of Health – Effective 7/1/2016



#### College of Information & Mathematical Sciences – Effective 7/1/2016



# **Accreditations and Approvals**

## Regional Accreditations

Commission on Colleges of the Southern Association of Colleges and Schools. Clayton State University is accredited by the Southern Association of Colleges and Schools Commission on Colleges to award associate, baccalaureate, and masters degrees. Contact the Commission on Colleges at 1866 Southern Lane, Decatur, Georgia 30033-4097 or call 404-679-4500 for questions about the accreditation of Clayton State University. Direct all other queries about programs, services, or admissions directly to Clayton State University, (678) 466-4000. For more information, visit www.clayton.edu/sacs.

#### **National Accreditations**

- Clayton State's College of Business is accredited by the Association to Advance Collegiate Schools of Business (AACSB).
- The Dental Hygiene Program is accredited by the American Dental Association Commission on Dental Accreditation (ADA).
- The Health Care Management Program holds the Association of University Programs in Health Administration Management (AUPHA) full certified undergraduate status.
- Clayton State University is an accredited institutional member of the National Association of Schools of Music (NASM).
- The Nursing program is accredited by the Commission on Collegiate Nursing Education (CCNE).
- The Paralegal Program is approved by the American Bar Association (ABA).
- The Teacher Education program is accredited by the National Council for Accreditation of Teacher Education (NCATE).

#### State or Local Accreditations

- The Nursing Program is approved by the Georgia Board of Nursing.
- The University's teacher preparation program is approved by the Georgia Professional Standards Commission.

# Financial Aid Programs

The University has been approved for the following state and federal programs:

Veterans Administration Benefits HOPE Scholarship & Grant Program

Federal Work Study Program Zell Miller Scholarship

Federal Student Loans Accel Program

Federal Pell Grants Georgia's HERO Scholarship Program

Federal Supplemental Educational Opportunity Public Safety Memorial Grant

Grants (SEOG) The Student Loan Access Program

Source: Clayton State University Undergraduate Academic Catalog

# **Degrees and Majors Authorized**

#### Masters

Master of Archival Studies Master of Arts in Teaching

With Majors in:

Teaching Fields in Secondary Education

Master of Arts
With Majors in:
Liberal Studies

Master of Business Administration Master of Health Administration Master of Science in Criminal Justice Master of Science in Nursing

Master of Science With Majors in:

Clinical/Counseling Psychology

Psychology

#### Baccalaureate Majors

Bachelor of Arts

With Majors in:

Communication and Media Studies

English

Film Production

French Language and Literature (eMajor with

Valdosta) History

Liberal Studies

Middle Level Education

Performing Arts Philosophy

Spanish Language and Literature (eMajor with

Valdosta)

Bachelor of Applied Science

With Majors in:

Administrative Management

Homeland Security/Emergency Management

**Technology Management** 

Bachelor of Business Administration

With Majors in:
Accounting
General Business
Management

Marketing Logistics and Supply Chain Management Bachelor of Information Technology Bachelor of Science

With Majors in:

Biology Chemistry

Computer Science Criminal Justice

Health Care Management Health Fitness Management

Health Sciences Integrative Studies Legal Studies Mathematics Political Science

Psychology and Human Services

Sociology

Bachelor of Science in Dental Hygiene Bachelor of Science in Information

Technology

Bachelor of Science in Nursing

Bachelor of Science in Nursing, RN to BSN

#### Associate

Associate of Arts

In:

Core Curriculum
Film Production
Associate of Science

In:

Core Curriculum

Associate of Applied Science *In:* 

Information Technology Paralegal Studies

#### One Year Certificate

Paralegal Studies

#### **Baccalaureate Minors**

African American Studies

Art Aviation Administration

Biology Business

**Business Economics** 

Chemistry

Communication and Media Studies

Computer Science

Corporate Communication

Criminal Justice

Dance

**Education Specialties** 

English

Entrepreneurship & Innovation

Film Finance

Forensic Science

French

Health & Fitness Management

History

Homeland Security/Emergency Management

Information Technology

Legal Studies Marketing Mathematics Music

Philosophy Physics Political Science Psychology

Sociology Spanish

Supply Chain Management

Theatre

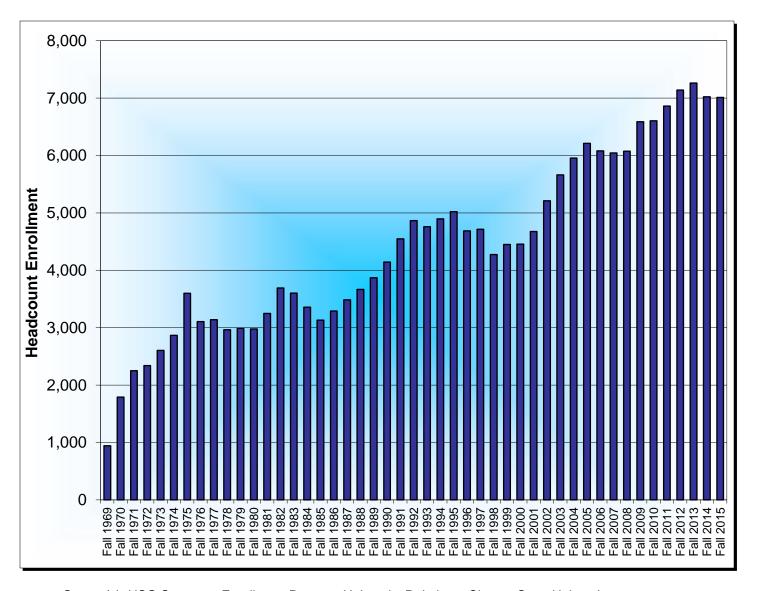
Women's and Gender Studies

Source(s): USG Degrees and Majors Authorized for Clayton State University, Clayton State University Undergraduate Academic Catalog

# **Fall Enrollment History and Academic Highlights**

Year	Total	Annual % Change	Significant Developments of the Year
Fall 1969	942		Initial year as Clayton Junior College
Fall 1970	1,789	90	
Fall 1971	2,250	26	Accredited by SACS
Fall 1972	2,339	4	
Fall 1973	2,604	11	
Fall 1974	2,865	10	
Fall 1975	3,598	26	
Fall 1976	3,107	-14	
Fall 1977	3,140	1	
Fall 1978	2,965	-6	
Fall 1979	2,990	1	
Fall 1980	2,977	0	
Fall 1981	3,248	9	Established School of Technology
Fall 1982	3,692	14	
Fall 1983	3,603	-2	
Fall 1984	3,358	-7	
Fall 1985	3,131	-7	Granted Senior College Status
Fall 1986	3,290	5	
Fall 1987	3,484	6	Opened first off-campus facility in Jonesboro
Fall 1988	3,667	5	
Fall 1989	3,869	6	Awarded First Bachelor's Degree
Fall 1990	4,142	7	Opened Continuing Education Center
Fall 1991	4,548	10	Opened Spivey Hall
Fall 1992	4,866	7	
Fall 1993	4,760	-2	
Fall 1994	4,895	3	
Fall 1995	5,030	3	
Fall 1996	4,687	-7	
Fall 1997	4,714	1	
Fall 1998	4,274	-9	
Fall 1999	4,449	4	
Fall 2000	4,456	0	
Fall 2001	4,675	5	
Fall 2002	5,214	12	
Fall 2003	5,661	9	Opened Fayette County Hi Ed Center
Fall 2004	5,954	5	
Fall 2005	6,212	4	
Fall 2006	6,081	-2	Graduate Status Granted
Fall 2007	6,043	-1	
Fall 2008	6,074	1	Opened first campus housing building
Fall 2009	6,586	8	
Fall 2010	6,604	0	
Fall 2011	6,860	4	

Fall 2012	7,140	4	
Fall 2013	7,261	2	
Fall 2014	7,022	-3	
Fall 2015	7012	0	



Source(s): USG Semester Enrollment Reports, University Relations, Clayton State University

#### **Year In Review**

#### University Rankings, Accolades and Accomplishments

#### Rankings

#8 among Top Public Schools – Regional Colleges (South) and #60 in Regional Colleges (South). - U.S. News & World Report

#21 on the list of Top 25 Safest Schools for Women. Based on crime rates, sexual assault prevention programs, and enrollment numbers. -Campus Circle

#22 among colleges with the Best Campus Security. -Best College Reviews

#38 among the Top 50 Universities helping make college dreams a reality for non-traditional undergrads. Schools assessed on flexible options, percentage of students over age 25, college acceptance rate, and percentage of students enrolled in distance education. -Best College Reviews

# 1 in Best Value in Georgia Higher Education and among the Top Ten Regional Colleges and Universities in the state. - James Magazine

Among "Top 150 Workplaces in Atlanta" for the 5th consecutive year, and the only college or university to be ranked among the Top 25 Large Companies at #15. It was the only institution of higher education to make that list. -Atlanta Journal-Constitution

#### Clayton State Selected as a Top School for Veterans and Service Members

Clayton State has been chosen as a Top School in the 2016 *MAE&T* Guide to Colleges and Universities. Institutions are evaluated on their military culture, financial aid, flexibility, on-campus support and online support services. Servicemen and women at Clayton State truly get the benefit of receiving an education and support system tailored to their needs. *-Military Advanced Education & Transition* Magazine

#### **Lakeview Discover and Science Center**

The doors of the new multi-million dollar science building opened in September—benefitting the needs of Atlanta's Southern Crescent for more graduates with STEM (Science, Technology, Engineering, Mathematics) skills. The building won a Merit Award from the American Institute of Architects (AIA) for its innovative design.

#### Raising Nearly \$100k in 24-hours for Inaugural Day of Giving

March 1st Clayton State hosted #Give4Dreams, its inaugural day of giving. The 24-hour fundraising initiative raised over \$90,000 — exceeding its goal at 102.19 percent. From study abroad programs, to scholarships, to conferences and emergency funds for students, these gifts will have an immediate and life-changing impact on our students.

#### Library's Major Renovation

In January, the University unveiled a \$3.8 million renovation to the University library. This enabled the library to go from zero study rooms to ten. It also added about 13,000 square feet of space, which increased seating by approximately 400 seats.

#### Partnering with the Georgia Film Academy

As the film industry continues to boom, Clayton State partnered with the Georgia Film Academy - a unique-in-the-nation, statewide effort initiated by Governor Nathan Deal. The goal is to train Georgians for on-set jobs in the film industry. Clayton State offers both degree and non-degree options to earn Georgia Film Academy Certification.

#### **Acquisition of Trammell Property**

Clayton State University's campus is nearly 13 acres larger this spring with the addition of the Trammell property, which was purchased in January. It will eventually provide public road access between the split campuses and includes a small reservoir — the sixth lake at Clayton State.

#### Georgia's First Lady Shows Her Support to Clayton State Veterans

Georgia's First Lady, Sandra Deal, visited the University to show her support for military and veterans at Clayton State. Our Veterans Resource Center assists over 500 military service members and about 200 military dependents, and it has one of the largest veteran populations in the state.

#### **Campus Comes Together to Share Dreams for a Massive Art Installation**

A massive art installation incorporating the written dreams of the entire campus community was unveiled in November. Thousands of dreams from students, faculty, and staff were written blue and orange Post-It Notes, and once all of the notes were collected and installed the final product spelled out the word DREAMS on the windows of the James M. Baker University Center.

#### Clayton State Now Home to an Art Piece by Athos Menaboni

A 64-year-old piece of Atlanta's art history has found a new home at Clayton State University. A mural by acclaimed artist Athos Menaboni was given to the University by an anonymous donor in October, and it is now on display in the UC Commons.

#### College of Arts & Sciences

#### Rankings

Master of Psychology Ranked #39 among the 49 most affordable programs. According to the Bureau of Labor Statistics, overall employment of psychologists is projected to grow 19 percent from 2014 to 2024. - BestMastersInPsychology.com

Among Top 5 in Georgia for its Education Degree according to annual Best Teaching Colleges in Georgia Review. Ranking based on cost, student-to-faculty ratio, acceptance rate, return on investment, and graduation rate.

#### **New Science Building Unveiled**

The doors of the new multi-million dollar Lakeview Discovery and Science Center at Clayton State University opened in September—benefitting the needs of Atlanta's Southern Crescent for more graduates with STEM (Science, Technology, Engineering, Mathematics) skills, especially in the areas of nursing, healthcare management, and science education.

#### Students Win Regional Yelp Film Fest

Three students won the regional level of the Yelp Reel Local Film Festival.

Rafael Salis, Angelina Servin, and Andy Francois won for their short film, *Bad Review Man Takes H&F Bread Co.*, which is about a character who is notorious for only giving companies' bad reviews. This is the first year Yelp has accepted applications from film students. Contestants were required to produce, write, direct, shoot, edit and submit a short non-fiction film about a business in their community.

#### College of Business

#### Ranking

#8 Human Resource Leadership MBA program in the nation among the 50 Most Affordable Programs. HumanResourcesMBA.net

#### SHRM Chapter Receives High Honors at Georgia Conference

Clayton State brought home high honors at this year's Georgia Statewide Society for Human Resource Management (SHRM) Conference in Savannah, receiving the 2015 Platinum Award Student Member of the Year and Outstanding Georgia Advisors of the Year.

#### Clayton State Places Second in Human Resources Competition

Three MBA Human Resource Leadership students placed second in the SHRM Student Case Competition. This was the first time Clayton State had a graduate team compete in this event; they managed to excel in the preliminary rounds, and were narrowly edged out by Villanova University. Other institutions included University of Tennessee - Knoxville, East Carolina University, Georgia State University, and Texas A & M University.

#### **Business Major Wins Prestigious Research Award**

A research paper co-authored by Clayton State faculty, Dr. Leon Prieto and Dr. Mario Norman, along with Business major student Essence Chenault, entitled *Tackling Micro-aggressions in the Workplace: A Broken Windows Approach*, was selected as a winner of the Competitive Paper Competition at the Labor and Employment Relations Association (LERA) Annual Conference. The LERA Conference is one of the world's leading conferences in labor relations and human resources.

#### Dr. Alphonso O. Ogbuehi Receives Fulbright Award

Dr. Alphonso O. Ogbuehi of Clayton State University's College of Business has been offered a Fulbright U.S. Scholar Program grant to Nigeria in Business and Entrepreneurship. Ogbuehi is one of over 1,200 U.S. citizens selected. The Fulbright Program is the flagship international educational exchange program sponsored by the U.S. government and is designed to increase mutual understanding between the people of the United States and the people of other countries.

#### **AACSB Accreditation Reaffirmed**

Clayton State's College of Business maintained its business accreditation by AACSB International—The Association to Advance Collegiate Schools of Business after a rigorous assessment. AACSB Accreditation is the hallmark of excellence in business education, and has been earned by less than five percent of the world's business programs.

#### College of Health

#### Rankings

#74 among Best Online Graduate Nursing Programs -U.S. News Best Online Programs

#171 among Best Nursing Schools. -U.S. News Best Grad School

Among Top 20 institutions with the Best Online Nursing Degrees for 2015-2016 because of low tuition, student-to-faculty-ratio, and job placement. - Affordable Colleges Online.org

#13 among Top 20 Graduate Nursing Schools in America for 2016 based on its flexibility, tuition rates and fees, and the percentage of faculty actively working in healthcare in addition to teaching. - *Topmastersinhealthcare.com* 

#### Serving the Local Community with a New Primary Health Clinic

The University opened the doors of its new Primary Health Clinic in February. In addition to serving the local community, it will allow nurse practitioner faculty and students to log their necessary clinical rotation hours for certification and get hands on training.

#### College of Information and Mathematical Sciences

#### Ranking

#1 school in the nation when it comes to having the Best Online Computer Science degree. Low cost, convenience, flexibility, and job placement were key factors in the ranking.

AffordableCollegesOnline.org

#### Students Attend Southeastern Section of the Mathematical Association of America

Four students from CIMS attended the Southeastern Section of the Mathematical Association of America (MAA-SE) in Birmingham, Alabama where students were able to showcase their undergraduate research. This was the first conference students had attended.

#### Academic Affairs

#### Clayton State Awarded Multiple Grants Aimed at Providing No Cost Learning Materials

Two programs at Clayton State University were awarded Affordable Learning Grants aimed at defraying the cost of expensive textbooks for students. Music Appreciation and Healthcare Management will adopt and create educational resources to drastically reduce costs for student learning materials.

#### Student Affairs

#### CAPS Receives Grant and Plans Seminar on Relaxation, Stress, & Well-being

The Counseling and Psychological Services (CAPS) program was selected as one of the 26 universities to be awarded a grant from the Association of American Colleges and Universities. The \$1,000 grant is from the Association's "Bringing Theory to Practice", and it will be used to host seminars for students.

#### Spivey Hall

#### Spivey Received Generous Gift in Honor of 25th Anniversary Season

The Charles Loridans Foundation gave Spivey Hall a \$25,000 grant in honor of Spivey's 25th Anniversary Season, and it will support fees associated with world-renowned musicians performing in the 2015-2016 Spivey Series.

Source: University Relations, Clayton State University

# Legends/Mythology

#### **Our Swans**

In early 1995, Dr. Barbara G. King, an assistant professor of Reading, donated two swans to Clayton State. She apparently had gotten these two mute swans (that's the type of swan they are) from somewhere, and found she couldn't keep them on her own property. The first two swans were named Rhett and Scarlet. All was ducky until April 1997. Rhett and Scarlet nested and produced several eggs. Unfortunately, a stray dog (one newspaper article described him a "a Yankee") found the nest, and Rhett was killed by the dog while defending the nest.

One egg eventually hatched. It was named, "Bonnie." However, Bonnie disappeared after a few weeks, we think the victim of a snapping turtle.

Paul Bailey of Media & Printing Services conducted a fund-raising effort of campus to buy a new swan. That effort brought Ashley, named in a campus-wide contest, to Clayton State in June 1997. He seemed to get along swimmingly with Scarlet. Sadly, though, Scarlet died in July 1997, the victim of lead poisoning from swallowing a fisherman's sinker. (This is why fishing was eventually banned from everywhere but the dam area at the far end of the lake.)

Paul jumped back in, raised more money, made more phone calls, and then brought another female swan to campus -- Melanie (the name the result of another campus-wide poll). Like the GWTW Melanie, this bird proved somewhat sickly, and died (of natural causes, we think) in January 1999. Next up was "Belle" who joined us in February 1999.

Belle and Ashley hatched four eggs on Mother's Day 2000, which was just after the lake was officially named "Swan Lake." Dr. Brad Rice of Academic Affairs and John Shiffert of University Relations were instrumental in the lake-naming effort. That happened in an impressive ceremony on March, 20, 2000, presided over by Mike Vollmer.

Unfortunately, Ashley died shortly after the eggs were hatched in June 2000, also of lead poisoning from a fisherman's sinker. Three of the four cygnets died... the one survivor continues to float around Swan Lake with Belle.

In April 2002, the swans produced eggs once again and were protectively fenced from the ongoing University Center construction and foot traffic around the lake. After the mother swan's many long, hot days on the nest, the eggs failed to hatch.

Visit the University Legends webpage for updates on the continuing saga of Our Swans.

#### Our Mascot

It's no mystery that Clayton State is home to a diverse setting of students, but deep within the walls of this university a mystery, a secret is hiding, a secret that remains to be solved.

In 1969, Clayton Junior College was established and along with the college was a beautiful setting of trees and eight gorgeous lakes. Now, the difficulty when the college was built was that it was in mid-January and Atlanta was in the middle of one of the worst winter storms in its history. By the time construction was able to begin several of the lakes were just beginning to loose their icy covers.

When the construction crews were digging to make room for the dam, an amazing discovery was found deep below the surface. What looked to be a large piece of rock was actually a large chunk of ice. No one thought twice about and just assumed it was ice and left it at that.

With the work picking back up and the huge ice rock lying off to the side, no one noticed that the ice began to crack. Upon returning to the dam where the ice had been left, the workers were astonished to find the ice had split in two and a hollow inside was left, as if something had hatched from within.

Immediately, questions began to arise and concerns shot across the community. "What had been let loose?"... "Should we be afraid?" After the initial shock of what may have happened had worn off, life on the construction site resumed back to normal.

Several years passed by until this story was brought up again. In 1990, a strange string of occurrences began to happen. Several of the ducks around the campus were turning up dead, looking as if some animal had feasted them on. When the campus police was filming a portion of the duck crime scene, they saw on the tape that a large, shadowy creature was walking amongst the trees and disappeared in the lake. Now, what had the police concerned was what animal could walk upright and then live underwater as well. Chaos began to stir up around the school, and several media outlets were clamoring to get a piece of this story. Rewards were offered to any student who could capture this beast on film, and anyone who could retrieve this thing alive would be granted immediate completion of a bachelor's degree.

Over the years hundreds of photos and video footage has turned up claiming to feature this famous creature of Clayton State, who has come to be known as Loch. While no solid proof has been offered to verify that this creature actually exists, many claim to have encountered Loch. Based on their accounts they say that he is in reality friendly, and just wants to interact with students, faculty and staff. This would explain Loch's many sightings at Soccer and Basketball games and several other university functions.

So, what is this "Loch?" Is it a beast? Is it a friend? We may never find out the answers to all of our many questions, but it is worth the risk to find out. Is this the reason why this elusive creature has become the mascot of our university? Many students think it is, and maybe you should as well.

Source: Legends, About Clayton State

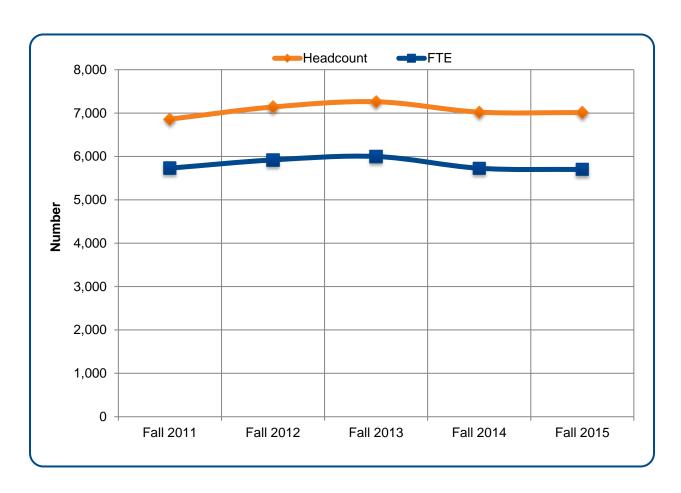
# **Our Students**



# **Five Year Enrollment at Clayton State University**

#### Fall Semesters

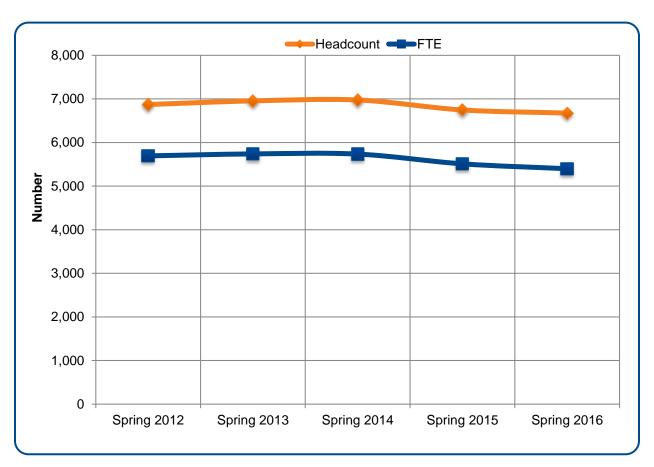
	Fall 2011	Fall 2012	Fall 2013	Fall 2014	Fall 2015
Headcount	6,860	7,140	7,261	7,022	7,012
FTE	5,730	5,920	5,999	5,729	5,699



Source: USG Semester Enrollment Reports

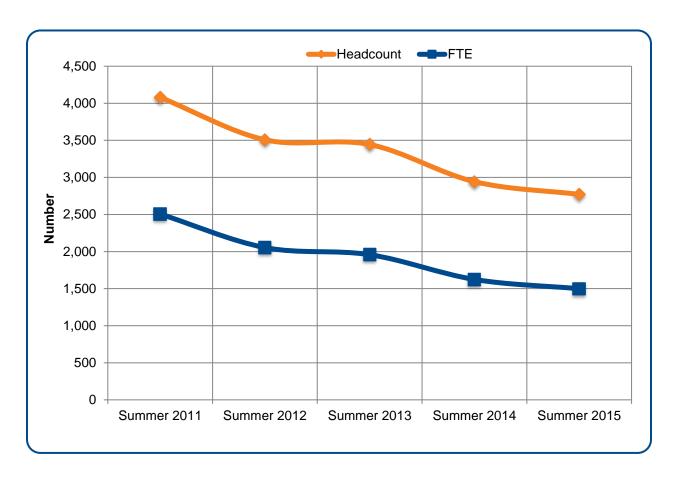
# **Spring Semesters**

	Spring 2012	Spring 2013	Spring 2014	Spring 2015	Spring 2016
Headcount	6,872	6,955	6,976	6,747	6,675
FTE	5,694	5,739	5,735	5,511	5,399



#### **Summer Semesters**

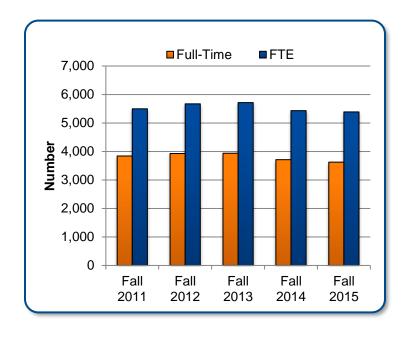
	Summer 2011	Summer 2012	Summer 2013	Summer 2014	Summer 2015
Headcount	4,080	3,508	3,444	2,943	2,771
FTE	2,506	2,054	1,958	1,624	1,499



# **Fall Semester Full-Time Equivalency**

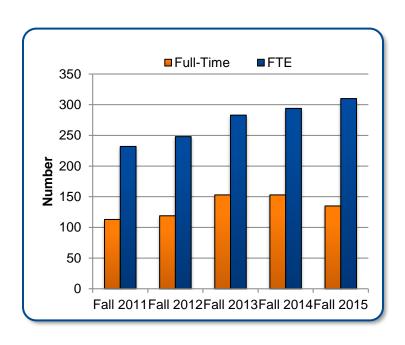
# Undergraduate

	Full-Time	Part-Time	FTE
Fall 2011	3,842	2,719	5,498
Fall 2012	3,929	2,879	5,672
Fall 2013	3,939	2,954	5,716
Fall 2014	3,713	2,919	5,434
Fall 2015	3,626	2,961	5,389



#### Graduate

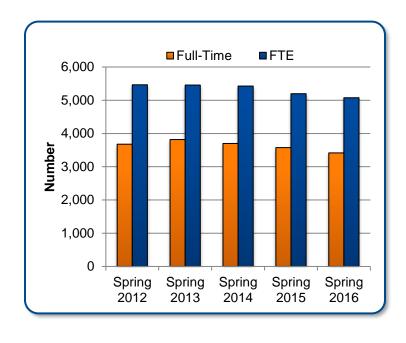
	Full-Time	Part-Time	FTE
Fall 2011	113	186	232
Fall 2012	119	213	248
Fall 2013	153	215	283
Fall 2014	153	237	294
Fall 2015	135	290	310



# Spring Semester Full-Time Equivalency

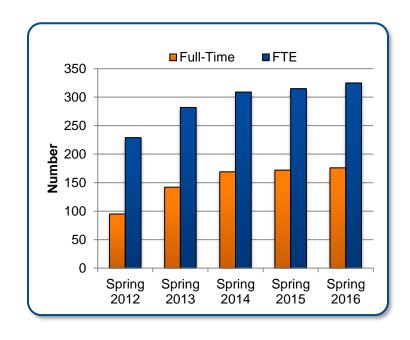
# **Undergraduate**

	Full-Time	Part-Time	FTE
Spring 2012	3,678	2,892	5,465
Spring 2013	3,818	2,772	5,457
Spring 2014	3,700	2,879	5,427
Spring 2015	3,576	2,771	5,197
Spring 2016	3,416	2,832	5,075



#### Graduate

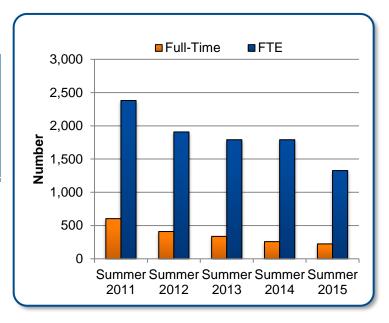
	Full-Time	Part-Time	FTE
Spring 2012	95	134	229
Spring 2013	142	223	282
Spring 2014	169	228	309
Spring 2015	172	228	315
Spring 2016	176	251	324



# **Summer Semester Full-Time Equivalency**

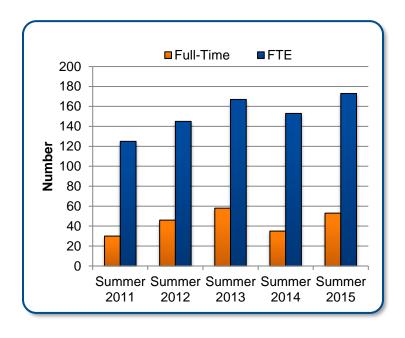
# Undergraduate

	Full-Time	Part-Time	FTE
Summer 2011	604	3,291	2,381
Summer 2012	410	2,889	1,908
Summer 2013	337	2,857	1,791
Summer 2014	258	1,474	1,791
Summer 2015	224	2,867	1,327



#### Graduate

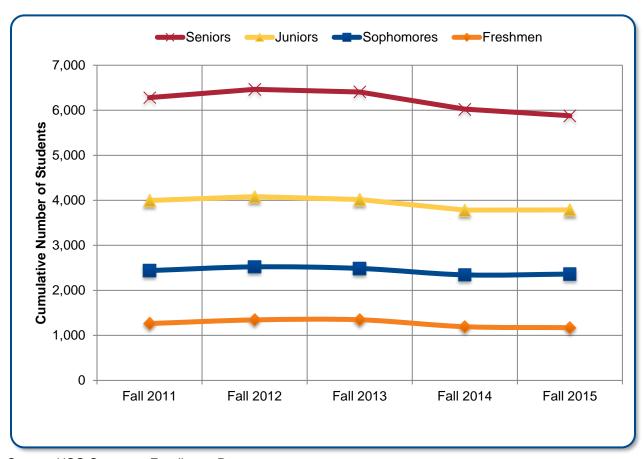
	Full-Time	Part-Time	FTE
Summer 2011	30	155	125
Summer 2012	46	163	145
Summer 2013	58	192	167
Summer 2014	35	208	153
Summer 2015	53	207	173



# **Enrollment by Student Status**

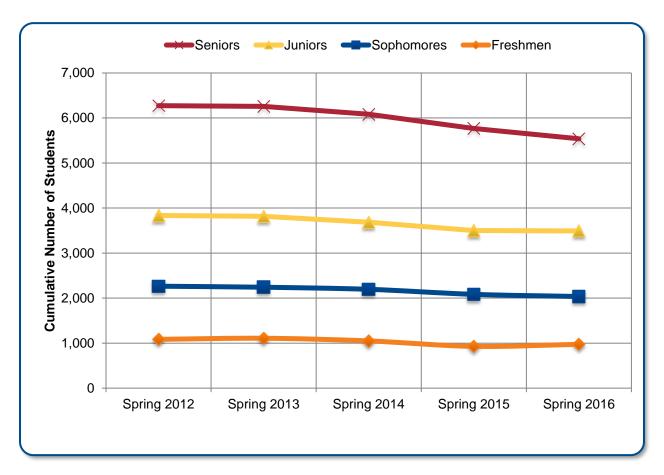
#### Fall Semesters

	Fall 2011	Fall 2012	Fall 2013	Fall 2014	Fall 2015
Freshmen	1,263	1,344	1,347	1,193	1,172
Sophomores	1,176	1,178	1,140	1,151	1,190
Juniors	1,559	1,560	1,529	1,439	1,425
Seniors	2,285	2,383	2,388	2,243	2,092
Graduate	299	332	368	390	425
Dual Enrollment	225	271	430	545	644
Other	53	72	59	61	64
Total	6,860	7,140	7,261	7,022	7,012



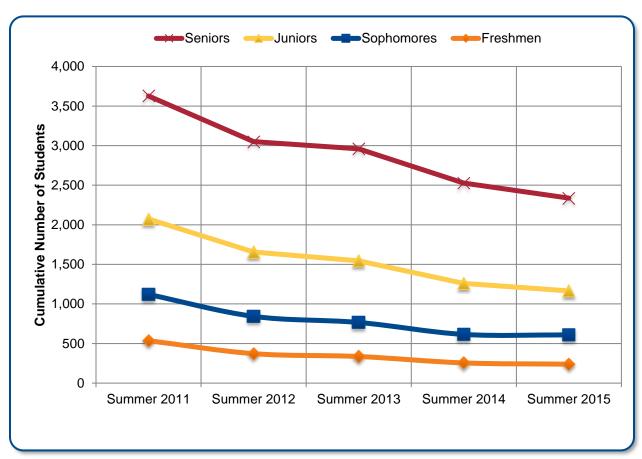
# **Spring Semesters**

	Spring 2012	Spring 2013	Spring 2014	Spring 2015	Spring 2016
Freshmen	1,084	1,108	1,049	928	973
Sophomores	1,180	1,133	1,146	1,155	1,062
Juniors	1,571	1,575	1,491	1,417	1,457
Seniors	2,439	2,443	2,399	2,267	2,047
Graduate	302	364	397	400	427
Dual Enrollment	230	258	426	525	637
Transient	28	26	20	20	31
All Others	38	47	48	35	41
Total	6,872	6,954	6,976	6,747	6,675



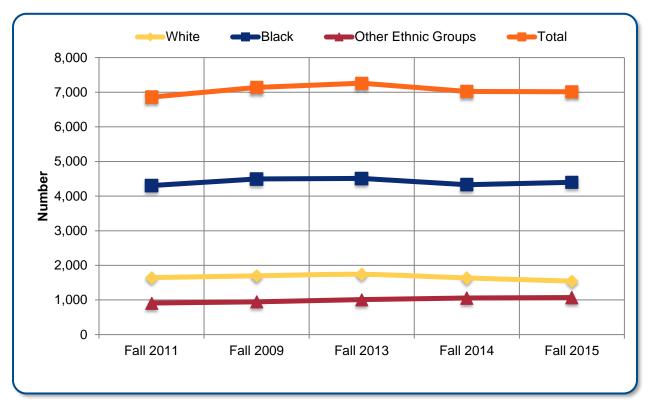
#### **Summer Semesters**

	Summer 2011	Summer 2012	Summer 2013	Summer 2014	Summer 2015
Freshmen	536	372	336	255	239
Sophomores	584	471	430	360	370
Juniors	953	812	779	645	556
Seniors	1,554	1,395	1,414	1,266	1,172
Graduate	185	209	250	243	260
Dual Enrollment	12	3	1	6	2
Other	256	246	234	168	172
Total	4,080	3,508	3,444	2,943	2,771



# **Fall Enrollment by Ethnic Group**

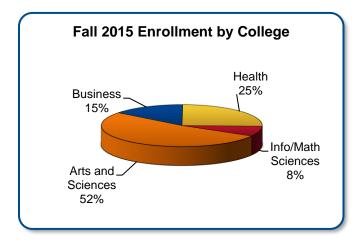
	Fall 2011	Fall 2012	Fall 2013	Fall 2014	Fall 2015
Am. Indian or Alaskan Native	12	11	11	13	16
Asian	305	321	379	397	386
Black	4,304	4,496	4,511	4,327	4,398
Hispanic (of any race)	194	149	83	184	247
Multiracial	154	182	204	197	179
Native Hawaiian or Other Pacific Islander	9	7	6	4	8
White	1,645	1,697	1,740	1,636	1,544
Unknown	237	277	327	264	234
Total Enrollment	6,860	7,140	7,261	7,022	7,012
% Minority	72.6	72.4	71.5	72.9	74.6

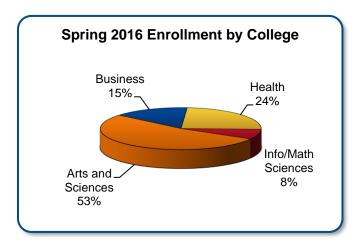


Other Ethnic Groups includes Am. Indian or Alaskan Native, Asian, Hispanic (of any race), Multiracial, Native Hawaiian or Other Pacific Islander, and Unknown.

# **Enrollment by Gender and College**

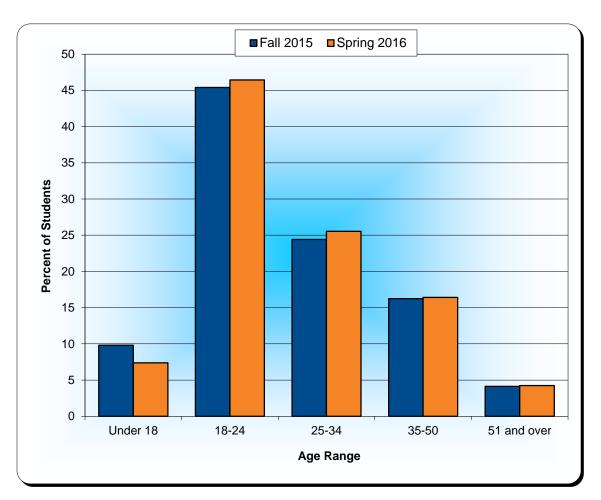
College	Male	Female	Total	Percent of Total	Male Percent	Female Percent				
	Fall 2015									
Arts and Sciences	1,137	2,519	3,656	52.1	31.1	68.9				
Business	446	582	1,028	14.7	43.4	56.6				
Health	240	1,540	1,780	25.4	13.5	86.5				
Info/Math Sciences	399	149	548	7.8	72.8	27.2				
Total	2,222	4,790	7,012	100.0	31.7	68.3				
		Spr	ing 2016							
Arts and Sciences	1,056	2,462	3,518	52.7	30.0	70.0				
Business	435	580	1,015	15.2	42.9	57.1				
Health	217	1,405	1,622	24.3	13.4	86.6				
Info/Math Sciences	374	146	520	7.8	71.9	28.1				
Total	2,082	4,593	6,675	100.0	31.2	68.8				





# **Enrollment by Age**

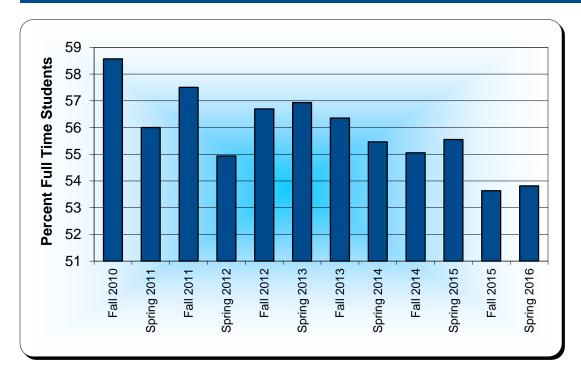
	Fall 20	)15	Spring 2016		
Age Range	Number of Students	Percent of Students	Number of Students	Percent of Students	
Under 18	688	9.8	493	7.4	
18-24	3,183	45.4	3,099	46.4	
25-34	1,712	24.4	1,705	25.5	
35-50	1,139	16.2	1,095	16.4	
51 and over	290	4.1	283	4.2	
Total	7,012	100.0	6,675	100.0	
Average Age	27		27		
Oldest Age	83		76		
Youngest Age	13		14		



Source: USG Data Warehouse

# **Enrollment by Full-Time/Part-Time Status**

Semester	Full Time	Part Time	Total	% Full Time
Fall 2010	3,868	2,736	6,604	58.6
Spring 2011	3,785	2,974	6,759	56.0
Fall 2011	3,945	2,915	6,860	57.5
Spring 2012	3,775	3,097	6,872	54.9
Fall 2012	4,048	3,092	7,140	56.7
Spring 2013	3,960	2,995	6,955	56.9
Fall 2013	4,092	3,169	7,261	56.4
Spring 2014	3,869	3,107	6,976	55.5
Fall 2014	3,866	3,156	7,022	55.1
Spring 2015	3,748	2,999	6,747	55.6
Fall 2015	3,761	3,251	7,012	53.6
Spring 2016	3,592	3,083	6,675	53.8



Note: Nine or more hours is considered full-time for graduate students and 12 or more for undergraduate students

# **Student Course Loads**

Fall 2015								
Status/Credit Hours	Number of Students	Percent of Students						
Part-Time								
1-5	409	5.8						
6-11	2,552	36.4						
Graduate (1-8)	290	4.1						
Total	3,251	46.4						
Full-Time								
12-15	3,272	46.7						
16+	354	5.0						
Graduate (9+)	135	1.9						
Total	3,761	53.6						
	Spring 2016							
Part-Time								
1-5	437	6.5						
6-11	2,395	35.9						
Graduate (1-8)	251	3.8						
Total	3,083	46.2						
Full-Time								
12-15	2,921	43.8						
16+	495	7.4						
Graduate (9+)	176	2.6						
Total	3,592	53.8						

Source: USG Data Warehouse

# **Enrollment by Student Major and College**

	Fall 2011	Fall 2012	Fall 2013	Fall 2014	Fall 2015
	College of Art	s and Scienc	es		
Associates and Certificates					
Int. Studies (Pre-Engineering)	58	57	67	81	100
Int. Studies (Pre-Pharmacy)	58	82	67	55	43
Integrative Studies (AA)	13	11	5	6	6
Integrative Studies (AS)	9	9	8	11	12
Office Administration	2				
Office Technology (Cert)	1				
Paralegal Studies	59	42	30	21	18
Paralegal Studies (Cert)	68	58	56	48	29
Bachelors					
Administrative Management	148	181	205	222	227
BA Liberal Studies	356	180	113	91	100
Biology	398	359	324	315	338
Biology with Teacher Cert	8	9	8	9	10
Chemistry	40	64	55	53	58
Communication & Media Studies	42	61	77	207	193
Criminal Justice	252	256	254	221	208
English	97	93	108	80	80
English with Teacher Cert	54	64	52	29	24
Film Production					19
History	75	61	59	44	41
History with Teacher Cert	51	52	45	36	39
Homeland Security/Emerg Mgmt					7
Integrative Studies (BS)	212	201	213	221	229
Legal Studies	117	145	109	108	110
Middle Grades Education	81	60	60	57	33
Music - General	47	48	41	47	13
Performing Arts					65
Philosophy	7	11	15	16	9
Political Science	85	68	59	56	56
Pre-Comm & Media Studies	101	111	130		1
Pre-Middle Grades Education	121	97	69	66	73
Pre-Music	13	8	19	10	
Psychology & Human Services	533	568	525	457	438
Sociology	78	94	87	88	78
Technology Management	79	81	75	40	44
Theatre	31	39	37	37	14
Undeclared	86	385	593	692	795
Transient Student			18	24	23
Masters					
Liberal Studies (Graduate)	37	43	40	56	57
Teaching English	11	14	12	9	
Psychology (Graduate)	19	33	33	28	27
Teacher Leadership				1	3
Criminal Justice				3	9
Masters of Arts in Teaching					26
Total	3,447	3,645	3,668	3,545	3,655

# **Enrollment by Student Major and College (continued)**

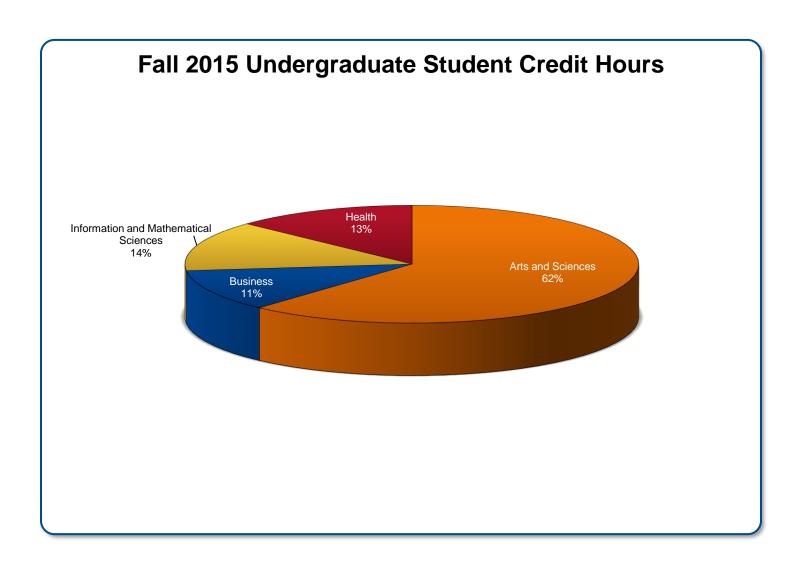
	Fall 2011	Fall 2012	Fall 2013	Fall 2014	Fall 2015
	· ·	of Business			
Bachelors					
Accounting	102	93	86	141	153
General Business	38	39	48	50	65
Management	99	98	90	140	153
Marketing	44	53	53	57	81
Pre-Business	605	558	571	441	343
Supply Chain Management	37	46	61	73	82
Masters					
Master of Business Admin.	120	118	126	146	151
Total	1,045	1,005	1,035	1,049	1,028
	College	of Health			
Bachelors					
Dental Hygiene	54	55	50	53	55
Nursing (Basic Licensure)	216	224	218	198	200
Nursing (RN Completion)	44	37	66	61	54
Pre-BSN (Basic Licensure)	796	780	765	643	608
Pre-BSN (RN Completion)	33	57	62	51	37
Pre-Dental Hygiene	127	116	108	135	156
Pre-RDH-BSDH (RDH Completion)	4	7	5	7	10
RDH-BSDH (RDH Completion)	1	5	10	8	2
Health Care Management	435	456	455	421	385
Health & Fitness Management	105	131	150	142	150
Masters					
Nursing (Graduate)	20	26	30	32	55
Health Administration	58	58	75	71	62
RN-MSN			2	2	4
Total	1,893	1,952	1,994	1,822	1,778
College of		& Mathematica			
Associates and Certificates					
Computer Network Technician (Cert)	23	11	8	6	
Computer Network Technology (AAS)	24	18	15	9	3
Information Technology (AAS)	13	18	16	17	21
Bachelors					
Computer Science	97	146	156	178	193
Information Technology (BIT)	171	182	205	198	185
Information Technology (BSIT)	36	39	35	38	38
Mathematics	65	60	49	54	39
Mathematics with Teacher Cert	15	24	27	35	17
Technology Management with CNET				28	24
Concentration					
Masters					
Master of Archival Studies	18	29	35	32	27
Teaching Mathematics	11	11	11	7	
Total	473	538	557	602	547
	School of Gr	aduate Studies			
Masters					
Master - No Degree	5	0	4	3	4

# **Student Credit Hours**

# **Undergraduate Credit Hours by Department**

		Fall	Fall	Fall	Fall	Fall
		Fall 2011	2012	2013	2014	2015
	Department	2011	2012	2013	2014	2015
	Department					2.002
	Biology					3,993
Arts and Sciences	Chemistry and Physics	F 400	F 700	5.004	5.050	3,440
Aits and ocicioes	English	5,409	5,709	5,934	5,856	6,106
	Humanities	9,800	9,738	9,762	8,922	8,643
	Interdisciplinary Studies	481	1,775	1,796	1,969	2,000
	Natural Sciences	8,316	8,156	8,026	7,794	
	Psychology	5,649	6,060	6,240	5,385	5,628
	Social Sciences	8,796	8,066	7,579	6,863	7,421
	Teacher Education	1,142	1,002	1,083	982	709
	Visual and Performing Arts	4,518	4,990	5,262	5,029	4,736
Total		44,111	45,496	45,682	42,800	42,676
	Department					
	Business	7,397				
	Law, Economics, Accounting,		3,522	3,831	3,972	4,242
Business	and Finance					
	Management, Marketing and		3,337	3,538	3,838	3,718
	Supply Chain Management					
Total		7,397	6,859	7,369	7,810	7,960
	Department					
	Nursing	4,636	4,707	4,555	4,365	4,245
Health	Dental Hygiene	759	628	599	634	667
	Health Care Management	2,910	3,417	3,723	3,345	2,877
	Health Fitness Management	706	1,058	1,117	991	1,194
Total		9,011	9,810	9,994	9,335	8,983
Information and	Department					
Mathematical	Information Technology	2,686	2,773	2,811	2,868	2,869
Sciences	Mathematics	5,254	5,566	5,554	5,522	6,683
Total		7,940	8,339	8,365	8,390	9,552
	Learning Support	1,534	1,787	1,695	1,301	
Other	Enrollment Management					974
	Other	923	1,076	1,041	909	83
University Total		70,916	73,367	74,146	70,551	70,235

Learning Support included into either the English or Mathematics departments.
 Source: Banner SIS



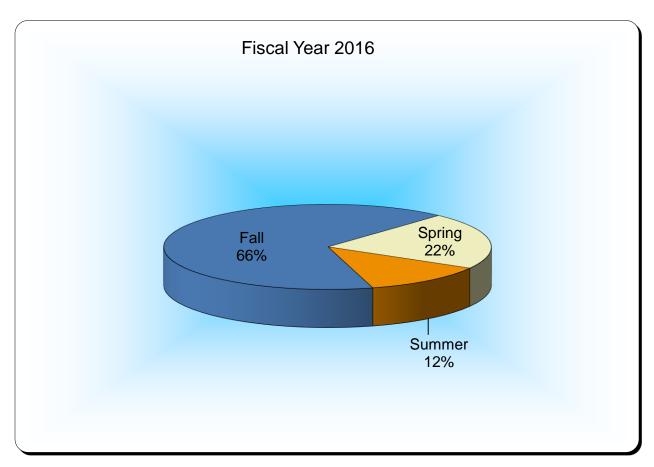
# **Graduate Credit Hours by Program**

		Fall 2011	Fall 2012	Fall 2013	Fall 2014	Fall 2015
University Total		2,136	2,297	2,576	2,687	2,840
	Degree Program					
	Master of Arts in Liberal Studies	225	260	238	330	355
	Master of Teaching in English	89	96	96	69	
Arts and Sciences	Master of Psychology	171	278	262	235	214
7 0 0	Master of Teaching in Teaching Leadership				5	21
	Master of Criminal Justice				12	48
	Masters of Arts in Teaching					227
Total		485	634	596	651	865
Business	Degree Program					
Dusiness	Master of Business Administration	868	812	889	1,024	985
Total		868	812	889	1,024	985
	Degree Program					
Health	Master of Science in Nursing	147	157	197	192	333
	RN-MSN			13	10	21
	Master of Health Administration	432	442	595	567	471
	No Degree				3	6
Total		579	599	805	772	831
Information and	Degree Program					
Mathematical	Master of Teaching in Mathematics	81	78	85	51	
Sciences	Master of Archival Studies	123	174	201	189	159
Total		204	252	286	240	159

# **New Student Enrollment**

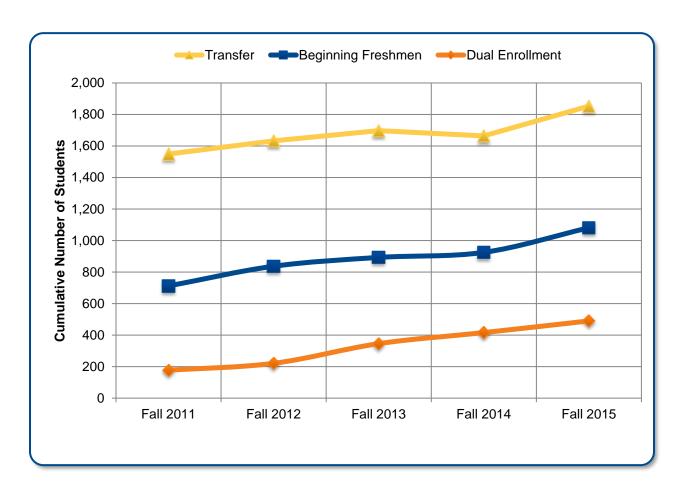
# By Semester and Term

Term	FY 2012	FY 2013	FY 2014	FY 2015	FY 2016
Summer	602	519	505	369	376
Fall	1,699	1,779	1,836	1,822	2,025
Spring	768	755	683	641	659
Total	3,069	3,053	3,024	2,832	3,060



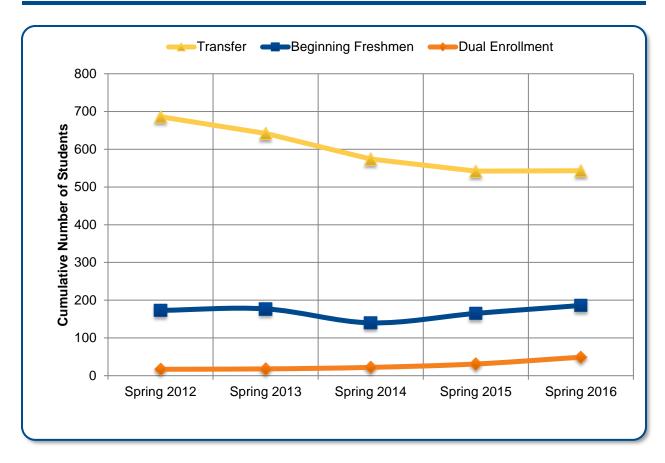
#### Fall Semesters

	Fall 2011	Fall 2012	Fall 2013	Fall 2014	Fall 2015
Dual Enrollment	177	221	346	416	490
Beginning Freshmen	535	616	547	509	591
Transfer	837	796	805	739	772
Graduate	114	104	112	125	146
Other	36	42	26	33	26
Total	1,699	1,779	1,836	1,822	2,025



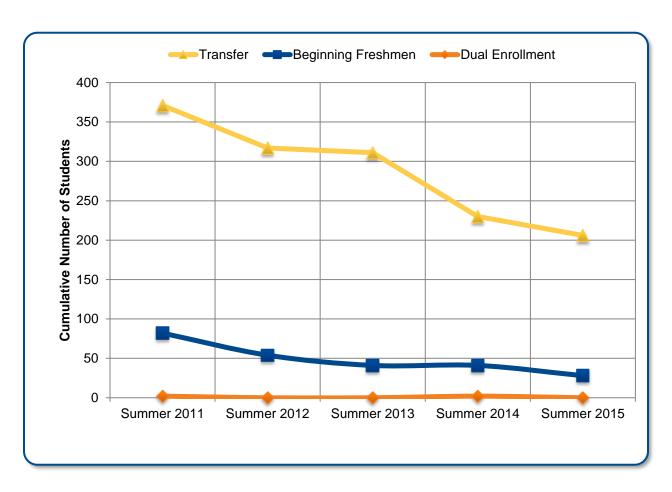
# **Spring Semesters**

	Spring 2012	Spring 2013	Spring 2014	Spring 2015	Spring 2016
Dual Enrollment	17	18	22	31	49
Beginning Freshmen	156	159	118	134	137
Transfer	513	465	434	377	357
Graduate	46	77	81	73	82
Other	36	36	28	26	34
Total	768	755	683	641	659



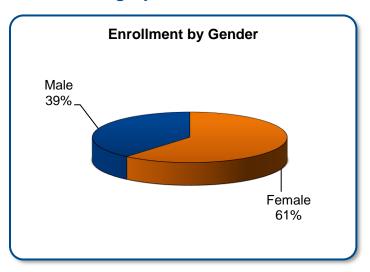
#### **Summer Semesters**

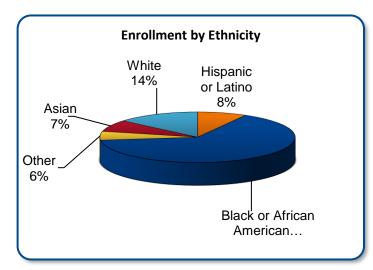
	Summer 2011	Summer 2012	Summer 2013	Summer 2014	Summer 2015
Dual Enrollment	2	0	0	2	0
Beginning Freshmen	80	54	41	39	28
Transfer	289	263	270	189	178
Graduate	18	13	24	19	33
Other	213	189	170	120	137
Total	602	519	505	369	376



# **First-Time Full-Time Freshmen**

### **Demographics**





The ethnicity group "Other" is formed by combining students who are Native Hawaiian or Other Pacific Islander, Two or More Races, or their ethnicity is unknown because their ethnicity group is less than or equal to twenty students.

**Top Six Feeder High Schools** 

High School	Number of Students	
Morrow High School	26	
Forest Park Senior High School	22	
Fayette County High School	13	
Mundy's Mill High School	12	
Jonesboro High School	12	
Woodland High School	11	

**Top Six Majors** 

Major	Number of Students	
Pre-BSN - Basic Licensure	96	
Biology	60	
Pre-Business	59	
Undeclared	47	
Int. Studies - Pre-Engineering	36	
Computer Science	34	

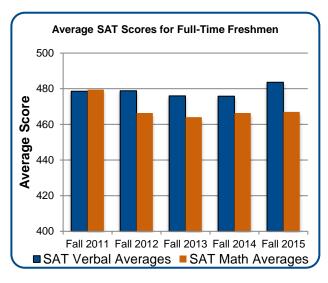
**Top Ten Counties** 

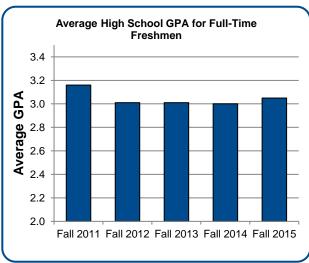
County	Number of Students
Clayton	123
DeKalb	59
Henry	58
Fulton	46
Fayette	36
Gwinnett	14
Cobb	14
Chatham	11
Muscogee	11
Richmond	11

Source(s): USG Data Warehouse, Banner SIS

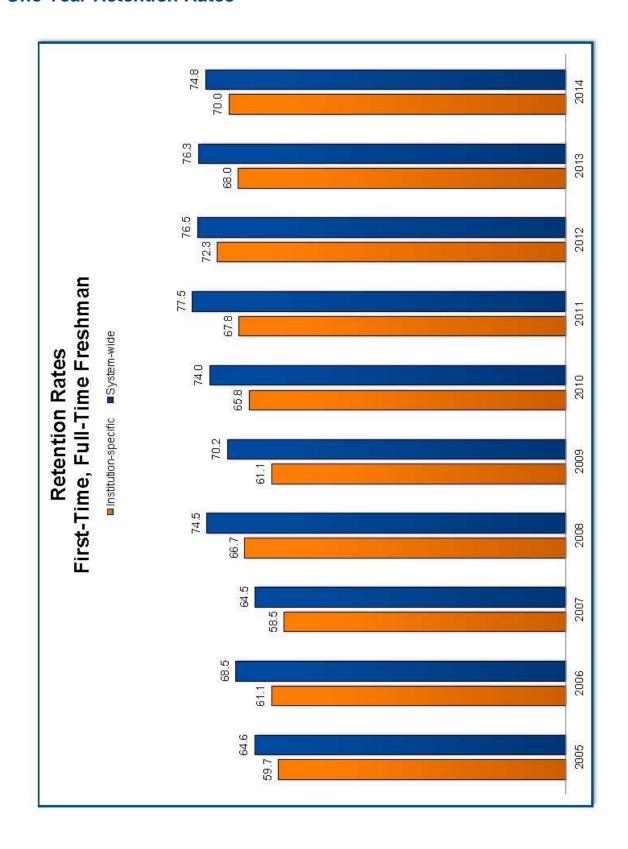
Test Scores and High School GPAs

	Fall 2011	Fall 2012	Fall 2013	Fall 2014	Fall 2015	
ACT						
Number of students who took ACT	178	218	214	228	277	
Composite Average	19.6	19.5	19.8	20.0	20.0	
SAT						
Number of students who took SAT	298	382	334	291	326	
Verbal Average	479	479	476	476	484	
Math Average	479	466	464	466	467	
High School GPA						
3.50-4.00	97	83	64	68	102	
3.00-3.49	125	151	147	140	147	
2.50-2.99	105	169	165	150	149	
2.00-2.49	22	56	39	46	64	
<2.00	0	0	0	0	1	
Total	349	459	415	404	463	
Average	3.16	3.01	3.01	3.00	3.05	

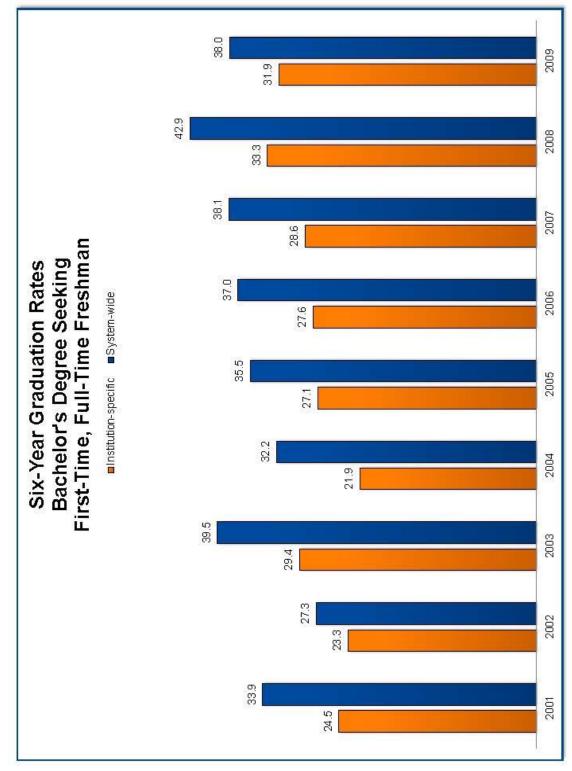




# **One Year Retention Rates**



# Six Year Bachelor's Degree Graduation Rates

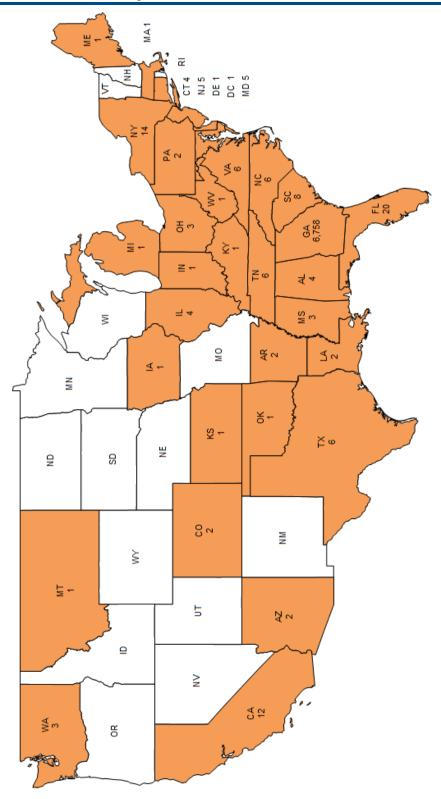


# Fall Enrollment by Georgia County

County	Fall 2011	Fall 2012	Fall 2013	Fall 2014	Fall 2015
Clayton	1,751	1,811	1,835	1,675	1,630
Henry	1,205	1,279	1,305	1,290	1,306
Fulton	835	785	787	780	818
DeKalb	856	855	836	797	783
Fayette	603	619	680	700	699
Rockdale	181	195	193	207	190
Coweta	116	123	129	148	144
Spalding	151	176	155	143	134
Gwinnett	107	116	116	122	128
Newton	109	117	125	108	110
Cobb	98	102	92	90	79
Other Georgia Counties	654	672	720	695	737
Total Georgia Students	6,666	6,850	6,973	6,755	6,758
Out-of-State/Country Students	194	290	288	267	254
Total Enrollment	6,860	7,140	7,261	7,022	7,012

Source: USG Data Warehouse, Banner SIS

Fall 2015 Enrollment by State



# Fall Enrollment by Country of Origin

Country	Fall 2011	Fall 2012	Fall 2013	Fall 2014	Fall 2015
Saudi Arabia	1	2	33	45	17
United Kingdom/Gr Britain	9	11	15	10	16
Ireland	3	8	4	6	6
Nigeria	3	1	3	7	5
India	2	1	3	3	5
Germany	2	4	1	2	3
Spain	3	2	1	2	4
Kenya	2	3	3	2	2
Sweden	1	1	3	2	3
Other	30	27	33	36	30
Total	56	60	99	115	91
Total Countries Represented	29	31	35	37	30

# **Our Faculty**



### 2015–16 Full-Time Instructional Faculty

#### Effective 10/9/2015

#### **COLLEGE OF ARTS & SCIENCES**

#### Dean

Nasser Momayezi, PhD, Professor, Tenured

#### **Associate Dean**

John G. Campbell, PhD, Professor, Tenured

#### **Assistant Dean**

R.B. Rosenburg, PhD, Professor, Tenured

#### Biology

#### **Department Chair**

Michelle A. Furlong, PhD, Professor, Tenured

#### **Professors**

Jere Ann Boudell, PhD, Tenured Stephen C. Burnett, PhD, Tenured Jacqueline A. Jordan, PhD, Tenured Francine Norflus, PhD, Tenured

#### **Associate Professors**

J. Yvette Gardner, PhD, Tenured Christopher H. Kodani, PhD, Tenured Paul D. Melvin, PhD, Tenured Barbara E. Muslof, PhD, Tenured

#### **Assistant Professors**

Nikki T. Sawyer, PhD Anne M. Showalter, PhD Candidate

#### **Senior Lecturer**

Renee E. McFarlane, MS

#### Lecturers

Diane E. Day, PhD Julie E. Morgan, ABD

#### **Chemistry and Physics**

#### **Department Chair:**

Patricia N. Todebush, PhD, Tenured

#### **Professors**

Caroline E. Clower, PhD, Tenured Thomas Eaves, EdD, Tenured Tatiana A. Krivosheev, PhD, Tenured

#### **Associate Professors**

Augustine O. Agyeman, PhD, Tenured Bram Seth Boroson, PhD, Tenured Susan F. Hornbuckle, PhD, Tenured Jonathan T. Lyon, PhD, Tenured Richard Singiser, PhD, Tenured

#### **Assistant Professors**

Aubrey L. Dyer, PhD Emily A. Harbert, PhD John J. Meyers, PhD

#### Lecturer

Michael P. Kirberger, PhD

#### **English**

#### **Department Chair**

Barbara A. Goodman, PhD, Professor, Tenured

#### **Professors**

Brigitte F. Byrd, PhD, Tenured Susan E. Copeland, PhD, Tenured Gwendolyn Harold, PhD, Tenured Gregory V. McNamara, PhD, Tenured Kathryn J. Pratt Russell, PhD, Tenured Robert A. Vaughan, PhD, Tenured, Dean of Graduate Studies

#### **Associate Professors**

Mary R. Lamb, PhD, Tenured Eugene A. Ngezem, PhD, Tenured Robert R. Pfeiffer, PhD, Tenured Patricia A. Smith, EdD, Tenured

#### **Assistant Professors**

Khalilah O. Ali, PhD Cantice G. Greene, PhD Sipai Klein, PhD Jennifer M. Parrott, PhD Christopher J. Ritter, PhD Amy D. Sanford, PhD

#### Lecturers

Margaret W. Fletcher, PhD Stephanie A. Richardson, ABD

#### **Humanities**

#### **Department Chair**

Adam Tate, PhD, Professor, Tenured

#### **Professors**

Alexander Hall, PhD, Tenured,
Director, Honors Program
Ronald L. Jackson, PhD, Tenured
Edward Joe Johnson, PhD, Professor, Tenured
Christopher J. Ward, PhD, Tenured

#### **Associate Professors**

David Gilbert, PhD, Tenured Randall S. Gooden, PhD, Tenured Todd D. Janke, PhD, Tenured Kathryn W. Kemp, PhD, Tenured Marko H. Maunula, PhD, Tenured Dennis R. Miller, PhD, Tenured

#### **Assistant Professors**

Jelani M. Favors, PhD Andrew P. Kurt, PhD Maria Vickery, PhD Carol L. White, PhD

#### Lecturers

Benjamin L. Buckley, PhD Aaron A. Dopf, PhD Roberto Gilbraltik, PhD Sanjay Lal, PhD

#### **Interdisciplinary Studies**

#### **Department Chair:**

LaJuan E. Simpson -Wilkey, PhD, Professor, Tenured

#### **Professor**

Christie H. Burton, EdD, Tenured

#### **Associate Professor**

Thomas W. Garsombke, PhD

#### **Assistant Professors**

Xueyu Cheng, PhD Shannon M. Cochran, PhD Bryan T. LaBrecque, MBA Michael M. Lindsay, PHD

#### Lecturers

Vangela C. Humphries, MA Marla R. Stewart, MA

#### **Psychology**

#### **Department Chair:**

Donna W. McCarty, PhD, Professor, Tenured

#### **Professors**

Catherine G. Deering, PhD, Tenured Antoinette R. Miller, PhD, Tenured

#### **Associate Professors**

Eric M. Bridges, PhD, Tenured Mark Daddona, PhD, Tenured Deborah F. Deckner-Davis, PhD, Tenured Erica J. Gannon, PhD, Tenured Brian M. Goldman, PhD, Tenured Pinar Gurkas, PhD, Tenured Samuel J. Maddox, PhD, Tenured J. Celeste Walley-Jean, PhD, Tenured

#### **Assistant Professors**

Pearl S. Chang, PhD Christina M. Grange, PhD Charlie L. Harris, PhD Stella Michael-Makri, PhD Eckart Werther, PhD

#### Lecturer

Nichelle Jackson-Gause, MA

#### **Social Sciences**

#### **Department Chair**

Mara A. Mooney, JD, Associate Professor, Tenured

#### **Professors**

Rodger A. Bates, PhD, Professor, Tenured Kevin P. Demmitt, PhD, Tenured Provost and Vice President for Academic Affairs Erman W. Khan, PhD, Tenured Karen B. Young, PhD, Tenured

#### **Associate Professors**

Augustine E. Ayuk, PhD, Tenured Matthew S. Cornick, JD, Tenured Joseph Corrado, PhD, Tenured Jason Davis, PhD, Tenured Lisa Holland-Davis, PhD, Tenured Sheryne M. Southard, JD, Tenured

#### **Assistant Professors**

Andrea Allen, MS Laura Anne Dean, PhD Antoinette S. France-Harris, JD Abigail F. Kolb, MS Joshua R. Meddaugh, PhD

#### Lecturers

Taralyn C. Keese, MSW Lawrence K. Menter, JD

#### **Teacher Education**

#### **Department Chair**

Shayla Mitchell, PhD, Associate Professor, Tenured, Interim

#### **Professor**

Mary N. Hollowell, PhD, Tenured

#### **Associate Professors**

Dennis Attick, PhD, Tenured Erica K. Dotson, PhD, Tenured Mari Ann Roberts, PhD, Tenured Winifred C. Nweke, PhD

#### **Assistant Professors**

Charles Elfer, Sr., PhD Mandy E. Lusk, PhD

#### Lecturers

Beverly Ann Garner, MEd Rosetta L. Riddle, EdS

#### **Visual and Performing Arts**

#### **Department Chair**

Susan M. Tusing, PhD, Professor, Tenured

#### **Professors**

Virginia A. Bonner, PhD, Tenured Thomas J. Hynes, Jr., PhD, Tenured President Michiko Otaki, DMA, Tenured Steven A. Spence, PhD, Tenured Kurt-Alexander N. Zeller, DMA, Tenured

#### **Associate Professors**

Alan R. Clark, PhD, Tenured Christina T. Howell, PhD, Tenured Mark May, PhD, Tenured Susan L. McFarlane-Alvarez, PhD, Tenured Shontelle Thrash, MFA, Tenured Alan Caomin Xie, MFA, Tenured

#### **Assistant Professors**

Brian S. Amsden, PhD Richard E. Bell, DMA Michael C. Fuchs, DMA Jonathan Mark Harris, MFA Kathleen M. Kelly, MFA Shandra L. McDonald, MFA Derrick T. Vanmeter, MFA Mark J. Watson, PhD

#### Instructor

Nancy S. Conley, MM

#### **COLLEGE OF BUSINESS**

#### Dean

Avinandan Mukherjee, PhD, Professor, Tenured

#### **Associate Dean**

Louis F. Jourdan, PhD, Professor, Tenured

#### **Assistant Dean**

Judith Ogden, JD, Associate Professor, Tenured

#### Accounting, Business Law, Economics, and Finance

#### **Professors**

Marcus Gaddis, PhD Chen-Miao Lin, PhD, Tenured Canchepura Narayanaswamy, PhD, Tenured Adel Novin, PhD, Tenured

#### **Associate Professors**

Khamis M. Bilbeisi, PhD Ali Dadpay, PhD, Tenured Nikki M. Finlay, PhD, Tenured Reza Kheirandish, PhD, Tenured Louis Orchard, PhD, Tenured

#### **Assistant Professor**

Jesse Zinn, PhD

#### Lecturers

Dustin Micah Grant, MA Gay Solomon, MA

#### Management, Supply Chain Management, Marketing, and Intl. Business

#### **Professors**

Diane Fulton, PhD, Tenured Craig Hill, PhD, Tenured Gary L. May, PhD, Tenured George E. Nakos, DBA, Tenured Alphonoso Ogbuehi, DBA, Tenured Margaret Thompson, PhD, Tenured Anita Whiting, PhD, Tenured

#### **Associate Professors**

David Furman, PhD, Tenured Mario Norman, PhD, Tenured

#### **Assistant Professors**

Carin A. Lightner-Laws, PhD Keith E. Miller, PhD Leon C. Prieto, PhD

#### **Senior Lecturers**

Ronald Dulaney, MBA John Mascaritolo, MBA

## **COLLEGE OF HEALTH**

#### Dean

Lisa W. Eichelberger, DSN, Professor, Tenured

## **School of Nursing**

## **Department Chair**

Betty Glenn Lane, PhD, Professor, Tenured

#### **Professor**

Sue Ellen Bingham, DSN, Tenured

#### **Associate Professors**

Susan A. Ashford, PhD Jennell P. Charles, PhD, Tenured Victoria Foster, PhD, Tenured Misi Grace Nteff, DNP Susan J. Sanner, PhD

## **Assistant Professors**

Nancy Capponi, MSN Debra J. Cody, PhD Susan L. Estes, MS Barbara Lofton, PhD Sharon Jane Shaw, MS Charlotte E. Swint, DNP Deonna Tanner. PhD

## **Instructors**

Jennie S. Bergen, MSN
Elicia S. Collins, MSN
Charlette C. DeLoach, MS
Han Ngoc Dong, MSN
Susan Gronka, MSN
Emily Kilburg, MSN
Laura K. Phillips, MSN
Judith G. Ruvalcaba, MSN
Lisa Smiley, MSN
Dina Swearngin, MSN
Keri Varner, MSN
Colleen A. Walters, MSN
Barbara A. Wiggs, MSN

## **Dental Hygiene**

#### **Department Chair**

Susan I. Duley, EdD, Professor

## **Associate Professor**

Wanda G. Barnes, PhD, Tenured

#### **Professor**

Ximena Zornosa, DMD, Tenured

## **Assistant Professor**

Joanna Harris-Worelds, MS

## **Health Care Management**

## **Department Chair**

Peter G. Fitzpatrick, EdD, Professor, Tenured

## **Professor**

Thomas McIlwain, PhD, Tenured

## **Associate Professors**

Ronald Fuqua, PhD, Tenured Scott M. Stegall, PhD, Tenured

## **Assistant Professors**

John Bryan, PhD Maria K. Butler, DPH Michael E. Dalmat, PhD Harold Neumeier, PhD Kendolyn Smith, DPh Meri Stegall, PhD Jocelyn L. Steward, PhD

## **Senior Lecturer**

Deborah M. Gritzmacher, MS

## Lecturer

Latrina Walden, MHA

## **Health Fitness Management**

## **Professor**

Melaine Poudevigne, PhD, Tenured

## **Assistant Professor**

Hae Ryong Chung, PhD Chris Pitsikoulis, EdD

## COLLEGE OF INFORMATION AND MATHEMATICAL SCIENCES

#### Dean

Lila Roberts, PhD, Professor, Tenured

## **Information Technology**

## **Department Chair**

Lila Roberts, PhD, Professor, Tenured, Interim

#### **Professors**

Shakil Aktar, PhD, Tenured Muhammad Rahman, PhD, Tenured

## **Associate Professors**

Byron A. Jeff, PhD, Tenured Junfeng Qu, PhD, Tenured

## **Assistant Professor**

Ken D. Nguyen, PhD

## **Senior Lecturers**

Larry D. Booth, MS John S. Burningham, DIT

#### Lecturer

Jillian Jones, MS

## **Mathematics**

## **Department Chair**

Chaogui Zhang, PhD, Associate Professor, Tenured

## **Professors**

Anthony Giovannitti, PhD, Tenured Weihu Hong, PhD, Tenured Kelli L. Nipper, PhD, Tenured

#### **Associate Professors**

Christian Barrientos, PhD, Tenured Michael Dancs, PhD, Tenured Elliot Krop, PhD, Tenured Catherine A. Matos, PhD, Tenured Christopher Raridan, PhD, Tenured David B. Williams, PhD, Tenured

## **Assistant Professors**

Scott M. Bailey, PhD Keith Driscoll, PhD Tamara Pearson, PhD Anthony Stinson, PhD

## **Senior Lecturer**

Jelinda Spotorno, MS

#### Lecturers

Jennifer Harris, MAT Bille May, MAT Sonal Patel, MS Aaron A. Rafter, MAT Matthew Smith, MAT

## **Archival Studies**

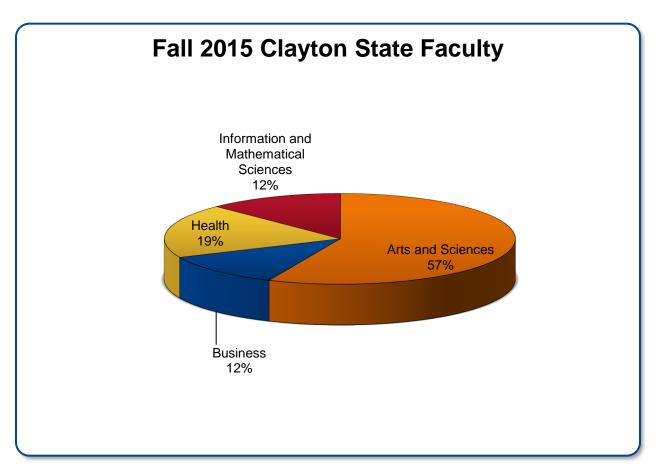
#### **Assistant Professors**

Joshua F. Kitchens, MAS Seth Shaw, MS

# Fall 2015 Full-Time Instructional Faculty

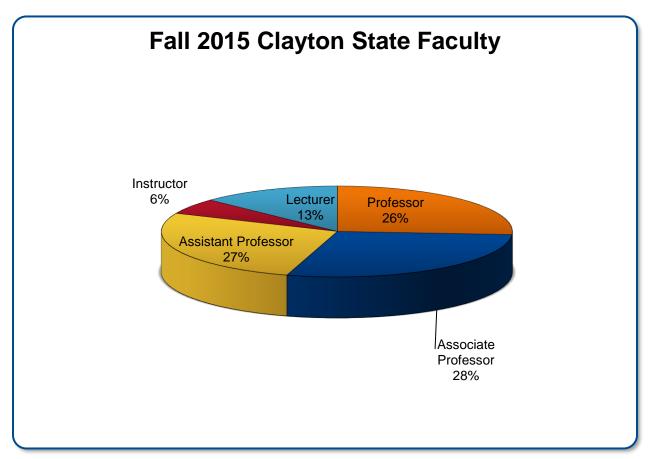
## By College

College	Total Faculty	% Tenured	% Female	% Male	% Minority
Arts and Sciences	141	58.2	53.9	46.1	31.2
Business	29	65.5	27.6	72.4	31.0
Health	48	25.0	81.3	18.8	20.8
Information and Mathematical Sciences	31	48.4	29.0	71.0	41.9
Total	249	51.4	53.0	47.0	30.5



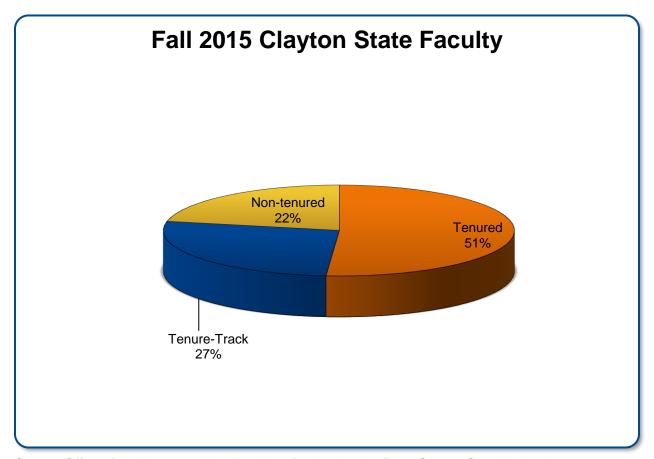
## By Rank

College	Profe	essor		ciate essor		stant essor	Instr	uctor	Lect	urer	To	otal
	#	%	#	%	#	%	#	%	#	%	#	%
Arts & Sciences	38	27.0	46	32.6	39	27.7	1	0.7	17	12.1	141	56.6
Business	13	44.8	8	27.6	4	13.8	0	0.0	4	13.8	29	11.6
Health	8	16.7	8	16.7	17	35.4	13	27.1	2	4.2	48	19.3
Information and Mathematical Sciences	6	19.4	9	29.0	7	22.6	0	0.0	9	29.0	31	12.4
Total	65	26.1	71	28.5	67	26.9	14	5.6	32	12.9	249	100.0



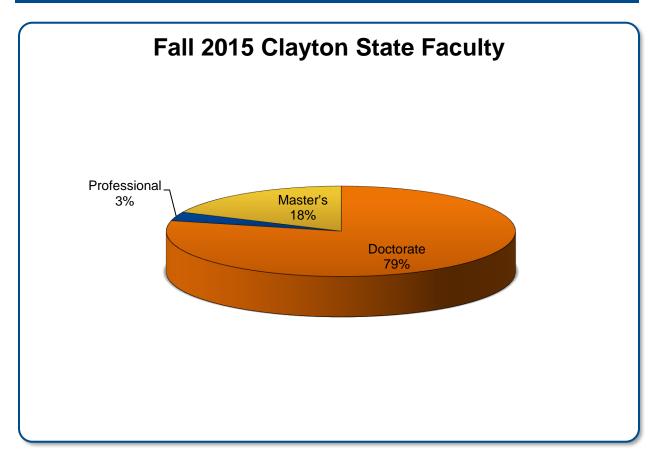
# By Tenure Status

College	Ten	ured	Tenure	e-Track	Non-t	enured	To	otal
	#	%	#	%	#	%	#	%
Arts and Sciences	81	57.9	41	29.3	18	12.9	140	56.5
Business	19	65.5	5	17.2	5	17.2	29	11.7
Health	12	25.0	14	29.2	22	45.8	48	19.4
Information and Mathematical Sciences	15	48.4	7	22.6	9	29.0	31	12.5
Total	127	51.2	67	27.0	54	21.8	248	100.0



# By Highest Degree

College	Doctorate	Professional	Master's	Total
Arts and Sciences	121	6	14	141
Business	25	0	4	29
Health	29	0	19	48
Information and Mathematical Sciences	21	2	8	31
Total	196	8	45	249



## 2015-16 Graduate Faculty

## **School of Graduate Studies Dean**

Robert Vaughan, Dean, School of Graduate Studies

## **Graduate Program Directors**

Dennis G. Attick, Master of Education in Teacher Leadership

Susan Copeland, Master of Arts in Liberal Studies Jason Davis, Master of Science in Criminal Justice Charles Elfer, Master of Arts in Teaching History Victoria Foster, Master of Science in Nursing Emily Harbert, Master of Arts in Teaching Biology Joshua Kitchens, Master of Archival Studies Samuel J. Maddox, Master of Science in Psychology Applied Developmental

Thomas McIlwain, Master of Health Administration Kelli L. Nipper, Master of Arts in Teaching Mathematics

Judith Ogden, Master of Business Administration Mari Roberts, Master of Arts in Teaching Education Patricia A. Smith, Master of Arts in Teaching English

J. Celeste Walley-Jean, Master of Science in Clinical Psychology

## **Graduate Faculty**

Andrea Allen Susan A. Ashford Augustine E. Ayuk Scott Bailey Rodger A. Bates Khamis Bilbeisi Virginia Bonner Jere A. Boudell Eric M. Bridges John Bryan Benjamin L. Buckley George Bullard Stephen C. Burnett Christie H. Burton Brigitte F. Byrd John G. Campbell Pearl S. Chang Jennell Charles A. Randall Clark Shannon M. Cochran Debra J. Cody Joseph Andrew Corrado Ali Dadpay Michael Dalmat Michael Dancs Laura A. Dean Deborah F. Decker Catherine Deering Aaron Dopf Erica K. Dotson **Thomas Eaves** Lisa Wright Eichelberger Qui Fang Jelani Favors Nikki M. Finlay Peter G. Fitzpatrick Diane J. Fulton Ronald M. Fuqua Michelle A. Furlong David Furman Erica J. Gannon Nichelle J. Gause **David Gilbert** Anthony Giovannitti Brian M. Goldman Randall Gooden Barbara Goodman Christina M. Grange Pinar Gurkas Alexander Hall Christa Hardy Gwendolyn Harold Charlie L. Harris Craig A. Hill Lisa D. Holland-Davis Mary Nix Hollowell Weihu Hong Ronald L. Jackson Todd D. Janke E. Joe Johnson Louis F. Jourdan, Jr. Kathryn Kemp Emran W. Khan Reza Kheirandish

Sipai Klein Abigail Kolb Elliot J. Krop Andrew Kurt Mary R. Lamb Betty Glenn Lane Chen-Miao Lin Barbara Lofton Mandy Lusk Marko Maunula Gary L. May Donna W. McCarty Gregory V. McNamara Joshua Meddaugh Lawrence Menter Stella Michael-Makri Antoinette R. Miller Keith E. Miller Shayla L. Mitchell Nasser Momayezi Mara A. Mooney Avinandan Mukherjee George E. Nakos C. R. Narayanaswamy Eugene Ngezem Ken D. Nguyen Francine N. Norflus Mario V. Norman Adel M. Novin M. Grace Nteff Winifred C. Nweke Sue Ellen Odom

Louis Xavier Orchard Melanie Poudevigne Leon C. Prieto Junfena Qu Christopher P. Raridan Lila F. Roberts R.B. Rosenburg Kathryn J. Pratt Russell Amy D. Sanford Seth Shaw LaJuan Simpson-Wilkey Patricia A. Smith Steven A. Spence Michiel Scott Stegall MeriBeth Stegall Anthony B. Stinson Terri Williams Summers **Charlotte Swint** Deonna M. Tanner Adam Tate Margaret A. Thompson Patricia M. Todebush Susan Tusing Christopher J. Ward **Eckart Werther** Carol L. White Anita H. Whiting David B. Williams Chaoqui Zhang Jesse Zinn

Cheryl Oestreicher

Alphonso O. Ogbuehi

Source: School of Graduate Studies, Clayton State University

## 2015-16 Instructional Faculty Committee Memberships

## **Faculty Senate**

Gail Barnes
Marcia Butler
Debra Cody
Kevin Demmitt
Randall Gooden, Chair
Laura Herndon

Craig Hill
Tim Hynes
Kathryn Kemp
Reza Kheirandish

Adam Kubik

John Mascaritolo
Catherine Matos
Barbara Musolf
JunFeng Qu
Chris Pitsikoulis
Muhammad Rahman
Chris Raridan
Kathryn Pratt Russell
Charlotte Swint
Celeste Walley-Jean

## **Undergraduate Curriculum Committee**

## (Subcouncil of Faculty Senate)

Andrea Allen
Augustine Ayuk
Larry Booth
Pearl Chang
Ron Fuqua
Anthony Giovannitti
Becky Gmeiner

David Greenebaum

Byron Jeff Kathryn Kemp Jill Lane Catherine Matos Joshua Meddaugh Kara Mullen George Nakos Leon Prieto Judy Ruvalcaba

Richard Singiser, Chair

Jocelyn Steward, Assistant Chair

Dina Swearngin
Dee Tanner, Secretary
David Williams

## **Academic Policy Committee**

## (Subcouncil of Faculty Senate)

Debra Cody Ali Dadpay Keith Driscoll Thomas Jackson, Jr. John Mascaritolo, Chair Joshua Meddaugh Stella Michael-Makri

Jill Lane

Chris Pitsikoulis Charlotte Swint

## **Faculty Affairs Committee**

## (Subcommittee of the Provost's Office)

Marcia Butler Victoria Foster Pinar Gurkas

Leon Prieto Seth Shaw, Chair Joan Taylor

Barbara Musolf, Co-Chair

## **Student Affairs Committee**

## (Subcommittee of the Provost's Office)

Augustine Ayuk Scott Bailey Khamis Bilbeisi Laura Herndon

**Dennis Miller** 

Chris Pitsikoulis Chris Stotelmyer Charlotte Swint Eckart Werther

## **UNIVERSITY Promotions and Tenure Committee**

Stephen Burnett George Nakos Sue Odom

Muhammad Rahman

Chris Ward Tammy Wilson Karen Young

## **Faculty Development Committee**

## Subcommittee of the Provost's Office

Nancy Capponi Micheal Dancs

Reza Kherandish

Sipai Klein Justin Mays, Chair

## **Honor Program Council**

Keith Driscoll Alex Hall Jeff Jacobs Stephen Jenkins Alphonso Ogbuehi Dina Swearngin Rosario Vickery

## **Graduate Council**

## (Subcommittee of the Provost's Office)

Dennis Attick
Susan Copeland
Jason Davis
Charles Elfer
Victoria Foster
Emily Harbert
Charlie Harris
Craig Hill
Reza Kheirandish

Joshua Kitchens Elliott Krop Samuel Maddox Thomas McIlwain
Erin Nagel
Kelli Nipper
Judith Ogden
Melanie Poudevigne
Chris Raridan
Mari Roberts
Patricia Smith
Elizabeth Taylor

Robert Vaughan, Chair J. Celeste Walley-Jean

## **Institutional Review Board**

## (Subcommittee of the Provost's Office)

Jennell Charles, Vice Chair Michael Dalmat Diane Day Charlie Harris Jill Lane

Keith Miller, Chair Erin Nagel Fran Norflus Mario Norman Junfeng Qu Tamara Pearson

Felisha Shepard-White, Secretary

Keesha White

## **University Faculty Smith Award Committee**

## (Subcommittee of the Provost's Office)

Christina Grange
Lou Orchard

Jocelyn Steward Anthony Stinson

# **Our Finances**

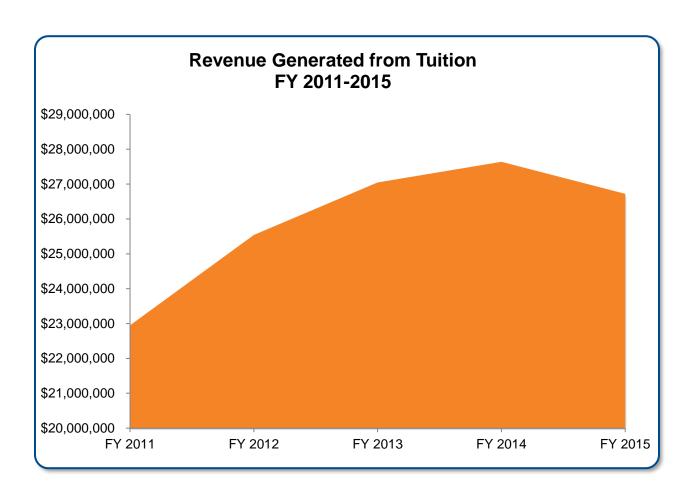




# **Tuition Revenue**

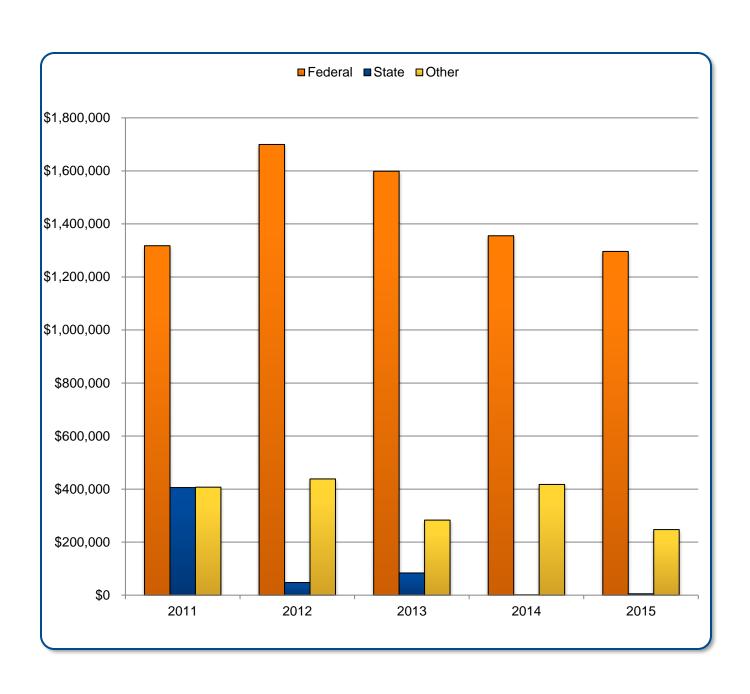
## FY 2011 - 2015

Fiscal Year	Revenue
2011	\$22,945,975
2012	\$25,539,502
2013	\$27,046,979
2014	\$27,639,047
2015	\$26,720,928



# **Grants & Contracts by Type**

	2011	2012	2013	2014	2015
Federal	\$1,317,854	\$1,699,610	\$1,598,746	\$1,355,357	\$1,296,257
State	\$405,746	\$47,607	\$83,684	\$1,500	\$5,165
Other	\$407,221	\$438,290	\$283,036	\$417,475	\$247,269
Total	\$2,130,821	\$2,185,507	\$1,965,466	\$1,774,332	\$1,548,691



# **Education and General Fund Expenditures by Function**

Function of Expenditures	FY 201		FY 2012	8	FY 2013	8	FY 2014	4	FY 2015	2
				%		%		%		%
Instruction	\$29,006,935	42%	\$32,628,765	53%	\$31,029,101	20%	\$32,500,144	52%	\$33,098,496	52%
Research	\$13,689	%0	\$8,788	%0	\$55,716	%0	\$47,444	%0	\$35,683	%0
Public Service	\$848,903	1%	\$844,641	1%	\$965,261	7%	\$938,279	1%	\$905,749	1%
Academic Support	\$10,501,386	15%	\$11,014,258	18%	\$11,593,336	19%	\$10,679,102	17%	\$10,560,758	17%
Student Services	\$8,319,435	12%	\$7,556,589	12%	\$8,640,899	14%	\$8,753,002	14%	\$9,403,402	15%
Institutional Support	\$9,155,955	13%	\$9,331,134	15%	\$10,017,301	16%	\$10,051,268	16%	\$9,337,652	15%
Operation & Maint. of Plant	\$10,550,730	15%	* * * *		* * * *		* * * *		* * * *	
Total	\$68,397,033	100%	\$61,384,175	100%	\$62,301,614	100%	\$62,969,239	100%	\$63,341,740	100%
Due to recent IPEDS reporting	EDS reporting		les, the Opera	ation &	Maint. of Plar	nt Expe	changes, the Operation & Maint. of Plant Expenditure for FY 2012 is allocated between	2012 is	allocated bet	ween

other functions

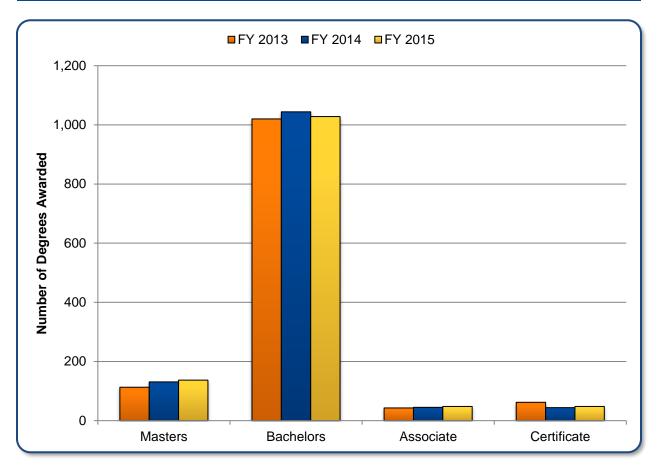
# **Our Graduates**



# FY 2013 – 2015 Degrees Conferred

# Total Degrees Conferred by Degree Level

	FY 2013	FY 2014	FY 2015
Masters	113	131	137
Bachelors	1,020	1,044	1,028
Associate	43	45	48
Certificate	62	44	48
Total Degrees	1,238	1,264	1,261



Source: USG Degrees Conferred

# Degrees Conferred by College and Major

# College of Arts & Sciences

	FY 2013	FY 2014	FY 2015
Masters			
Liberal Studies (MA)	17	5	12
Teaching English (MAT)	6	8	3
Masters of Arts in Teaching			1
Psychology (MS)	3	10	14
Total Masters Degrees	26	23	30
Bachelors			
Middle Level Education (BA)	26	25	17
Integrative Studies (BS)	121	125	117
Music (BA; BM)	9	7	7
Biology (BS)	38	30	29
Communication & Media Studies (BA)	20	26	28
Psychology (BS)	133	116	108
History (BA)	16	18	13
Criminal Justice (BS)	44	34	43
Political Science (BS)	14	17	13
English (BA)	25	27	22
Theatre (BA)	8	6	7
Sociology (BS)	9	19	16
Administrative Mgmt (BAS)	42	35	52
Technology Mgmt (BAS)	25	20	26
Legal Studies (BS; BSPS)	13	18	19
Chemistry (BS)	5	4	7
Philosophy (BA)	4	1	5
Total Bachelors Degrees	552	528	529
Associates			
Associate of Arts; Core Curriculum (AACC; ASCC)	16	23	22
Paralegal Studies (AASPS)	18	13	13
Total Associates Degrees	34	36	35
Certificate			
Paralegal Studies	56	42	44
Total Certificates	56	42	44
Total Degrees	668	629	638

# College of Business

	FY 2013	FY 2014	FY 2015
Masters			
General Business (MBA)	60	60	63
Total Master's Degrees	60	60	63
Bachelors			
General Business (BBA)	11	23	21
Management (BBA)	53	40	44
Accounting (BBA)	31	26	33
Business Marketing and Marketing Management (BBA)	23	31	21
Logistics and Supply Chain Management (BBA)	23	35	28
Total Bachelor's Degrees	141	155	147
Total Degrees	201	215	210

# College of Health

	FY 2013	FY 2014	FY 2015
Masters			
Nursing (MSN)	7	5	10
Health Administration (MHA)	16	32	29
Total Master's Degrees	23	37	39
Bachelors			
Nursing (BSN; BSNC)	129	151	133
Dental Hygiene (BSDH)	29	23	34
Health Care Management (BS)	115	131	108
Health Fitness Management (BS)	15	20	24
Total Bachelor's Degrees	288	325	299
Total Degrees	311	362	338

# College of Information and Mathematical Sciences

	FY 2013	FY 2014	FY 2015
Masters			
Archival Studies (MAS)	0	6	4
Teaching Mathematics (MAT)	4	5	1
Total Master's Degrees	4	11	5
Bachelors			
Information Technology (BIT; BSIT)	25	26	41
Computer Science (BS)	6	6	8
Mathematics (MS)	8	4	4
Total Bachelor's Degrees	39	36	53
Associates			
Information Technology (AASIT)	3	5	11
Computer Networking Technology (AAS)	6	4	2
Total Associates Degrees	9	9	13
Certificate			
Computer Network Technician	6	2	4
Total Certificates	6	2	4
Total Degrees	54	58	75

## **Survey of Graduating Students**

In the spring of 2008, Clayton State began an annual survey of its Bachelors, Associates, and Certificate recipients. The survey was changed in Spring 2015 to include Masters recipients and new questions were added and several of the previous questions were changed or omitted. The students were required to complete the survey in order to participate in the graduation ceremony. The data collected from this survey provides useful information about these students during their time at the University and their plans for the future. The following table is a summary of these findings:

	Spring 2012	Spring 2013	Spring 2014	Spring 2015	Spring 2016
# of Respondents	415	157	150	483	508
Age					
Under 21	1.2%	0.6%	1.3%	0.2%	0.4%
21-25	43.9%	38.9%	48.0%	40.4%	44.5%
26-35	33.3%	30.6%	20.0%	34.8%	32.3%
36-55	20.7%	25.5%	28.7%	22.2%	21.7%
Over 55	1.0%	3.8%	1.3%	2.5%	1.2%
Marital Status					
Married	24.1%	28.0%	33.3%	31.1%	23.8%
Single	73.3%	70.7%	66.0%	68.5%	75.0%
Unknown	2.7%	1.3%	0.7%	0.4%	1.2%
Gender					
Male	22.7%	26.8%	24.0%	27.1%	26.6%
Female	75.9%	72.6%	75.3%	72.9%	73.4%
Race/Ethnicity					
Am. Indian or Alaskan Native				0.2%	0.2%
Asian	5.5%	5.1%	3.3%	6.2%	6.3%
Black	61.7%	60.5%	55.3%	63.8%	64.2%
Hispanic or Latino	5.5%	3.8%	2.7%	2.5%	2.8%
Two or More Races				1.7%	3.0%
Native Hawaiian or Other Pacific Islander				0.4%	0.0%
White	20.2%	22.3%	28.0%	20.3%	20.7%
Unknown				5.0%	3.0%
Degree Type					
Master's				10.1%	12.8%
Bachelor's	98.3%	90.4%	88.7%	88.4%	85.6%
Associate	1.7%	1.9%	2.7%	1.4%	1.2%
Certificate					0.4%
Attended school					
as a first generation college student	23.9%	25.5%	25.3%	23.6%	23.8%
only at Clayton State	24.3%	22.9%	26.0%	25.7%	28.2%
as a full-time student	85.3%	79.6%	82.0%	56.1%	54.3%
during the					
daytime	45.3%	42.7%	44.0%	69.4%	69.7%
evening *For Spring 2015 and Spring 2016 data students work	24.1%	26.1%	23.3%	30.6%	30.3%

<sup>\*</sup>For Spring 2015 and Spring 2016 data, students were considered attending in daytime if 50% or more of their classes were in the daytime.

	Spring 2012	Spring 2013	Spring 2014	Spring 2015	Spring 2016
Financial Aid					
Received financial aid while attending Clayton State	94.0%	93.6%	93.3%	94.4%	94.9%
After completing their degree,					
Employed full-time (on average 30 hours or more per week)				40.2%	41.3%
Employed part-time (on average less than 30 hours per week)				12.4%	8.3%
Enrolled in a graduate or professional school program or planning to continue education					16.3%
Seeking employment	32.5%	33.8%	25.3%	32.7%	30.5%
Other (U.S. Military, volunteer or service program, etc)					3.5%
Employed after graduation					
A college degree is required and the position is related to my field of study				44.3%	41.7%
Ultimate Goal if planning to continue education					
Additional courses or specialized training	4.8%	8.3%	6.7%	9.3%	7.1%
Another bachelor's degree or certificate	3.6%	1.3%	4.0%	2.7%	2.8%
Associate or Bachelor's Degree					0.6%
Master's Degree	60.5%	55.4%	48.7%	57.1%	55.1%
Doctoral Degree	21.4%	21.7%	18.7%	16.4%	18.1%
#1 reason for choosing Clayton State					
Nearby Location	51.6%	36.9%	34.7%	31.7%	28.3%
Low cost of attending	14.2%	12.1%	12.7%	17.4%	17.7%
Good academic reputation	7.5%	7.6%	8.7%	10.4%	9.6%
Good faculty	1.7%	1.3%	0.7%	4.6%	3.3%
Liked the social atmosphere		0.6%		1.2%	2.0%
Unable to attend first choice school	3.4%	1.9%	0.7%	5.4%	6.5%
Offered the program I wanted	10.8%	21.0%	20.0%	20.1%	15.7%
Liked the size of the college	2.4%	5.7%	2.7%	3.1%	2.6%
Advice of parents or relatives/friends	2.2%	2.5%	2.7%	3.1%	5.1%
Advice of high school staff Wanted to be with friends	0.20/	0.0%		1.2%	2.4%
	0.2% 1.0%	0.0%	4.00/	1.0% 4.1%	2.6%
Able to maintain employment Offered financial support	1.0%	0.6% 1.9%	4.0% 3.3%	2.1%	4.3% 2.4%
Satisfaction (the percent of students who evaluate response to the areas listed below	d Clayton	State as	Excellent	or Good	in
Intellectual Growth	90.8%	78.3%	84.7%	87.4%	86.6%
Personal growth	86.5%	73.9%	81.3%	85.1%	88.4%
Acquiring knowledge and skills applicable to a specific job or type of work	76.9%	68.8%	74.0%	84.9%	82.7%
Acquiring the background for further education in some professional, scientific, or scholarly field	83.1%	71.3%	75.3%	84.1%	82.3%

	Spring 2012	Spring 2013	Spring 2014	Spring 2015	Spring 2016
Gaining a broad general education about different fields of knowledge	79.0%	74.5%	75.3%	84.7%	82.7%
Gaining a range of information that may be relevant to a career	87.7%	73.9%	80.0%	86.5%	84.8%
Developing an understanding and enjoyment of art, music and drama	48.7%	47.8%	51.3%	56.7%	58.3%
Broadening acquaintance with and enjoyment of literature	54.0%	54.8%	63.3%	65.2%	64.8%
Writing clearly and effectively	79.0%	74.5%	80.0%	79.3%	78.7%
Learning to use computers	63.1%	60.5%	66.7%	69.2%	70.1%
Becoming aware of different philosophies, cultures and ways of life	71.3%	68.8%	73.3%	79.7%	77.2%
Instruction in chose major	87.0%	77.7%	80.0%	86.3%	84.8%
Faculty-student interaction	82.9%	76.4%	80.0%	84.3%	84.3%
Overall instruction	86.0%	78.3%	80.0%	86.7%	84.4%
Academic advising	75.9%	68.8%	68.7%	76.4%	75.0%
Career guidance and counseling	64.8%	60.5%	63.3%	66.3%	66.1%
Student services	69.9%	64.3%	68.0%		
Food service on campus	46.5%	45.9%	48.7%	48.4%	50.0%
Financial aid services	71.6%	66.9%	71.3%	73.1%	72.4%
Academic support services (e/g. math, reading, and writing labs, tutorial support and remedial courses)	67.5%	68.8%	62.0%	69.6%	70.9%
Registration process	81.9%	77.1%	77.3%	84.1%	80.7%
Campus sponsored recreation activities	58.3%	64.3%	59.3%	68.3%	66.3%
Library services	70.4%	75.2%	70.7%	75.6%	78.3%
Bookstore service				76.6%	72.6%
Present attitude toward Associate/Bachelor's Degree major	89.9%	77.1%	82.0%	87.8%	84.4%